

12' (3.66m) 2023 Highfield SP 360 RIB Oshawa Ontario Canada

OVERVIEW

Manufacturer: Engines: Engine Model: Engine HP: Beam: Max Draft: Water: Highfield 1 Yamaha 40 40 6' 0" 2' 3"

Hull Material: Cruise Speed: Max Speed: Cabins/Heads: Fuel Type: Fuel:

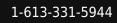
Hypalon

/ Gas/Petrol 8 G (30.28 L)



Call for Price





Data Sheet

Category: Rigid Inflatable Boats Condition: Used Model Year: 2023 Beam: 6' (1.83m) Max Draft: 2' 3'' (0.69m) LOA: 11' 11'' (3.63m) Fuel Type: Gas/Petrol Hull Material: Hypalon Hull Shape: RIB Fuel Tank: 8 gal (30.28 liters) In Stock: Yes

Engines/Generators

Engine 1

Yamaha 40 Outboard 4 Stroke 40HP 29.83KW Fuel: Gas/Petrol Hours: 2 Year: 2023

Summary/Description

The Highfield Sport 360 is a perfect combination of luxury features and a dry riding heavy-duty aluminum hull mean the Sport 360 is the best of both worlds in a small tender RIB.

The twenty-degree hull with welded lift strakes takes you through the roughest conditions and can be brought up on rocky beaches with peace of mind, while the luxury diamond stitch cushions make for a comfortable day on the water. The deep rear seat and ergonomic console offer more leg room any other RIB its size and the console includes a tinted windscreen, grab rail and the optional carbon dash. The dash has room for a 5 chart plotter to help with navigation. The bow step is designed to be extra wide for easy boarding, using split double bow nav lights and folding cleats so no tripping hazards. There are three dry storage compartments including an extra deep rear seat area, and all include hydraulic pistons to hold up lids for easy stowing. Rated for 6 persons and 40hp, and incorporating a built in 8 gallon fuel system, the Sport 360 has everything you need in a deluxe tender RIB.

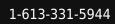
STANDARD FEATURES

High tensile chromated & powder coated aluminum hull NEW High-Performance 20 deadrise hull with welded lift stakes ORCA Hypalon or Valmex PVC tube Welded seams (PVC) Flush mount non-return air valves Self-draining cockpit Double diamond stitch cushions with carbon fabric upholstery Extra wide bow boarding step, with split port/starboard lights Recessed stainless steel folding cleats Low profile deluxe console with side seat tinted windshield and grab rail Optional Carbon finished dashboard, dash fits a 5 flush mount chartplotter Integrated 8 gal/30L EPA Fuel System Three (3) storage compartments with hydraulic assist lids EVA brushed foam teak finished deck Stainless Steel folding davit lifting points (3) Welded direct to hull towing bridle points (2) LED deck lights Six (6) LED lit panel switches Electrical pack including bilge pump & lights for boat & console Heavy duty splash guard rub strake Full length durable keel guard Highfield dry bag Foot pump, paddles, repair kit

Disclaimer

The Company offers the details of this vessel in good faith but cannot guarantee or warrant the accuracy of this information nor warrant the condition of the vessel. A buyer should instruct his agents, or his surveyors, to investigate such details as the buyer desires validated. This vessel is offered subject to prior sale, price change, or withdrawal without notice.



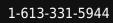





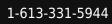






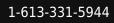






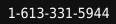


Grant and Patricia Bowlby grantandpat@harrisellis.com











Grant and Patricia Bowlby grantandpat@harrisellis.com



Grant and Patricia Bowlby grantandpat@harrisellis.com

1-613-331-5944