



45' (13.72m) 2024 Greenline 45 Coupe Fort Lauderdale Florida United States

OVERVIEW

Manufacturer: Engines: Engine Model: Engine HP: Beam: Max Draft: Water: Greenline 2 Volvo Penta D3 - 220 220 15' 9" 3' 3" 174 G (658.66 L)

Hull Material: Cruise Speed: Max Speed: Cabins/Heads: Fuel Type: Fuel:

Fiberglass

3 / 3 Diesel 396 G (1499.02 L)



Call for Price





Data Sheet

Category: Motor Yachts Condition: New Model Year: 2024 Beam: 15'9'' (4.80m) Max Draft: 3' 3'' (0.99m) LOA: 49' 2'' (14.99m) Cabins: 3 Heads: 3 Fuel Type: Diesel Hull Material: Fiberglass Dry Weight: 30424 lbs Fuel Tank: 396 gal (1499.02 liters) Fresh Water: 174 gal (658.66 liters) Holding Tank: 21 gal (79.49 liters)

Engines/Generators

Engine 1

Volvo Penta D3 - 220 220HP 164.05KW Fuel: Diesel Engine 2

Volvo Penta D3 - 220 220HP 164.05KW Fuel: Diesel



Summary/Description

On the outside the Greenline 45 Coupe has an extremely sporty character. The main deck of the 45 Coupe was designed with your utmost comfort and convenience in mind. The hydraulic bathing platform has cockpit access on both sides of the comfortable seating area.

On the outside the Greenline 45 Coupe has an extremely sporty character. The main deck of the 45 Coupe was designed with your utmost comfort and convenience in mind. The hydraulic bathing platform has cockpit access on both sides of the comfortable seating area. Accessible from the bathing platform there is a large toy storage with a unique aft wet bar featuring a barbecue, sink and a worktop, LED lit for evening dinner preparations and cup holders to keep the cook hydrated at all times.

Galley connecting the cockpit and salon is a Greenline Yachts signature design feature and the 45 Coupe holds true to this. The salon is comprised of a U-shaped lounge area with a settee facing to starboard and the helmsman's position with a side door for easy single-handed maneuvering.

Impressively designed cut-outs in the cap-rails enhance visibility from the VIP cabin in the bow area. Further forward on the bow deck lies another sun lounge with an optional Bimini and anchor locker for access to the anchor roller and windlass.

By far the best feature of this yacht is the mid-ship cabin with an island king-size bed complemented by superior full beam portholes blessing the mid-ship cabin with magnificent view to both sides, creating a light atmosphere.

The extra-large guest cabin is situated in the bow offering an island queen-size bed and just as spectacular view thanks to the cut outs in the cap-rails on both sides of the hull. The level of comfort the guest cabin offers is incomparable to any other yacht in this size range.

Both cabins also offer a private bathroom with a separate shower and a prestigious, full-size walk-in wardrobe. This unforgettable addition to the yacht is setup with mirrors and lights to make any wife feel like a princess. If more sleeping capacity is what you're after, the guest wardrobe can be converted into a third cabin complete with a bunk bed with a generous wardrobe closet, three cabins is extremely rare for this size.

Disclaimer

The Company offers the details of this vessel in good faith but cannot guarantee or warrant the accuracy of this information nor warrant the condition of the vessel. A buyer should instruct his agents, or his surveyors, to investigate such details as the buyer desires validated. This vessel is offered subject to prior sale, price change, or withdrawal without notice.





Greenline 45 Coupe



+1 954.642.2080

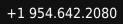





























YACHTSALESINTERNATIONAL.CON
















+1 954.642.2080





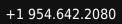

































+1 954.642.2080