

42' (12.80m) 2024 Boston Whaler 420 Outrage Ft. Lauderdale Florida United States

OVERVIEW

Manufacturer: Engines: Engine Model: Engine HP: Beam: Max Draft: Water: Boston Whaler 3 Mercury V12 600 13' 0" " 60 G (227.12 L)

Hull Material: Cruise Speed: Max Speed: Cabins/Heads: Fuel Type: Fuel:

Fiberglass Knots Knots 1 / 1 Gas/Petrol 700 G (2649.79 L)



\$1,499,950





Data Sheet

Category: Sport Fishing Subcategory: Saltwater Fishing Condition: Used Model Year: 2024 Beam: 13' (3.96m) Min Draft: 2' 7'' (0.79m) LOA: 42' 6'' (12.95m) Cabins: 1 Heads: 1

Engines/Generators

Engine 1

Mercury V12 Outboard 4 Stroke 600HP 447.42KW Fuel: Gas/Petrol Hours: 88 Location: Port Knots Knots Fuel Type: Gas/Petrol Deadrise: 22° Hull Material: Fiberglass Hull Shape: Deep Vee Air Conditioning: Yes Bridge Clearance: 12' 5 Max Passengers: 20 lbs Dry Weight: 22000 lbs Bow Thruster: Yes Fuel Tank: 700 gal (2649.79 liters) Fresh Water: 60 gal (227.12 liters) Holding Tank: 20 gal (75.71 liters) Imported: No Builder: Boston Whaler

Engine 2

Mercury V12 Outboard 4 Stroke 600HP 447.42KW Fuel: Gas/Petrol Hours: 88 Location: Middle

Engine 3

Mercury V12 Outboard 4 Stroke 600HP 447.42KW Fuel: Gas/Petrol Hours: 88 Location: Starboard



Summary/Description

2023 Boston Whaler 420 Outrage

2024 Boston Whaler 420 Outrage

An unmatched opportunity and priced to sell now, this limited 50th Anniversary Edition is nearly new with only 88 hours on the triple Mercury v12 600 horsepower engines. This 420 Outrage is loaded with all the bells and whistles. Options include but are not limited to owner installed Starling Satellite package, a factory built in Seakeeper, air conditioned cabin and cockpit, factory custom matching sand metallic paint on the vessel's hull and the triple v12 600hp Mercurys, with joystick engine control, full black canvas cockpit enclosure with wings, upper helm station flybridge with black frame and platinum paint on the underside, sea gray upholstery package, teak exterior package, helm powered sunshade, bow sunshade, dusk interior package, teak bow table, underwater lights, chiller in both fishboxes, two factory live wells with owner upgraded factory livewell pump and an additional owner added tournament 1600 gph live well pump with plumbing to operate an external 100+ gallon cylinder live well to ensure you can put any size of bait fish or any amount of bait fish onboard to meet all of your fishing expectations, two onboard refrigerators with freezers, a grill on the rear deck, two onboard sinks, 2 fold-down trolling seats, radial outriggers, JL premium audio package with owner added twin 8" bullet speakers on roof to ensure tower audio and so you can hear the music as loud as you desire when at the sandbar or snorkeling, owner added four hubbell plugs to operate electric fishing reels, diesel generator, enclosed head with shower, triple Simrad 16" navigation screens with thermal night vision, Simrad 48" radar, full canvas package.

Captain maintained with an open-checkbook. Full hull and engine warranties remain. Vessel is ceramic coated.

"Unmatched state-of-the-art features make the flagship 420 Outrage a boat like no other. From the expansive bow with innovative seating galore, to the beautifully designed convertible helm and cockpit areas, to the gracious, well-equipped cabin with enclosed head, the 420 is a champion at onboard entertaining and pleasure cruising, whether close to home or way offshore. With so many inviting spaces to settle in for the day, this is the yacht you'll want to enjoy with family and friends. Seize your opportunity - own the pinnacle of the Outrage family's 50-year history with the 420 Outrage."

Boat is kept at a Fort Lauderdale Marina and the owner has purchased a dry rack storage hurricane storm plan at a marina in Miami, FL for the 2024 hurricane season.

Manufacturer Provided Description

Unmatched state-of-the-art features make the flagship 420 Outrage a boat like no other, and our Anniversary Edition marks a key milestone in the evolution of the family's comfort and legendary capability. From the expansive bow with innovative seating galore, to the beautifully designed convertible helm and cockpit areas, to the gracious, well-equipped cabin with enclosed head, the 420 is a champion at onboard entertaining and pleasure cruising, whether close to home



or way offshore. With so many inviting spaces to settle in for the day, this is the yacht you'll want to enjoy with family and friends.

- Helm seating accommodates 6 people and converts easily to face forward or aft
- Cockpit sunshade deploys electronically and features black Sunbrella canvas
- Enclosed head includes electric VacuFlush toilet and an enclosed shower with rain shower head
- Spacious cabin with V-Berth offers 7 feet of headroom and available color schemes
- Convertible aft bench tucks away to expand the cockpit with even more fish-fighting room
- Quad Mercury Verado 400s and Triple Mercury 600 V12's with Joystick Piloting offer incredible power and precision
- Mercury's integrated SmartCraft VesselView display, power steering and digital throttle and shift combine for sophisticated, seamless command
- Dynamic Running Surface hull technology, featuring automatically adjusting trim tabs, lifts ride quality to new levels
- Anniversary Edition Package features include revolutionary 600hp V12 engine propulsion with painted engines; FROSTBOX refrigeration technology; teak accents package; upgraded exterior upholstery in Sea Gray plus upgraded Dusk interior upholstery and finishes; black hardtop frame package; increased fuel and diesel capacity

Standard Equipment

- All hardware 316-L stainless steel
- All rails welded 316-L stainless steel

Deck / Cockpit

- 10" Stainless steel cleats (stern cockpit with gunnel board hawse pipe (2), anchor locker (1))
- 10" Stainless steel pull-up cleats (bow (2), spring line (2), crosstie cleats at transom (2))
- 28" Interior freeboard
- Acrylic transom door with stainless steel latch
- Anchor roller davit stainless steel thru hull
- Boarding ladder at transom
- Bow tow eye heavy duty polished stainless steel
- Chrome Boston Whaler logo/model designator
- Drink holders stainless steel (4 in bow, 2 in hawse pipes, 6 at helm, 2 at console lounge, 2 at leaning post)
- Full coaming bolsters
- Lighting LED courtesy lighting in cockpit (blue)
- Livewell pressurized insulated (24 gallons) in aft port corner with clear lid, blue interior and red LED light
- Molded fiberglass boarding/dive door port side with removable stainless steel dive ladder with dedicated storage
- Rails cockpit toe rails stainless steel
- Rails hand rails; companion way, boarding ladders, prep station welded stainless steel
- Rails low profile interior bow rails welded stainless steel
- Rod holders gunnel mounted (bow (4), aft cockpit starboard (4), port (2)
- Rod holders transom mounted (5)
- Rod holders under gunnel (3)
- Self-bailing cockpit sole
- Ship's bell
- Under gunnel storage shelf with downrigger weight holders (2 per side)
- White rub rail and stainless steel insert
- Windlass with 400' rode and chain with hand-held remote control, stainless steel swivel and polished stainless steel anchor (44 lbs.)



Helm Console

- A/C vents (2)
- Center helm layout
- Compass
- Dash visor
- Drink holders (2)
- Electrical switch panel with stainless steel switches with illuminated text
- Electronics mounting surface with space for triple 15" displays
- Footrest port side passenger fold-down footrest
- Footrest molded into console with fold-down standing platform and maintenance free, anti-fatigue synthetic surface
- Lockable acrylic sliding entry door with translucent skylight inset at the top of door for natural light
- Lockable glove box with 12-V receptacles and USB charging port
- Mercury DTS dual binnacle controls with integrated engine trim controls
- Mercury SmartCraft Vessel View 7" color LCD Display (network connections to Raymarine with Navigation Package)
- Rails grab rail stainless steel
- Raymarine 19" Axiom Electronics / Dual Navigation Package includes: GPS/chart plotter/fishfinder, 1000 watt thru hull transducer B175 med, Raymarine 90 modular VHF system, Raymarine Sounder RV-1000, custom black acrylic dash surface integrated with switch panels and flush mounting of Axiom XL displays, Navionics Chart Card: North America/Canada
- Steering wheel cast stainless steel with knob and tilt helm
- Stereo FUSION® full function remote control (FUSION® integration into Raymarine with Navigation Package)
- Switches remote ignition key switches in cabin with push button start/stop at helm
- Theft deterrent system with remote connectivity includes: anti-theft security key, Boston Whaler Proprietary Vessel Monitoring System, cellular and Satellite 24 hour monitoring system providing world-wide coverage, monitor tanks, batteries, shore power, and high water sensor, remote control of cabin air-conditioning, lighting, circuits and freezer plates, telematics tracking system with GeoFence Immobilization, 1 year subscription included
- Windshield defogger with remote shutoff control

Open Windshield Hardtop System

- Custom powder coated frame integrated into the deck providing clean unobstructed walkways
- Electronics box with locking latch above helm
- Ladder access to hardtop integrated into hardtop frame, port side
- Lighting LED flood lights bow (1), cockpit (2)
- Lighting LED navigation lights
- Lighting LED overhead courtesy/chart light (red and white)
- Lighting LED overhead lighting (blue)
- Open tempered side glass with upper removable rigid acrylic canvas curtain
- Outrigger ready
- Rod holders integrated onto hardtop supports (6)
- Sunshade for cockpit telescoping polished stainless steel frame retracts and deploys electrically (black Sunbrella canvas)
- Windshield full tempered glass, full height with electric actuated center vent
- Windshield wipers (1) stainless steel pantograph with wash-system

Deluxe Leaning Post / Bait Prep Center

• 120-V Outlets (2)



- Bait prep area with cutting board
- Drink holders (2)
- Electric grill with hinged solid surface lid over grill providing counter surface when not in use
- Freshwater sink with hot and cold water
- Leaning post cushion on forward side of prep-station that also converts to a 3 person bench seat providing a second row of seating
- Lighting LED task lighting
- Livewell pressurized with viewing window, clear lid, blue interior and red LED light
- Pump switch panel with 12-V outlet (insulated 40 gallons)
- Rail grab rail stainless steel
- Refrigerator stainless steel drawer 12-V/120-V (2.3 cubic ft) (starboard side)
- Solid surface countertop
- Storage lid with tool holders, storage nets and leader holders
- Tackle storage drawers (3) (port side)

Seating Exterior

- Flip-up backrest at forward end of lounge providing wraparound seating
- Fold-away stern bench seat
- Forward console lounge with fold-down armrests, drink holders (4), backrests and removable cushion
- Forward port and starboard seats with folding backrests and drink holders (4) with stereo remote and 12-V
 receptacle on port side
- Helm and companion bolster style seats (3) with fold-down armrests (center seat is electrically actuated) (port and starboard seats rotate to face aft)
- Leaning post cushion on forward side of the prep station that also converts to 3 person bench seat providing a second row of seating behind the helm

Storage Exterior

- Bilge storage aft
- Bow anchor locker with drains
- Coaming storage pockets with acrylic doors in port and starboard fore deck area (4)
- Coaming storage pockets with net retainers in port and starboard helm deck area (4)
- Forward lounge storage miscellaneous gear, fender storage or optional dive tank storage
- Insulated built-in storage/cooler compartment at forward end of the console lounge
- Insulated in-floor fishboxes with drains, helm deck (2)
- Insulated in-floor storage/fishbox with drains, fore deck (2)
- Insulated in-floor storage/fishboxes with pump-out, cockpit (2)
- Lifejacket or weather curtain storage in overhead hardtop storage compartment
- Lighting LED lighting in storage compartments
- Lockable electronics box in hardtop
- Lockable glove box
- Prep station side pockets (2)
- Prep station storage drawers
- Storage under bow seating

Storage Interior

- Companionway hanging locker
- Galley cabinet aft of microwave
- Galley hinged lid integrated into countertop providing access to storage compartment



- Galley pull-out waste receptacle and dish storage
- Head cabinetry
- Storage under interior seating

Cabin Interior

- 120-V receptacle port side
- 12-V USB charging ports port and starboard sides
- 28" flat screen HDTV
- Air conditioner (12,000 BTU)
- Carbon monoxide detector
- Central vacuum system with hose and attachments with dedicated storage
- Console side windows with (2) opening port lights with shades
- Convertible double berth with filler cushion; comes with fitted sheet, comforter and two regular size pillowcases
- Convertible pull-out settee
- Digital vessel control; iPad with inductive charging case, CZone App (monitor vessel systems and control DC circuits)
- Easy to clean interior materials
- Elite interior color and material package (standard)
- Hanging locker
- Hardwood cabin sole
- Hull side windows with shades
- Lighting LED diffused courtesy lights (blue)
- Lighting LED dffused overhead lights (white)
- Lighting LED reading lights (2)
- Rod storage (4)
- Skylight with integrated shade system
- Stereo includes: FUSION® integration into Raymarine with Navigation Package, FUSION® stereo DVD/CD/AMFM/VHF, USB AUX input, iPod/iPhone/Android compatible via integrated Bluetooth, Sirius XM option ready, stereo remote controls - helm and bow, MP3/Aux input, JL Audio waterproof speakers - exterior, 7.7" aft cockpit (2), helm deck (4), bow (2), 10" subwoofer, helm deck (2), JL Audio amplifiers (2), JL Audio speakers interior, 6.5" cabin (4)
- Table wood table that lowers to support filler cushion for forward double berth
- Throw pillows (3)

Galley

- 120-V Receptacle
- 12-V Receptacle
- Dedicated dish storage in pull-out drawer below sink and in a cabinet above the sink
- Microwave
- Pull-out waste receptacle
- Rail hand rail stainless steel
- Refrigerator/freezer stainless steel 12-V/120-V (1.7 cubic ft)
- Sink filler solid surface matching countertop with integral cutting board
- Sink with faucet and solid surface countertop

Enclosed Head Compartment

- Accent wall
- Electric Vacu-Flush® toilet, holding tank with vent filter, overboard discharge, dockside pump-out and tank level



indicator

- Enclosed shower rain shower head with hot and cold faucet and shower curtain providing protection of vanity area
- Flooring solid surface tile
- Lighting LED overhead light
- Mirror
- Opening port light
- Rail hand rail stainless steel
- Shower sump
- Solid surface pull-out countertop forward of vanity
- Toilet paper holder
- Vanity storage
- Vanity with sink, polished chrome faucet and backlit mirror

Mechanical

- 350 L6 DTS Black Quad Mercury Verado FourStroke engines with hydraulic power steering and Shadow Mode Technology (91 octane fuel recommended)
- ACR spotlight (premium)
- Advanced battery management system; in cabin electric switches and charging relays with remote paralleling
- Air conditioner (cabin) (12,000 BTU) reverse cycle
- Air conditioner (helm deck) (18,000 BTU) reverse cycle
- Battery trays (7)
- Bilge pump high water bilge pump with alarm (2,000 GPH)
- Bilge pumps automatic (1,100 GPH forward, 2,000 GPH aft)
- Bonding system for underwater through hull fittings
- Bow thruster (6 kW) with dedicated battery bank and charging system (not available with Joystick Piloting)
- Dockside cable TV inlet
- Dual 30-amp shore power inlets with battery chargers, isolation transformers and 50' shore power cords
- Dual sounder transducer mount area
- Electric dual trumpet horn
- Electric trim tabs with indicator (auto glide, dynamic running surface, dual ram)
- Engine fuel/water separators (4)
- Freshwater anchor washdown with integrated coiled hose system
- Freshwater hot and cold water system with dockside hookup and tank level indicator integrated into VesselView
- Freshwater pull-out hot and cold transom shower
- Freshwater system with 60-gallon tank
- Freshwater washdown hot and cold retractable hose reel at mid-ship
- Fuel tanks dual 300-gallon aluminum fuel tanks
- Generator low CO gas (7.5 kW) 120-V 60 Hz with fire suppression system, automatic with manual override
- Lighting LED cockpit and machinery space lighting
- Manifold plumbing system with individual valve per circuit
- Raw-water washdown with retractable hose reel at mid-ship
- Stainless steel propellers
- Thru hulls cast bronze thru hulls (below waterline)
- Thru hulls cast stainless steel thru hulls (above waterline)
- Water heater

Theft Deterrent System with Remote Connectivity

• Anti-theft security key fob with Engine Immobilization



- Boston Whaler Proprietary Vessel Monitoring System
- Cellular and Satellite 24 hour monitoring system providing world-wide coverage
- Monitor engines, tanks, batteries, shore power and high-water sensor with alert notification
- Remote control of cabin air-conditioning, lighting circuits and freezer plates if equipped
- Telematics tracking system with GeoFence Alert Notification
- Free 3 year monitoring/control subscription included

Mechanical Disclaimer

Engine and generator hours are as of the date of the original listing and are a representation of what the listing broker is told by the owner and/or actual reading of the engine hour meters. The broker cannot guarantee the true hours. It is the responsibility of the purchaser and/or his agent to verify engine hours, warranties implied or otherwise and major overhauls as well as all other representations noted on the listing brochure.

Disclaimer

The company offers the details of this vessel in good faith but cannot guarantee or warrant the accuracy of this information nor warrant the condition of the vessel. A buyer should instruct his agents, or his surveyors, to investigate such details as the buyer desires validated. This vessel is offered subject to prior sale, price change or withdrawal without notice.











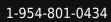


UNITED YACHT




































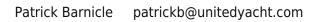












UNITED YACHT













