



112' (34.14m) 2001 Westport Custom Fort Lauderdale Florida United States

OVERVIEW

Manufacturer:	I
Engines:	4
Engine Model:	
Engine HP:	
Beam:	
Max Draft:	!
Water:	

Westport 4 MTU 16V2000 DDEC 1800 23' 0" 5' 6" 1000 G (3785 L)

Hull Material: Cruise Speed: Max Speed: Cabins/Heads: Fuel Type: Fuel:

Composite 20 Knots 24 Knots 4 / Diesel 5500 G (20819 L)



<u>\$</u>4,895,000





Data Sheet

Category: Motor Yachts Condition: Used Model Year: 2001 Refit Year: 2020 Beam: 23' (7.01m) Max Draft: 5' 6'' (1.68m) (0.00m) LOA: 112' (34.14m) LWL: 105' (32.30m) Cabins: 4 Sleeps: 8 Single Berths: 2 Twin Berths: 1 Double Berths: 3 Queen Berths: 1 King Berths: 1 Full Beam Master: Yes

Crew Cabins: 3 Crew Sleeps: 5 Maximum Speed: 24 Knots Cruise Speed: 20 Knots Range NM: 2000 Fuel Type: Diesel Hull Material: Composite Hull Shape: Semi Displacement Air Conditioning: Yes Gross Tonnage: 198 tonnes Stabilizers: Zero Speed Fuel Tank: 5500 gal (20819 liters) Fresh Water: 1000 gal (3785 liters) Holding Tank: 600 gal (2271 liters) Classification: ABS MCA Certified: No Builder: Westport Interior Designer: Westport Stock #: b3139eee-2c7aed11-81ad-000d3a32e6e8

Engines/Generators

Engine 1
MTU
16V2000 DDEC
Inboard
1800HP
1342KW
Fuel: Diesel
Hours: 354
Year: 2000

Engine 2 MTU 16V2000 DDEC Inboard 1800HP 1342KW Fuel: Diesel Hours: 356

Year: 2000

Engine 3 Northern Lights 50KW Hours: 1644 Engine 4 Northern Lights 65KW Hours: 5790



Summary/Description

WALKTHROUGH

Boarding Superstar can be from midship and or swim platform.

Boarding from the swim plat form you find teak decks and teak stairs both port and starboard going up to the aft deck. Her transom features a centerline water tight door giving access to the crew quarters and engine room.

Once on the aft deck you will find a slightly curved u-shaped seating area with a large teak table. A bar to port with sink, undercounter refrigerator and ice maker.

To starboard, stairs to the upper boat deck. A custom teak compass rose is inlayed in the teak deck. Double stainless sliding doors open to the salon.

Inside the salon you have a bar to port with four bar chairs. To starboard, two sofas with a coffee table. A pop up television in a custom cabinet forward of the bar. TV once in the up position will swivel. Storage cabinets both port and starboard. Forward part of the salon features a formal dining area for eight guests.

Mid ship on the main deck has stone floors for her mid ship entry both port and starboard. Starboard companion way takes you forward past the day head to access to the pilot house and then forward to the galley and VIP stateroom.

All new stone countertops have been installed in the salon and galley. The galley is a country kitchen design featuring a large u-shaped settee forward to port. Her working galley has all stainless appliances and plenty of storage.

Forward to starboard a staircase takes you down to the VIP stateroom with a centerline queen berth. Large closet and drawers with a en-suite head and shower.

Back on the main deck the port companionway going forward from the salon takes you down to the master stateroom and the additional two guest staterooms.

The master stateroom is full beam with a centerline king berth. Walk in cedar closet aft to starboard. Settee to starboard. Drawers both port and starboard. Forward is his and her heads connected by a huge walk-in shower.

From the lower foyer looking aft you find the two guest staterooms both with in-suite heads and showers. Port stateroom is a queen. Starboard features twin that can slide together to make a queen.

Back at the starboard midshipman foyer you go up to the pilot house. The early designed Westport 112' feature access to the pilot house from both port and starboard. This feature was removed in later vessels. A large settee aft with a table is a great area to enjoy while underway. A complete helm area with great visibility and a well layout electronics package.

From the pilot house you access the flybridge thru a glass sliding door. The flybridge features a main helm on center with wing controls port and starboard.

A bar to port with fixed bar stools. Sink, under-counter refrigerator and ice maker. To starboard there is seating and a table.

Going aft to port a hot tub with a sun pad cover. A 2000lb crane to port for lifting and launching toys. Two jet-skis are mounted on the aft part of the boat deck.

To starboard stair access back down to the aft deck.

On the aft deck to starboard access to the crew quarters and engine room. Down a curved staircase to a crew lounge, forward a watertight door take you into the engine room.

A captains cabin with en-suite head and shower to port. Two crew cabins starboard share a head. Storage area and access to the rudders under stairs going up through the watertight door to the swim platform.

Superstar features rebuilt MTU 16V2000 main engines with approx. 350 hours since her major overhaul. Her current owners have replaced the bow thruster, rebuilt and serviced the Naiad stabilizers, replaced the bow windlass, and the stovetop in the galley. All new stone in the salon and galley areas. Backlit stone and custom shelves add a sense of glamor as part of the formal dining area in the salon.

Superstar is just that! She is ready to go cruising with her new owner.

DESCRIPTION

SUPERSTAR is a spectacular motor yacht in pristine condition. Since purchase, this 112' Westport has been continuously upgraded by her current owners. The Raised Pilothouse Motor Yacht completed a total main engine rebuild in 2020 on the MTU 16V2000s. There has been no expense spared taking care of this fantastic vessel.

AFT DECK

This area is fantastic for entertaining with a large aft deck with u-shaped seating for up to 8 guests.

- Large custom teak dining table
- Custom U-shaped seating with cushions and pillows
- Custom Bar/Buffet with stone countertops, ice maker and refrigerator
- Custom teak deck with compass rose inlay and teak stairs to Bridge

MAIN SALONG & DINING ROOM

- Custom bar with new stone top, refrigeration, ice maker, and 4 custom leather chairs
- Two 7' long sofas with coffee table
- Custom wall coverings and soft goods throughout\Built-in cabinetry for storage with new stone tops to port and starboard
- Serving bar
- Custom electric blinds
- Recessed LED overhead lighting
- Custom overhead lighting with circular soffit over dining table
- Custom rectangular dining table with 8 upholstered chairs
- Port and starboard foyer floors are marble

GALLEY EQUIPMENT

- New Induction Stovetop in 2022
- Oven: Viking professional
- Microwave: GE (2018)
- Hood: Stainless steel hood (2018)
- Refrigeration: Sub-Zero commercial grade refrigeration with 4x drawers (2016)
- Chest freezer (doghouse)
- 2x Sub-Zero under-counter refrigerators (doghouse)

- Under-counter refrigerator and wine cooler (main salon)
- Under-counter refrigerator (main aft deck)
- Isotherm under-counter refrigerator (flybridge)
- Ice Makers:
- 1x Scottsman (main salon bar, new in 2018)
- 1x Hishotaki (flybridge)
- 1x Manitowac (aft deck, new in 2018)
- Wine Refrigerator: Perlick under-counter (main salon, new in 2020)
- Dishwasher: Miele (2019)
- Insinkerator garbage disposal
- Microwave: GE (crew area)
- Refrigeration:
- Sub-zero under-counter (crew area)
- 2x Sub-zero under-counter (crew area)
- Washer & Dryer: 2x
- Countertops: New stone countertops in 2022
- Wood flooring in galley under dining area
- Large u-shaped settee for 8-10 guests with new stone counter tops
- New wall coverings
- LED lighting

VIP GUEST STATEROOM FORWARD

- Centerline queen berth with custom spread and shams
- LED Lighting
- Carpeting and wall coverings
- Custom window treatments
- 2x built-in night stands
- Cedar lined closet
- Ample drawer storage throughout
- Built-in dresser with drawers
- Private bath, stall shower, head and vanity with sink

MASTER STATEROOM

- Large centerline king berth and storage beneath with custom spread and shams
- Mirrored bulkhead with custom upholstered panels
- Semi-round mirrored overhead soffit with custom upholstery and LED lighting
- Built-in nightstands
- Built-in dressers with cedar-lined drawers
- Large custom soft
- Large cedar lined walk-in closer
- His & Hers head with walkthrough shower

VIP GUEST STATEROOM PORT

- Centerline queen berth with custom spread and shams
- Mirrored bulkhead with custom upholstered panels
- Built-in night stands
- Custom wall coverings and carpet
- LED lighting

- Cedar lined closet
- Private bath with shower stall & head

VIP STATEROOM STARBOARD

- Large queen offset berth with custom spread and shams that can be converted two 2x twin berths
- Bulkhead with mirrors and custom upholstered panels
- Built-in nightstands
- Cedar lined closet
- LED Lighting
- Custom wall covering and carpet
- Bath with sink, shower stall and head

COMPANIONWAY DAYHEAD

- Marble floors
- Granite vanity top
- Custom wall covering

INTERIOR UPDATES

- Added oak cabinets to galley forward wall
- Added galley cabinets underneath peninsula
- New dayhead wallpaper (2020)
- New main salon wallpaper (2020)
- New pilot house wall coverings (2019)
- New VIP wallpaper and headboard and new seating upholstery (2020)
- New guest cabins wall paper and headboard panels (2020)
- New lower guest foyer wall coverings with new artwork (2019)
- New master whisperwall coverings, new headboard and ceiling board panel coverings (2020)
- New master head wallpaper (2020)
- New LED warm white rope lights installed in the entire yacht. Main salon, galley, VIP, pilothouse, guest cabins, master (2020)
- New pilothouse IMTRA LED overhead lights stainless, warm white
- New stainless cantalupi LED stair lights pilothouse, VIP stairs, lower guest foyer stairs
- New chrome VIMAR outlet covers in master, salon, VIP, galley & pilothouse
- Motorized window and port hole blinds installed in main salon, galley, master, port and starboard guest cabins
- New dining table and dining table light
- VKool window tint all windows
- Crew bunk added to captains cabin

PILOTHOUSE

- Port and starboard stairwell entry
- New LED lighting
- Carpeting
- Centerline helm station with 24" stainless wheel
- Electronic engine controls DDEC/MTU
- Built in settee with large table
- VKool window tint
- Bow thruster
- Electronics



- 3x KEP monitors
- Nobletec chartplotter
- 2x Icom VHF M604 Radio
- Garmin HD2 radar
- Furuno 25kw radar
- Simrad AP48 Auto-pilot
- Ritchie compass
- B&G sounder
- Furuno GP-33 GP
- Garmin GPS Maps 8416
- Furuno AIS FA-170
- ACR RCD 600 A Spotlight
- Satelite TV

FLYBRIDGE

- EZ2CY Enclosure
- Centerline helm station with full instrumentation
- 24' stainless helm wheel
- Kahlenberg horns
- Port & starboard wing stations
- Bow thruster
- 2x STIDD Helm chairs
- LED Lighting
- Wes bar and sink with Corian countertop
- 5x barstools
- Refrigerator and Ice Maker
- Stainless steel grill
- Starboard built in bench seating with teak table top and fold-out leaves
- 2x high-back teak dining chairs with recline
- Large molded in hot-tub with sunpad cover
- 2x Yamaha Waverunners
- 2000lb nautical structures davit

ELECTRONICS & NAVIGATIONAL EQUIPMENT

- SatCom(s): KVH-HD Direct TV Dome
- Satellite TV Receiver: SeaTel3400
- SSB: Stephens SEA 235 SSB Radio
- VHF:
- Bridge: 2x ICOM VHF M604
- Flybridge: ICOM IC-M504 & M604 control mic.
- Ship's Printer: HP OfficeJet 250
- Radar: Furuno FAR1523 25kw Radar & Garmin HD2 Radar
- Autopilot: SIMRAD AP48 & AP44
- Compass: 2x Ritchie in the pilothouse & flybridge
- Satellite Compass: Furuno SC-702 (2020)
- Depth Sounder: B&G HS 2000, AIRMAR 235kHz (2020)
- GPS: FURUNO GP-33
- Chartplotter: Nobletec 2018 regular updates
- Chartplotter: Garmin GPSMaps8416 & GPSMaps8412

- Bridge: x3 glass bridge KEP monitor
- AIS: Furuno FA-170 Class A AIS
- Kahlenberg-M512 Ships horn signaler. Horns refinished by Kahlenberg
- ACR RCL600A Spotlight

DECK & HULL

- Anchor Windlass: 4500 Maxwell hydraulic winch
- Deck Capstans: 2x Maxwell DC capstans on swim platform
- Anchor: 1x 350lb Fjord anchor (new galvanizing in 2018)
- Anchor chain: 350 5/8" anchor chain
- Chain Stopper: 5/8" chrome chain stopper
- Davit: Nautical structures 2000lb SWL davit with power telescoping hydraulic boom and rotation
- Shower: Hot & cold water shower on aft deck
- Generac Gas portable crash and fire pump with fire hose. Serviced annually.
- Fixed Fire System: Halon fire system with auto/manual controls. Serviced annually.
- Fire Extinguishers: Hand held throughout. Serviced annually
- SIREN Marine text alarm system installed (2020)
- Composite Fiberglass composed of E-Glass Construction

EXTERIOR UPDATES

- Hardtop and Arch
- Hot tub: New heat pump, new display, new LED multi color light (2019)
- New Perko Owner on meal light (2019)
- New Perko navigation lights LED (2018)
- New second Viking Life Raft with new matching stainless cradle (2018)
- New ACR RCL600A Search Light (2020)
- New Furuno Sat Compass (2020)
- Stbd. Midship shorepower moved to Port aft Swimplatform (2020)
- New LED Imtra overhead lights aft deck and flybridge (2019)
- Flybridge slider door completely rebuilt (2020)
- Mesh pilothouse window cover
- Underwater Light LED Balasts on all 5 underwater lights
- New marquipt Step Across boarding step (2020)
- Exterior covers
- JL Audio sound system installed on Main deck, Flybridge, and Boat deck/Sundeck
- JL Audio Speakers on foredeck
- Custom Stainless Anchor Bow Plate

AUDIO/VISUAL EQUIPMENT

- Main Salon: Samsung 60" flatscreen TV with pop-up lift and swivels
- Galley: Samsung 32" Samsung LED flatscreen TV
- Master Stateroom: Samsung 32" LED flatscreen TV
- VIP Stateroom (Bow) Samsung 32" LED flatscreen TV
- Port Guest Stateroom: Samsung 32"LED flatscreen TV
- Starboard Guest Stateroom: Samsung 32" LED flatscreen TV
- Crew Area: Sharp 21" LCD flatscreen TV
- Miscellaneous: Wii player Main Salon
- Pepwave Cellular / Wave Wifi antenna 5ghz. (2019)

- Apple TV's installed on every TV
- Music is controlled by iPad and guest personal devices via Airplay, each zone is independent or you can have a party mode via whole boat airplay
- New A/V rack in doghouse (2018)
- Axis Digital camera system added. Cameras added to port and stbd. entrance, flybridge, aft deck, engine room, and swim platform. Can be accessed from Axis application anywhere in the world. (2018)
- Most recent 5gHz wireless/cellular peplink router/antenna. Wave Wifi 5gHz access speeds (2019).
- KVH HD7 Direct TV Dome
- Additional JL Audio Sound system added to Boat Deck.

ENGINE & MECHANICAL EQUIPMENT

- 2 x MTU 16V2000 DDEC @1800 hp each
- Engine Hours after 2021 Rebuild: Port: 354 hrs (03/02/2023) / Stbd: 356 hrs (03/02/2023)
- New Metcalf Exhaust Risers (2020)
- Gearbox: Port & Stbd. Transmissions rebuilt 2021
- Air-Conditioning: Marine Air 15-ton chilled water system, installed new in 2015 with 12 air handlers.
- New Pilothouse, Galley, and Crew Handlers in 2018
- Aquamiser FCI: 1800 gallons per day (new membranes, new HP pump 2019, new LP pump 2020)
- Naiad stabilizers with 9 square foot fins and 2-station control. Adaptive control system with speed sensor installed in 2018. The actuators were refurbished in 2020.
- Aquamatic: 1800 gallons per day (new membranes, new HP pump 2019, new LP pump 2020)
- Helm Controls: 4x Pilothouse, Flybridge, Port & Starboard wing stations
- Steering: Jastrom CCO commercial steering with dual engine-driven pumps
- Bow Thruster: 16" Wesmar 40hp hydraulic with 4-station controls
- The main engines fuel filtration system was replaced to a Racor system
- Water softener system: Spot Zero (2018 new power supply 2020)
- Edson AC Black water pump rebuilt in 2018. 24V DC black water pump 2019. Headhunter toilets in guest areas; Galley Maid toilets in crew area (new 2019)
- 220V air compressor (2018)
- Emergency Bilge Pump
- Stainless steel workbench with 4" vice
- 8 x bilge pumps
- New Delta T Intake/Exhaust ventilation with fire dampers installed by Gillen Diesel (2018)
- Fire Suppression system installed in crew mess electrical panel (2020)
- Stabilizers complete overhaul and new seals (12/2019)
- Adaptive Naiad Datum Controller system installed (2018) Needed for AT REST stabilizers
- The entire HVAC duct system was cleaned and sanitized by Bluestar (2019)
- New Raw Water and Chill Water pumps added (2018)
- New Engine room flat panel LED lighting added (2018)
- New Laundry room flat panel LED lighting added (2018)
- New cutlass bearings, rudder seals, and shaft seals (January 2020)
- New Engine Motor Mounts and Shaft/Engine Laser Alignment by Crawford Marine (1/2020)
- New Generator intake thru-hull ball valves (January 2020)
- New Upper and Lower water maker low-pressure pumps (2020)
- New engine room chiller plant insulation (2020)

ELECTRICAL SYSTEM

- 50kW Northern Lights; Rebuilt in 2/2013 (1,644 hrs as of 03/03/2023)
- 65kW Northern Lights; Rebuilt in 9/2013 (5,790 hrs as of 03/02/2023)

- Shore power volts: 240v AC Single Phase 60Hz
- Output volts: 120/240v AC Single Phase 60Hz
- Power Converter: (2) 100amp Charles Industries isolation transformers with one-step auto voltage adjustment
- Main engine starting: 2 banks x 2 batteries each 8-D AGM
- Single battery on each generator -KMF8FD
- House batteries: 1 bank x 4 batteries 8-D AGM
- Shorepower Cords added 100' and 110'
- 2x Addiitonal Shorepower was removed and re-routed to the port swim platform Quarter. Each swim platform quarter now houses a shore power cord. (2020)
- New Generator 8D batteries (2019)
- New Generator Starters (2020)
- New Generator Alternators (2019)

TENDERS & TOYS

• 2x 2020 Yamaha Waverunners

PERFORMANCE

RPMs Speed Load Gallons

1200 9.5 kts 30% 26

1800 16.4 kts 60% 86

2000 18.6 kts 73% 116

2150 20.6 kts 83% 144

2360 24 kts 100%

EXCLUSIONS

- 1. Vessel Name
- 2. All Artwork

Disclaimer

The company offers the details of this vessel in good faith but cannot guarantee or warrant the accuracy of this information nor warrant the condition of the vessel. A buyer should instruct his agents, or his surveyors, to investigate such details as the buyer desires validated. This vessel is offered subject to prior sale, price change or withdrawal without notice.

Mechanical Disclaimer

Engine and generator hours are as of the date of the original listing and are a representation of what the listing broker is told by the owner and/or actual reading of the engine hour meters. The broker cannot guarantee the true hours. It is the responsibility of the purchaser and/or his agent to verify engine hours, warranties implied or otherwise and major overhauls as well as all other representations noted on the listing brochure.







+1 954 401 9988






























+1 954 401 9988







