





33' (10.06m) 2022 Fairline F Line 33 Tampa Florida United States

OVERVIEW

Manufacturer:Fairline Engines: Engine Model: Engine HP: Beam: 11' 8" Max Draft: " Water: 42 G (158.99 L)



Call for Price

Hull Material: Fiberglass Cruise Speed: Max Speed: Cabins/Heads:1 / 1 Fuel Type: Gas/Petrol Fuel: 179 G (677.59 L)





Data Sheet

Category: Sports Cruiser Condition: New Model Year: 2022 Beam: 11'8'' LOA: 33' 7'' (10.24m) LWL: 11' 7'' Cabins: 1 Double Berths: 1 Heads: 1 Fuel Type: Gas/Petrol Hull Material: Fiberglass Fuel Tank: 179 gal (677.59 liters) Fresh Water: 42 gal (158.99 liters) Holding Tank: 21 gal (79.49 liters) HIN/IMO: FLN000022CCC Stock #: Yacht Division

Engines/Generators





Summary/Description

The sleek, stylish, and thrilling F//Line 33 is designed to deliver an exhilarating experience and to leave the competition in its wake. It features a luxurious, relaxing environment throughout, regardless of which layout you choose.

Coming Soon: Tampa Bay

The sleek, stylish, and thrilling F//Line 33 is designed to deliver an exhilarating experience and to leave the competition in its wake. It features a luxurious, relaxing environment throughout, regardless of which layout you choose.

With the option of a sleek and stylish hardtop, plus stunning finishing touches and the most up-to-date technology

Starting from the deck it features a self-stowing stainless-steel anchor, anchor lights, electric anchor winch, and controls, bilge pump switches with integral operating warning lights and audible alarms, 10mm chain stopper, fuel filler, horn, navigation lights, side deck access, and water filler.

The standard features at the helm include a 7" Garmin display screen, Garmin VHF 315i marine radio, electric trim tabs, analog gauges for engine tachometer, engine temperature and fuel tank levels, bucket seats, cupholders, electronic single-level throttle, and gear controls for port and starboard engines, full engine monitoring including a digital tachometer, oil pressure gauges, audible alarms, engine hour meters, helm position indicators, compass, high-speed magnetic compass and USB socket.

Other features include Fusion Apollo audio unit, waterproof speakers, boat hook, control for engine bay fire extinguisher system, exterior upholstery, and helm covers, molded non-slip deck surface, under-seat storage, automatic shower tray pump-out system, electric silent-flush freshwater toilet, extractor fan, full standing-height shower with adjustable shower head, skylight, and holding tank.

*Please note, that stock images are used. Some features depicted may not be included.

We're proud to showcase Fairline Yachts at our Tampa Bay showroom.

Deck

- Anchor (Stainless steel)
- Anchor light
- Anchor chain (8mm x 30m)
- Anchor chain locker
- Anchor winch remote controls

- Anchor winch (electric)
- · Bilge pump switches with integral operating warning lights & audible alarms
- Carbon fiber ensign staff
- Chain stopper
- Fenders (x6)
- High capacity emergency manual bilge pump system
- Horn
- Hot & cold-water handheld transom shower
- Mooring lines
- Moulded non-slip deck surface
- Navigation lights
- Recessed self-draining area on foredeck for sunbed cushions
- Rubbing strake
- Self-stowing stainless-steel anchor
- Stainless steel pop-up bow, spring & stern cleats
- Stainless steel stemhead roller
- Side deck access doors
- Toughened, single piece, curved glass windscreen
- Water filler
- Waste outlet

Helm

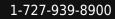
- Compass
- 7" display screen
- 7" Mercury Vesselview
- Three drinks holders
- · Electronic single-lever throttle & gear controls for port & starboard engines
- Garmin VHF
- Twin helm seats
- USB socket

Hullform & Construction

- Deep 'V' hull design by J&J Design
- Design, layout & detailing by Alberto
- Full length moulded spray deflectors
- Hull & deck colour White
- Polyurethane foam cores throughout deck for strength & thermal insulation
- Resin infused hull & internal liner
- Transverse & longitudinal strengthening stringers throughout hull

Mid Cabin

- Double bed
- LED ceiling lights



- Opening porthole
- 2 x half height hanging lockers
- 4 x trinket lockers

Saloon

- Access to head
- Companionway timber steps
- First aid kit
- Fixed height table
- Electrical distribution panel
- Fire extinguisher (manual)
- 'V' shape sofa
- LED ceiling lights
- Lockers (overhead)
- Sliding companionway door to cockpit
- Stowage lockers under seating

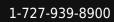
Head

- Automatic shower tray pump-out system
- Electric silent-flush freshwater toilet
- Extractor fan
- Full set of bathroom fittings
- Full standing-height shower with adjustable shower head
- Mirrored cabinet doors
- Skylight
- Vanity unit locker & basin with hot & cold pressurised water


























1-727-939-8900







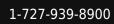
Nautical Ventures Tampa Bay sales@nauticalventures.com

1-727-939-8900













1-727-939-8900