



56' (17.07m) 2015 Hylas 56 Dania Beach Florida United States

# OVERVIEW

Manufacturer: Engines: Engine Model: Engine HP: Beam: Max Draft: Water: Hylas 1 Yanmar 4JH4-HTE 110 15' 10" 7' 4" 280 G (1059.91 L)

Hull Material: Cruise Speed: Max Speed: Cabins/Heads: Fuel Type: Fuel: Fiberglass

/ Diesel 280 G (1059.91 L)



\$1,125,000





**Data Sheet** 

Category: Cruisers Condition: Used Model Year: 2015 Beam: 15'10'' (4.83m) Max Draft: 7' 4'' (2.24m) LOA: 56' (17.07m) Fuel Type: Diesel Hull Material: Fiberglass Fuel Tank: 280 gal (1059.91 liters) Fresh Water: 280 gal (1059.91 liters) Holding Tank: 64 gal (242.27 liters)

# **Engines/Generators**

#### Engine 1

Yanmar 4JH4-HTE 110HP 82.03KW Fuel: Diesel Hours: 4351



## Summary/Description

STELLINA is hull #17 of the beautiful and capable Hylas 56 series.

She is available for the first time from her original owners. Knowledgeable and experienced sailors who made all the right choices specifying STELLINA'S interior and custom upgrades. She is the original Hylas 56 built as a two cabin Blue Water Cruiser with an emphasis on comfort, stability, and sail handling. She is equipped with a Leisure Furl main sail, standard draft and a spacious interior layout that provides every comfort necessary for off-shore cruising. Her recently painted Alexseal, Jetblack hull, tan canvas, Quantum composite sails make for a beautiful picture as she glides through the water. For the serious sailor STELLINA is not to be missed!

### **Overview**

#### General

- Recently painted Alexseal Jet Black Hull
- Raised bamboo with teak cabinsole, high gloss finish
- European Louvered cabinetry with squared corners
- Louvered Hanging Lockers
- Chrome Pushbutton Latches
- Overhead LED lighting throughout
- Custom rugs throughout the entire vessel
- New port light shades throughout the vessel (2023)
- Lockers with cedar lining
- Ultraleather "Swiss Café"
- Ocean Air overhead hatches with screens & blackout shades throughout entire vessel
- Standard handrails throughout interior
- LED Interior Foot Lights
- Lee Cloth Hooks for Starboard Settee and Owners Stateroom
- Counters in Galley and Heads -Persian Pearl Granite
- Electric fans in each head
- Leisure-furl mainsail
- B&G H5000 Hercules level Black Box electronics
- Custom two cabin interior layout

#### Nav Station

- Nav station with both computer shelf and outboard Nav station table.
- Swing Out Nav Chair
- Instrument panel hinged at bottom for fold down access to electronics
- Nav station desk with bi-fold top.
- Portside galley island has a cut away to allow charts to slide underneath
- GFI in galley
- 12v cigarette lighter outlet
- Three drawers with the top drawer as a filing cabinet
- Direct TV wired and Fleet One active (both need subscription)
- 110 AC outlet inside computer desk
- Additional 110AC outlet at Nav Station below instrument panel



- · Access to portside engine room from nav station area
- B&G H5000 multi-function graphic display
- Mastervolt controller, Easy View 5
- B&G 12" chart plotter
- B&G V50 VHF
- 2 Handheld wireless B&G VHF remotes
- Additional spare handheld VHF
- Remote autopilot handheld, remote can be used anywhere there is a wireless signal; typically at the helm station
- Starlink
- Northern lights control panel
- Solar panel monitor
- Victron controller
- Fire Buoy fire suppression control/monitor

#### Main Salon

The highly customized flat panel cabinetry in teak contrasts well with the light Bamboo and teak sole. The wrap around forward and side windows and white headliner also add to the overall bright and spacious salon interior.

- Highly customized flat panel cabinetry
- Beautiful Swiss cafe ultra leather throughout
- Portside Seating angled for comfort with 29" depth
- Saloon table with fixed stainless base in Birdseye maple.
- Saloon settee starboard with dual cabinets. One cabinet on each side of the settee. One holds the dining table leaf, and the other holds the companion way doors.
- Beautiful bamboo with teak sole
- Forward cabinet starboard side liquor locker.
- Storage access behind and below all cushions cut so access can be made to each area directly behind each cushion section
- Overhead padeyes, for starboard settee
- 32" TV mounted on electric lift installed behind starboard settee
- (2) extra 110AC outlet in aft cabinet portside.
- Adjustable teak fiddles
- Flashlight holder at base of companionway
- Ocean Air Hatches in Saloon

#### Galley

- Four-burner Miele AC induction stove
- GE Advantium Microwave; speed cook, convection oven
- Fisher Paykel dish drawer dishwasher
- Custom stainless sink & faucet
- Single opening port over galley sink
- Granite counter tops
- Frigoboat Refrigeration top loading with front door access
- Frigoboat freezer top loading with front door access
- Generous cabinet storage with drawers under for flush clean look
- Generous counter space for easy preparation and clean up
- Trash cabinet
- U-Line ice maker with filtered water in concealed cabinet
- Knife storage



- Water filtration system for cold water through custom faucet
- Custom coffee cabinet with Krups machine
- Two main ship opening port lights, (3rd) opening port light adjacent to nav station
- Pantry inboard at aft end of galley
- Fresh water foot pump

#### Master Stateroom

This suite is expansive and comfortably equipped. The Queen centerline berth has a custom memory foam mattress with cooling gel. Natural light and fresh air ventilation provided by numerous opening portlights and overhead hatch. Generous hanging lockers all cedar lined, numerous storage lockers and drawers are abundant in this owners retreat.

- Owners berth 64" wide and 80" in length with lifting access under mattress
- Custom memory foam with cooling gel mattress
- Cedar lined hanging lockers
- Settee portside
- Large port and starboard side hanging lockers, split locker doors
- Four drawers below owners berth
- Amsec Safe glassed in below starboard sole
- Outboard of owners berth starboard side are two hampers, one for clothes & one for linens.
- Ocean Air Overhead Hatch
- (4) Opening ports aft and port and starboard

#### Master Head

- Caframmo Fan two speed fan
- Counters Persian Pearl Granite
- Quiet Flush Electric Freshwater Head
- Electric mascerator with overboard discharge Y-Valve
- Mirror on inside of owners head door
- Two towel bars in head; one small & one large.
- Small towel bars at forward and aft end of owners head/sink area
- Splendide 2100 Washer/Dryer in shower locker with overboard ventilation
- Two opening port lights; one in the head & one in the shower
- Custom faucet
- Enlarged separate stall shower with teak trimmed Lexan door and teak seat
- 27 Gallon holding tank

#### Forward VIP Cabin

With Stellina's two cabin design the owner or VIP guest enjoy spacious accommodations with generous storage, writing desk, settee and abundant light & ventilation. Featuring ensuite head with shower/tub combo giving you a VIP cabin unrivaled by other vessels in this size range.

- Centerline custom mattress with memory foam & cooling gel with Lifting top. Split Cabinet doors below
- Two deep drawers below hanging lockers starboard side
- Two cedar lined hanging lockers on starboard side
- Multiple lockers on either side of the bed.
- Desk with swing out chair
- Two 110AC outlets at desk location
- Two Ocean Air overhead hatches & four opening port lights in the cabin



#### Forward Portside Head

- Fixed Shower/Bath Tub
- Flush mirrored cabinets
- Deluxe Flush Electric Fresh water head
- Electric mascerator with overboard discharge
- Two towel bars above tub area, one towel bar adjacent to the sink
- Spacious cabinets
- Large locker
- Persian pearl granite counter
- Custom faucet

#### Mechanical/Electrical

The recent upgrade to Lithium batteries provide self-sufficiency and freedom from running generator for most electrical needs. Dishwasher, watermaker, cooktop, washer-dryer, forward air-conditioning, and other electrical equipment can be powered through the house battery bank through the inverter(s).

- Yanmar 4JH4-HTE 110hp engine with Dual Alternators (4351 hours)
- Yanmar Kanzaki gear box KM4A2 (2.63 ratio)
- Side power bow thruster with 5 blade propeller at pedestal, larger than standard bow thruster
- PSS high speed dripless shaft seal
- 4 Blade bronze Maxprop
- 2 Alternators (1) 60 Amp, (1) 130 Amp
- Northern Lights 6KW Genset
- High quality Groco style thru hulls
- Oil change pump plumbed to the engine, genset and transmission
- House Battery Bank Kilavault (4x 300AH) Lithium batteries (2022)
- Engine and Genset start battery Lifeline GPL-4DL
- Bow thruster and windlass batteries (2) Lifeline GPL-8DL, located forward
- Mastervolt 110 12v 2000w 100A combi
- Mastervolt 220 12v 3000w 100A combi
- Masterview Easy View 5 Monitor Controller
- (3) Cruise Air Reverse Cycle AC/Heat with three compressor units and digital controls. (40,000 BTU total)
- Fire resistent engine room insulation
- Firebuoy Automatic Fire Extinguisher in engine room
- 3 hand held dry chemical fire extinguishers
- Dual racor fuel filters located on opening door to engine room
- Single Racor for generator
- Manual bilge pump
- Jabsco electric bilge pump
- Rule electric bilge pump with automatic float switch and high water alarm
- Arid bilge system
- Maxwell stainless steel 24 Volt vertical windlass with chain gypsy and rope drum
- Mamba steering system
- (2) shower sumps forward & aft. Forward shower box with gray water tank containing a 320 Gulper pump and automatic float.
- Freshwater anchor wash down on bow
- Transom & cockpit fresh water shower
- (1) Stainless steel Seward 120V 20 gal water heater
- Spectra 700 110V water maker (membranes replaced Jan. 2023)



- 120/240 Volt AC panel
- (1) 50 Amp 125/250 Volt retractable shore power cord
- Custom Tank Tenders for the 2 large fuel & 2 large water tanks integrated into NEMA backbone and displayed on B&G Chartplotters
- (4) 175 watt Sun Power semi-rigid solar panels
- (2) Victron Energy Blue power smart solar charge controllers
- Electric macerator with overboard discharge
- Generator control panel at nav station

#### Hull & Deck

STELLINA features a solid hand-laid Twaron carbon aramid fiber reinforced GRP construction with vinylester resins and isophthalic gelcoat. A two-layer epoxy barrier coat and tie coat are used to adhere bottom paint better as well as protect against osmosis. The hull includes two watertight bulkheads. A collision bulkhead forward at the bow and a watertight stern section forward of the lazarettes.

- Hull painted in Jet Black Alexseal (2017)
- Standard Draft Keel, 7' 4"
- Partial keg rudder for strength & protection
- Light Beige Non Skid
- Teak Caprail, Unvarnished
- Teak planking in cockpit new design has a flush sole with no channels
- Teak Rubrail with solid stainless striker plate
- Electric Antal Primary Winches (2-speed)
- Andersen cabin top winch (variable speed)
- Side Power Bowthruster SP 210TC with controls at pedestal.
- Large sail locker forward
- Primary Anchor- 88lb Rocna Stainless Steel, 300' High Test 3/8 chain (2020)
- Large divided anchor locker
- Pushpits extended to midship gates
- Custom stainless bowsprit
- Standard Royale Pedestal
- Whitlock Mechanical Mamba Steering System
- Folding stainless 40" diameter Lewmar wheel, leather wrapped
- Harken Stand Up Blocks for Assymetrical Spinnaker aft
- Side Boarding Ladder with mounting hardware both port and starboard side
- Hot and Cold Shower on stern
- Hot and Cold Shower in cockpit
- Additional set of cleats in aft corners port and starboard (8 total)
- Aft facing Opening Ports
- Cockpit Cushions
- Three cockpit Opening ports
- Fixed Stern Seats
- Two Pair of LED lights added to stern steps.
- Two Pair of LED lights in cockpit.
- Standard Low Profile Hatches
- LPG barbecue mounted on starboard handrail
- 10lb propane tank in starboard lazarette
- Maxprop four bladed feathering prop fitted to a 1 3/4" stainless shaft, supported by a bronze strut
- Lead keel with stainless steel keel bolts and backing plates



- Dodger & Bimini with Isinglass and screen enclosure
- Double course stainless steel 34" lifelines
- Custom sun awning
- Fully varnished cockpit table with folding sides & storage in center
- Running lights
- Mast mounted steaming light
- Anchor light
- Two boom lights to light the cockpit & aft deck. The lights are white or red and can be dimmed
- Ritchie compass at pedestal
- Copper grounding throughout hull
- Bottom painted with Trinidad SR; Prop Speed (2022)
- Stainless steel grab rails fore deck & coach roof
- In addition to the custom Sunbrella awning, Stellina has 3 sunshades for the cockpit, helm/table cover, a custom stern cover, hatch covers for all hatches, hand rail covers, stern seat covers, BBQ cover and outboard cowl cover. There are also mesh & Sunbrella covers for the coachroof windows.

#### Sails & Rigging

- Leisure furl boom customized by M-Yachts
- Quantum main & Genoa composite Carbon/Technora Fusion M MC 6500 (2020)
- Custom mast lights up & down for a truly custom look
- Furlex single line roller furler genoa
- Selden Continuous Line Furler staysail
- Dyneema Running Backstays
- Asymetrical Spinnaker with top down system
- Doyle UTS Screecher with bottom up system
- Selden carbon fiber spinnaker pole
- Vertical stow package for spinnaker pole
- 1 x 19 stainless steel shrouds and stays
- Stainless stay-lock fittings
- Stainless turnbuckles
- Line clutches on cabin top and at mast
- (2) Antal W66 electric primary winches
- (2) Antal W52 winches
- (1) Anderson 52 electric cabin top winch
- (2) Antal 48 2 speed manual winches at mast
- Braided synthetic running rigging (2020)
- Harken mainsheet & traveler athwartship aft of cockpit mainsheet winch

#### Electronics

- B&G Instruments Hercules Level Processor
- B&G H-5000 Multifunction control head at pedestal; this is a full multi-function screen for all sailing functions for ultimate control. Multifunction screen for various sailing applications
- (2) B&G H-5000 Multifunction control heads at the companionway
- B&G Multifunction 16" GPS chart plotter portside of companionway
- B&G Radome on mast
- B&G autopilot control head at helm
- AIS send & receive
- B&G V50 VHF radio with DSC
- (2) B&G wireless VHF's



• (1) Windex fitted at masthead

#### Additional Equipment

- 2015 AB Dinghy with aluminum bottom, 10' 6" and bow locker
- Yamaha 15hp 2-stroke outboard (2021)

#### Safety Equipment

- Lifesling 2 overboard rescue system mounted on portside stern rail
- Switlik MOM 8-A man overboard module
- Stainless steel swim ladder
- Winslow 6 person liferaft
- Global Fix Pro 406 MHz GPS EPIRB
- Type 1 life jackets
- Flares
- Signal horn
- Emergency tiller
- Fire extinguishers
- Firebuoy automatic fire extinguisher in engine room

#### Exclusions

• Art on walls excluded

### Disclaimer

The company offers the details of this vessel in good faith but cannot guarantee or warrant the accuracy of this information nor warrant the condition of the vessel. A buyer should instruct his agents, or his surveyors, to investigate such details as the buyer desires validated. This vessel is offered subject to prior sale, price change or withdrawal without notice.

Stamp






Stamp



Stamp VACHT SALES



Stamp





Stamp





Stamp YACHT SALES



Stamp YACHT SALES











Stamp





Stamp






Stamp YACHT SALES





Stamp VACHT SALES





Stamp VACHT SALES





Stamp





Stamp





Stamp





Stamp YACHT SALES





Stamp






Stamp VACHT SALES



Stamp



Stamp YACHT SAIFS





Stamp





Stamp



