

38' (11.58m) 2019 Pursuit OS 385 Offshore Jupiter Florida United States

## OVERVIEW

Manufacturer: Engines: Engine Model: Engine HP: Beam: Max Draft: Water: Pursuit 3 Yamaha 300 300 13' 0" 3' 6" 65 G (246.05 L)

Hull Material: Cruise Speed: Max Speed: Cabins/Heads: Fuel Type: Fuel: Fiberglass Knots Knots 1 / 1 Gas/Petrol 370 G (1400.6 L)



\$499,000





# **Data Sheet**

Category: Cruisers Subcategory: Cuddy Cabin Condition: Used Model Year: 2019 Beam: 13' (3.96m) Max Draft: 3' 6'' (1.07m) Min Draft: 2' 1'' (0.64m) LOA: 39' 2'' (11.94m) Cabins: 1 Single Berths: 1 Double Berths: 1 Heads: 1 Knots Knots Fuel Type: Gas/Petrol Deadrise: 18° Hull Material: Fiberglass Hull Shape: Deep Vee Hull Warranty: 5 years Air Conditioning: Yes Bridge Clearance: 10' 10 Dry Weight: 19450 lbs Bow Thruster: Yes Fuel Tank: 370 gal (1400.6 liters) Fresh Water: 65 gal (246.05 liters) Holding Tank: 18 gal (68.14 liters) Imported: No HIN/IMO: SSUY8269I819 In Stock: Yes

# **Engines/Generators**

#### Engine 1

Yamaha 300 Outboard 300HP 223.71KW Fuel: Gas/Petrol Hours: 212 Year: 2019

#### **Generator 1**

Fisher Panda 8KW Hours: 380 Engine 2 Yamaha 300 Outboard 300HP 223.71KW Fuel: Gas/Petrol Hours: 209 Year: 2019

## Engine 3

Yamaha 300 Outboard 300HP 223.71KW Fuel: Gas/Petrol Hours: 213 Year: 2019



# Summary/Description

'Patti Too' a 2019 Pursuit OS 385 Offshore located in Jupiter Florida, offers all comforts of home plus a 360-degree water view at the helm.

This 2019 Pursuit OS 385 Offshore located in Jupiter Florida, offers all comforts of home plus a 360-degree water view at the helm. Combines the performance, seaworthiness and fishability of the world's top convertible and express offerings with the luxury interior appointments of most comfortable cruisers. Her sleek, express style and 13' beam results in an expansive cockpit and roomy interior below deck. She has been professionally managed and kept in Bristol standards. Schedule your showing today!

## **Other Details**

#### Hull

- Pursuit® Protection Plan:
- 5-year hull/deck structural warranty
- 5-year blister-free warranty
- 2-year limited warranty
- Hand Laminated Hull with Vinyl Ester Resin and Engineered Fabrics
- Infused Fiberglass Structural Grid System with Molded Finish and Integrated Bilge Water Management System
- 5 Ply Resin Infused Composite Transom System with Patented Transom Reinforcement Grid
- Foam Filled Structural Grid
- Bronze Thru Hull Fittings Below Water Line
- Chrome over Bronze Thru Hull Fittings Below the 7 Degree Heel Line
- Stainless Clad Composite Thru Hull Fittings Above the 7 Degree Heel Line
- Bronze Garboard Drain
- Trim Tabs, Lenco Electric with Auto-Retract
- Bow Eye, 5/8" 316L Stainless Steel
- Bow Thruster, 5.4 HP (4.0 kW) with Group 31 AGM Battery, Switch and Fuse
- Dedicated Transducer Location

#### Deck

- Hull and Deck Joint: Mechanically Fastened and Includes Aluminum Backing Plates at Cleat Locations
- Rub Rail: High Density PVC with Solid 316L Stainless Steel Insert
- Molded One Piece Deck and Cockpit Liner with Non-Skid Pattern Area
- Flush Mounted Integral Anchor Locker with anchor windlass switch at Helm and remote at anchor locker with fresh and raw water washdown and overboard drain
- Molded Transom Walkthrough with Hinged Transom Door
- Self-Draining Cockpit with Bronze Ball Valve at Hull Side
- Bow Rail, one-piece, welded with 1 1/4" Top Rail and 1" Stanchions
- Transom Grab Rails (port & starboard)
- Foredeck Hatches, Two (2) 17" x 17", with Adjuster and Framed Slide Screens
- Opening Port Lights (5) with Screen and Stainless Steel Frame



### Cockpit

- Captain's Chair with Swivel Base, Foldable Armrests, Fore and Aft Adjustment and Flip-up Bolster
- Molded Port Bridge Lounge Seating with Large Backrest, Folding Arm, Molded Footrest & Port Articulating Armrest
- Tackle/Storage Cabinet in Aft Side of Bridge L-shaped Lounge
- JL Audio Entertainment System: 12V Bluetooth® Compatible Stereo System, JL Speakers (7 Total, 4 in Hardtop, 2 Interior, & Subwoofer), Amplifier and Remote at Helm
- Molded Entertainment Center with Sink, Hot/Cold Mixing Faucet, Cutting Board and Hinged Fiberglass Lid and Doors with Storage Below
- Starboard-side 64 quart Refrigerator/Freezer with Digitally Controlled Thermostat and Overboard Drain
- Folding Transom Seats (2) with Patented Adjusting Backrest
- Three (3) 316L Stainless Steel Drink Holders on Bridges Lounge, Two (2) at Helm and Two (2) in Gunwale
- Cockpit Machinery Access Hatch
- Fresh Water Wash with Hot/Cold Mixing Valve and Chrome over Brass Pull-out Sprayer at Transom Door
- Raw Water Outlet in Cockpit with Quick Connect Fittings and 25' Hose
- LED Cockpit Accent Lights
- Acrylic Sliding Companionway Door with Lock/Keeper, Sliding Screen
- Interior and Exterior Hardtop Handrails
- Hardtop with Spreader Lights, Six (6) LED Courtesy Lights, Four (4) Frame Mounted Rod Holders, Four (4) Recessed Speakers, Two (2) Acrylic Hatches Horn (Dual Trumpet) and Canvas Storage Pouches for PFD's
- Poly Footrest with Nonskid Pattern
- Dockside Fresh Water Inlet
- 240v Cockpit A/C with Reverse-cycle Heat 16,000 BTU
- 240v Cockpit Grill with Fiberglass Cover

#### **Fishing Features**

- Rod Holders (4), Stainless Steel, in Gunwale
- Lighted 50 Gallon Recirculating Livewell with Bottom Drain Plug
- Fish Box, In-transom (75 gallon), Insulated Fiberglass Refrigerator/Freezer with Digitally Controlled Thermostat and Overboard Drain
- Fish Boxes, In-deck (2 x 68 gallon), Insulated and Diaphragm Pumps with Overboard Discharge (port & starboard)
- Aluminum Reinforcement Plates and Wiring for Downrigger Installation; Aft Gunwale (port & starboard)
- Two (2) Cabin Rod Holders
- Six (6) Enclosed, Lockable Gunwale Rod Storage
- Reinforcement for Fighting Chair

#### Hardtop and Windshield

- Molded Fiberglass Hardtop Integrated Visor
- Powder Coated Aft Structural Hardtop Supports with Rod Holders (4) with Integrated Ladder Rungs for Access to Hardtop
- Custom Windshield System with Tempered Windshield and Side Glass with Infused Fiberglass Frame and Electrically Actuated Center Vent Window
- Port, Starboard and Center Pantographic Windshield Wipers with Fresh Water Washer System
- Custom Stainless Steel Ratcheting Anchor/Stern Light with Burgee Rings
- Two (2) Tri Color LED Lights
- Two (2) Aft Facing Spreader Lights
- Integrated Stereo Speakers (4)
- 60 mil Strataglass<sup>™</sup> Side Curtains
- 3 Piece Drop Curtain



- Integrated Port & Starboard Overhead Glove Boxes
- Integrated Life Jacket Storage

#### Helm

- Molded Fiberglass Aft Tilting Helm with Instrumentation Visor, Electronics Mounting Surface, Integrated Footrest and Safety Lanyard
- Molded Acrylic Access Door with Secondary Framed Screen Door and Stainless Steel Locking Latch
- 316L Stainless Steel Steering Wheel with Control Knob and Non-Slip Grip on Sport Tilt Plus Helm
- 12V Panel with Illuminated Rocker Switches
- Yamaha® Command Link Plus Display
- Trim Tab Control Panel and Indicator
- Bow Thruster Joy Stick Control
- Waterproof Stereo Remote with Full Function Display
- Two 12V Outlets (2) and Dual USB Charger (1)

#### Cabin

- Molded Acrylic Access Door with Secondary Framed Screen Door and Locking Latch
- Cabin Entry Steps with Custom Handrail and Wood Treads
- Molded Cabin Hull Liner with Custom Solid Wood Tongue and Groove Floor Accents, Mechanical Access, Drainage and Sound Damping Insulation
- Molded Cabin Deck Liner with Sound Damping Insulation
- Air Conditioning W/ Reverse Cycle Heat and Sound Shield
- Convertible V-berth Lounge with Drawer and Storage Beneath
- Starboard Hanging Locker (Cedar-lined)
- Three Switch Panel, 8 Overhead LED Lights, 4 Accent Lights, Dinette Base Accent Lighting and V-berth Step Lighting
- 110V Outlet, GFI protected
- Solid Wood Table with Power Adjustable Pedestal
- Forward Dinette Seating Area, Converts to V-berth with Storage Underneath
- Mid-berth Horizontal Rod Storage for (4) Rods
- 32" LED TV
- JL Audio Stereo Speakers

#### Galley

- Corian® Galley Counter Top
- Fiberglass Sink with Hot/Cold
- Dual Burner Glass Cook Top with Touch Controls and Pop-up Pot Holders
- Microwave Oven
- 7.5 cu. ft. Refrigerator/Freezer
- Hardwood Veneer Cabinets with Hardwood Trim
- Galley Lower Storage Cabinet with Maple Drawers (3), Dedicated Storage and Trash Can
- 316L Stainless Steel Opening Port Light with Screen

#### Head

- Fiberglass Head/Shower with Molded-in Fiberglass Shower Seat
- Wood Framed Entrance Door with Full Length Mirror
- Vacuum Flush Marine Head with 18 Gallon Holding Tank, Macerator Discharge Pump, Stainless Steel Deck Pumpout Fitting and Bronze Thru Hull Fitting with Seacock



- Vessel Sink
- Acrylic Shower Door with Stainless Steel Stanchion
- Toilet Tissue Holder
- Grab Rail/Towel Bar

#### Electrical

- UL® Rated Fully Tinned, Color Coded Copper Wire
- Custom In-House Built, Heat Sealed, Mechanically Crimped, Color Coded Battery Cables
- Custom In-House Built, One-Piece Electrical Harness with Water Proof Connectors and Chafe Protection
- Powder Coated, Aluminum, Screen Printed (Front and Back) Battery Switch and Breaker Panel
- Bonding System: Thru Hull Fittings Below Water Line, Trim Tabs, Zinc Anode and Garboard Drain
- Seven Battery System: Port Engine (1), Starboard Engine (1), Center Engine/Generator (1), House (2) (AGM), Electronics (1) (AGM) and Bow Thruster (1) (AGM)
- Single 240V 50 Amp 60 Cycle Dockside Power Connection with 25' Cord and Adapter
- Isolation Transformer
- (1) 20 Amp Battery Charger for Engine Cranking Batteries & (1) 40 Amp Battery Charger for House, Electronics and Bow Thruster Batteries
- Grounding Bus Bar
- Electronics Fuse Block

#### Mechanical

- (1) Low Profile 1100 GPH Bilge Pump with Integrated Float Switch, (2) 1500 GPH Bilge Pumps with High Water Float Switches and Alarm w/ SS Clad Composite Thru Hull Fittings
- Fresh Water Pump with Filter
- Raw Water Pump with Bronze Sea Strainer, Seacock and Thru Hull Fitting
- Livewell Cyclone Pump with Bronze Sea Strainer
- Dedicated Fishbox Diaphragm Evacuation Pumps
- Teleflex Power Steering Pump

#### Fuel

- EPA Compliant Lined 120 Gallon (port & stbd), 130 Gallon (center) Rotomolded Fuel Tanks with Triple Engine Pickups, Shutoff Valves, Digital Level Indicator, Fuel Management Valve Manifold and Deck Fuel Fill Plates
- Custom Built Premium Fuel Feed Lines with Mechanically Crimped Fittings
- Three (3) Yamaha® Water Separating Fuel Filters with Primer Bulbs

#### Water

- 65 Gallon Water Tank with Level Indicator
- Premium Sea Tech Color Coded Water Hose System
- Pressure Sensing/Variable Speed Pump
- Fresh Water Distribution Manifold with Dedicated Valves
- Dockside Fresh Water Inlet with Pressure Regulator
- 11 Gallon Stainless Steel Water Heater
- Transom Shower with Hot/Cold Mixing Valve

#### Generator

- 240V/60 Cycle 8.0 kW Fischer Panda® Diesel Generator with Sound Shield and Service Slide
- EPA Compliant Lined 25 Gallon Rotomolded Fuel Tank with Engine Pickup, Shutoff Valves, Digital Level Indicator,



Water Separating Fuel Filter and 316L Stainless Steel Deck Fill Plate

• Fire Suppression System

### **FEATURES**

#### **Electrical Equipment**

Shore Power Inlet

Generator

Fischer Panda 8.0kw: 380hours

#### Electronics

Depthsounder- Garmin

Radar- Garmin XHD2

TV Set- (2)

Navigation Center- Garmin

Plotter- Garmin

Autopilot- Garmin GHC20

Radio

Compas

Ritchie

GPS- Garmin GPS MAP XSV

Cockpit Speakers

VHF

#### **Inside Equipment**

Bow Thruster- Lewmar

Electric Bilge Pump

Microwave Oven

Air Conditioning- (2) Helm & Cabin

Electric Head- Dometic

Bill Stamp Bill@stampyachtsales.com



Hot Water

Refrigerator

Cabin: Vitrifrigo 2 Drawer

Battery Charger- (2)

### **Outside Equipment**

Cockpit Shower

Raw & Fresh (Heated)

Cockpit Cushions

Cockpit Table

Swimming Ladder

## Disclaimer

The company offers the details of this vessel in good faith but cannot guarantee or warrant the accuracy of this information nor warrant the condition of the vessel. A buyer should instruct his agents, or his surveyors, to investigate such details as the buyer desires validated. This vessel is offered subject to prior sale, price change or withdrawal without notice.

Stamp VACHT SAI FS
















Stamp YACHT SAIFS




Stamp



Stamp



Stamp



Stamp







Stamp






Stamp VACHT SALES






Stamp





Stamp VACHT SALES



Stamp









Stamp





Stamp











Stamp





Stamp















Stamp



Stamp





Stamp



