

LOVE N LIFE

95' (28.96m) 2011 Princess Princess 95 Newport Beach California United States

OVERVIEW

Manufacturer:	Princess	
Engines:	8 MTU	Н
Engine Model:	MTU 16V2000-CR M94	С
Engine HP:	2650	Μ
Beam:	23' 2"	С
Max Draft:	5' 11"	F
Water:	423 G (1601 L)	F

Hull Material: Cruise Speed: Max Speed: Cabins/Heads: Fuel Type: Fuel: Fiberglass 20 Knots 26 Knots 4 / Diesel 2947 G (11155 L)



\$3,595,000





Data Sheet

Category: Motor Yachts Condition: Used Model Year: 2011 Refit Year: 2019 Beam: 23'2" (7.06m) Max Draft: 5' 11'' (1.80m) Min Draft: 1' 11'' (11.00m) LOA: 95' (28.96m) (0.00m) Cabins: 4 Sleeps: 8 Single Berths: 2 Twin Berths: 2 Double Berths: 3 Queen Berths: 1 King Berths: 1 Full Beam Master: Yes

Crew Cabins: 2 Captain's Quarters: Yes Crew Sleeps: 4 Maximum Speed: 26 Knots Cruise Speed: 20 Knots Range NM: 300 Fuel Type: Diesel Hull Material: Fiberglass Hull Shape: Planning Air Conditioning: Yes

Gross Tonnage: 114 **Displacement: 96 tonnes** Stabilizers: Standard and Zero Speed Fuel Tank: 2947 gal (11155 liters) Fresh Water: 423 gal (1601 liters) Holding Tank: 135 gal (511 liters) Classification: RINA MCA Certified: No **Builder: Princess** Interior Designer: Princess Exterior Color: White Stock #: 14d6d47a-0b48ec11-8c62-0022480abde8

Engines/Generators

Engine 2

MTU

Inboard

2650HP

Fuel: Diesel

Year: 2011

Engine 1 MTU MTU 16V2000-CR M94 Inboard 2650HP Fuel: Diesel Hours: 2464 Year: 2011

Engine 3 MTU MTU 16V2000-CR M94 MTU 16V2000-CR M94 Inboard 2650HP Fuel: Diesel Hours: 2481 Hours: 2464 Year: 2011

Engine 4 MTU MTU 16V2000-CR M94 Inboard 2650HP Fuel: Diesel Hours: 2481 Year: 2011

Engine 5 Onan MDDCF-3546029 40KW Hours: 4132

Engine 6 Onan MDDCF-3546029 40KW Hours: 4132

Engine 7 Onan MDDCF-3546029 40KW Hours: 4441

Engine 8 Onan MDDCF-3546029 40KW Hours: 4441



Summary/Description

Special Features

- 3D Tour and Video Available
- July 2023 haulout: bottom paint, prop speed, stabilizer service, bow and stern thruster service
- July 2023: all 3 air conditioning chillers replaced
- MTU 16V2000-CR M94's, 2650 hp engines, cruising speed 24 knots, max 27 knots
- ABT TRAC At Rest stabilizers with winged fins (70" x 36")
- Upgraded teak decking throughout vessel
- Rich high-gloss walnut wood finishes throughout
- Upgraded KVH HD7 Tri-America satellite antenna
- (4) Staterooms plus (4) crew layout
- Hydraulic swim platform
- Hard top enclosure
- (4) Custom sun bed lounges on flybridge
- Large custom sun shade on flybridge
- Stand-up additional freezer for long trips
- Aft deck privacy sun shade

Special Features

- 3D Tour and Video Available
- July 2023 haulout: bottom paint, prop speed, stabilizer service, bow and stern thruster service
- July 2023: all 3 air conditioning chillers replaced
- MTU 16V2000-CR M94's, 2650 hp engines, cruising speed 24 knots, max 27 knots
- ABT TRAC At Rest stabilizers with winged fins (70" x 36")
- Upgraded teak decking throughout vessel
- Rich high-gloss walnut wood finishes throughout
- Upgraded KVH HD7 Tri-America satellite antenna
- (4) Staterooms plus (4) crew layout
- Hydraulic swim platform
- Hard top enclosure
- (4) Custom sun bed lounges on flybridge
- Large custom sun shade on flybridge
- Stand-up additional freezer for long trips
- Aft deck privacy sun shade

Accommodations / Walkthrough

LOVE N LIFE features a four-stateroom layout with full walkaround side decks, full beam master, large VIP stateroom with two additional guest staterooms. The interior is richly appointed with luxurious high gloss walnut joinery.

Main Salon:

The main salon is very spacious for a yacht of this length and is a perfect platform for entraining guests or just lounging with family. Entering from the aft deck there is a large U-shaped sofa and coffee table to port. A flat panel television is



adjacent to starboard as well as a built-in piano. The formal dining area occupies the forward area of the salon with dining for 8.

Galley:

The galley is located on the port side of the main deck, forward of the salon. Features Miele electric range and oven with SubZero refrigeration complimented by elegant stone countertops. The forward end of the salon opens up to the pilothouse settee.

Master Stateroom:

The full-beam master stateroom is located amidships on the accommodations deck. Features include a centerline kingsized berth, large hull windows to port and starboard, two vanity desks, walk-in closet and an ensuite head with bidet, marble sole, full sized shower.

VIP and Guest Staterooms:

The VIP stateroom is located forward in the accommodations area on the lower deck. The king-bed stateroom is centerline flanked by a built-in vanity to starboard and sofa to port. The ensuite head features a large stall shower with bronze mosaic, head and bidet complimented by Emperador café marble counter top and back splash.

The port guest stateroom has a queen-sized walk-around bed and the starboard guest stateroom feature two side-byside twin berths. Both staterooms have ensuite heads and stall showers.

Crew Accommodations:

The crew quarters is accessed via a companionway on the port side deck or the transom access door through the garage. The Captain's cabin features a full-sized berth with pullman bunk and the 2nd crew cabin has two upper/lower twin berths.

The crew galley has an L-shaped settee with dining table, Miele washer/dryer, double burner cooktop, microwave, reefer and 19" Samsung television

Pilothouse:

The pilothouse is located on the main deck forward, with a centerline helm chair, chart table and a raised U-shaped settee with table to port. Access to the sidedeck is via a pantograph door on the starboard side.

Flybridge and Boat Deck:

The flybridge, access both from the aft deck and the pilothouse is a large volume space featuring a helm station, BBQ and bar space with bar stools and U-shaped settee with teak table, with an additional settee at the aft end of the flybridge deck. The hardtop features a retractable sunroof.

Accommodations / Walkthrough

LOVE N LIFE features a four-stateroom layout with full walkaround side decks, full beam master, large VIP stateroom with two additional guest staterooms. The interior is richly appointed with luxurious high gloss walnut joinery.

Main Salon:

The main salon is very spacious for a yacht of this length and is a perfect platform for entraining guests or just lounging with family. Entering from the aft deck there is a large U-shaped sofa and coffee table to port. A flat panel television is adjacent to starboard as well as a built-in piano. The formal dining area occupies the forward area of the salon with



dining for 8.

Galley:

The galley is located on the port side of the main deck, forward of the salon. Features Miele electric range and oven with SubZero refrigeration complimented by elegant stone countertops. The forward end of the salon opens up to the pilothouse settee.

Master Stateroom:

The full-beam master stateroom is located amidships on the accommodations deck. Features include a centerline kingsized berth, large hull windows to port and starboard, two vanity desks, walk-in closet and an ensuite head with bidet, marble sole, full sized shower.

VIP and Guest Staterooms:

The VIP stateroom is located forward in the accommodations area on the lower deck. The king-bed stateroom is centerline flanked by a built-in vanity to starboard and sofa to port. The ensuite head features a large stall shower with bronze mosaic, head and bidet complimented by Emperador café marble counter top and back splash.

The port guest stateroom has a queen-sized walk-around bed and the starboard guest stateroom feature two side-byside twin berths. Both staterooms have ensuite heads and stall showers.

Crew Accommodations:

The crew quarters is accessed via a companionway on the port side deck or the transom access door through the garage. The Captain's cabin features a full-sized berth with pullman bunk and the 2nd crew cabin has two upper/lower twin berths.

The crew galley has an L-shaped settee with dining table, Miele washer/dryer, double burner cooktop, microwave, reefer and 19" Samsung television

Pilothouse:

The pilothouse is located on the main deck forward, with a centerline helm chair, chart table and a raised U-shaped settee with table to port. Access to the sidedeck is via a pantograph door on the starboard side.

Flybridge and Boat Deck:

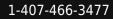
The flybridge, access both from the aft deck and the pilothouse is a large volume space featuring a helm station, BBQ and bar space with bar stools and U-shaped settee with teak table, with an additional settee at the aft end of the flybridge deck. The hardtop features a retractable sunroof.

Dimensions

General:

- Length Overall: 95'
- Beam: 23' 2"
- Draft: 5' 11"
- Gross Tonnage: 114

Capacities:





- Fuel Capacity: 2.946 gallons
- Water Capacity: 423 gallons
- Grey Water: 200 gallons
- Black Water: 135 gallons

Dimensions

General:

- Length Overall: 95'
- Beam: 23' 2"
- Draft: 5' 11"
- Gross Tonnage: 114

Capacities:

- Fuel Capacity: 2.946 gallons
- Water Capacity: 423 gallons
- Grey Water: 200 gallons
- Black Water: 135 gallons

Machinery

Main Engines:

- Main Engines: MTU 16V2000-CR M94
- Engine Hours: Port: 2,464; Starboard: 2,481
- Gearboxes: ZF 3070 A
- Reduction Ratio: 2.750: 1A
- Drive: Direct

Generators and Electricity:

- Output: 220/240 VAC
- Generators: (2) Onan 40 kW
- Generator Hours: Port: 4,132; Starboard: 4,441
- Shore Power: (2) 125/250 VOLT, 100 AMP (Single Phase and One 3 Phase)
- Power Transformer
- Service Batteries: (6) 8D, 12 Volt, 245 AH
- Engine Start Batteries: (2) 12 Volt, Fullriver, 8D, 260 AH
- Generator Start Batteries: 12 Volt, X2Power, Group 31, AGM

Air Conditioning:

• Type: Dometic/Cruisair (3) Chillers, (10) Air Handlers (chillers replaced 2023)

Other Machinery:

- Watermaker: Sea Recovery (1800 GPD)
- Stabilizers: ABT TRAC At Rest, winged fins 70" x 36"
- Bow Thruster: ABT, hydraulic, twin 5-blade propellers in 16" tube
- Stern Thruster: ABT, hydraulic, twin 5-blade propellers in 16" tube
- Steering System: Twin Hydraulic



- Trim Tabs: Bennett
- Filtration: Twin RACOR on main engines, single in-line RACOR on generators, Wasp Separ Fuel Polishing System
- Oil Change System: 24 VAC Reverso
- Sewage System: (2) Sealand 24V discharge macerator pumps
- Fresh Water System: 12 VDC and 120 VAC Mach 5 pumps, (2) accumulator tanks, (2) Torrid 40-gallon water heaters
- Bilge Water System: (5) 24 VAC submersible bilge pumps, "TIPO" 24 VAC bilge pump with manifold and 5 pickups
- Helm Control: Pilothouse, Flybridge, Aft Deck

Machinery

Main Engines:

- Main Engines: MTU 16V2000-CR M94
- Engine Hours: Port: 2,464; Starboard: 2,481
- Gearboxes: ZF 3070 A
- Reduction Ratio: 2.750: 1A
- Drive: Direct

Generators and Electricity:

- Output: 220/240 VAC
- Generators: (2) Onan 40 kW
- Generator Hours: Port: 4,132; Starboard: 4,441
- Shore Power: (2) 125/250 VOLT, 100 AMP (Single Phase and One 3 Phase)
- Power Transformer
- Service Batteries: (6) 8D, 12 Volt, 245 AH
- Engine Start Batteries: (2) 12 Volt, Fullriver, 8D, 260 AH
- Generator Start Batteries: 12 Volt, X2Power, Group 31, AGM

Air Conditioning:

• Type: Dometic/Cruisair (3) Chillers, (10) Air Handlers (chillers replaced 2023)

Other Machinery:

- Watermaker: Sea Recovery (1800 GPD)
- Stabilizers: ABT TRAC At Rest, winged fins 70" x 36"
- Bow Thruster: ABT, hydraulic, twin 5-blade propellers in 16" tube
- Stern Thruster: ABT, hydraulic, twin 5-blade propellers in 16" tube
- Steering System: Twin Hydraulic
- Trim Tabs: Bennett
- Filtration: Twin RACOR on main engines, single in-line RACOR on generators, Wasp Separ Fuel Polishing System
- Oil Change System: 24 VAC Reverso
- Sewage System: (2) Sealand 24V discharge macerator pumps
- Fresh Water System: 12 VDC and 120 VAC Mach 5 pumps, (2) accumulator tanks, (2) Torrid 40-gallon water heaters
- Bilge Water System: (5) 24 VAC submersible bilge pumps, "TIPO" 24 VAC bilge pump with manifold and 5 pickups
- Helm Control: Pilothouse, Flybridge, Aft Deck

Communications, Navigation and Entertainment Systems



Communications Systems:

- SatCom: KVH Mini- V-SAT Broadband
- Satellite TV System: KVH Tracvision
- Telephone System: Panasonic
- VHF Fixed: Standard Horizon RAM III

Navigation Systems:

- Radar: Furuno 96 mile
- Autopilot: Furuno NAVPILOT
- GPS #1: Furuno GP-32
- GPS #2: Furuno TZ Touch 2
- Plotter Software: Furuno TZ Touch 2
- AIS: Furuno FA-150
- Depth Sounder: Furuno FI-150
- Compass: 5" Plastimo
- Wind Indicator: Furuno FI-150
- Speed Indicator: Furuno FI-150
- Monitors: One

Entertainment System:

- TV's: (4) Samsung (Salon, Master and Guest Staterooms)
- Audio Equipment: Onkyo AV Receiver (Salon), Sonos Sound Bar (Master Stateroom), Bose Tuner CD Player (Guest Staterooms), Sonos System with 3 hubs, Salon and Exterior Zones
- DVD's: Sony BluRay (Salon), Samsung BluRay (Master Stateroom)

Communications, Navigation and Entertainment Systems

Communications Systems:

- SatCom: KVH Mini- V-SAT Broadband
- Satellite TV System: KVH Tracvision
- Telephone System: Panasonic
- VHF Fixed: Standard Horizon RAM III

Navigation Systems:

- Radar: Furuno 96 mile
- Autopilot: Furuno NAVPILOT
- GPS #1: Furuno GP-32
- GPS #2: Furuno TZ Touch 2
- Plotter Software: Furuno TZ Touch 2
- AIS: Furuno FA-150
- Depth Sounder: Furuno FI-150
- Compass: 5" Plastimo
- Wind Indicator: Furuno FI-150
- Speed Indicator: Furuno FI-150
- Monitors: One

Entertainment System:



- TV's: (4) Samsung (Salon, Master and Guest Staterooms)
- Audio Equipment: Onkyo AV Receiver (Salon), Sonos Sound Bar (Master Stateroom), Bose Tuner CD Player (Guest Staterooms), Sonos System with 3 hubs, Salon and Exterior Zones
- DVD's: Sony BluRay (Salon), Samsung BluRay (Master Stateroom)

Galley and Laundry Equipment

Main Galley Equipment:

- Range: 4-Burner Miele Electric, Induction
- Oven: (2) Miele, electric convection
- Grill: Flybridge
- Microwave: Sharp
- Refrigeration: (1) SubZero Reefer/Freezer (Galley), (2) U-Line Reefers (Salon), (1) Whirlpool (Lower Helm), (1) Vitrifrigo (Master Staterooms), (2) Multistar freezers (Forward Bilge)
- Icemaker: SubZero in freezer drawer (Galley)
- Wine Cooler: U-Line (Salon)
- Dishwasher: Miele

Laundry Equipment:

- Main Laundry Washer: Miele (Crew Quarters)
- Main Laundry Dryer: Miele (Crew Quarters)
- 2nd Washer: Miele Combo Unit (Lower Accommodations)

Galley and Laundry Equipment

Main Galley Equipment:

- Range: 4-Burner Miele Electric, Induction
- Oven: (2) Miele, electric convection
- Grill: Flybridge
- Microwave: Sharp
- Refrigeration: (1) SubZero Reefer/Freezer (Galley), (2) U-Line Reefers (Salon), (1) Whirlpool (Lower Helm), (1) Vitrifrigo (Master Staterooms), (2) Multistar freezers (Forward Bilge)
- Icemaker: SubZero in freezer drawer (Galley)
- Wine Cooler: U-Line (Salon)
- Dishwasher: Miele

Laundry Equipment:

- Main Laundry Washer: Miele (Crew Quarters)
- Main Laundry Dryer: Miele (Crew Quarters)
- 2nd Washer: Miele Combo Unit (Lower Accommodations)

Deck and Hull

- Anchor Windlass System: (2) Lofrans
- Anchors: (2)
- Deck Capstans: (2) Lewmar
- Davit/Cranes: Hydraulic Platform
- Accommodation Ladders: Aluminum



- Passarelle: Besenzoni, hydraulic
- Spotlights: ACR

Deck and Hull

- Anchor Windlass System: (2) Lofrans
- Anchors: (2)
- Deck Capstans: (2) Lewmar
- Davit/Cranes: Hydraulic Platform
- Accommodation Ladders: Aluminum
- Passarelle: Besenzoni, hydraulic
- Spotlights: ACR

Security, Fire Fighting and Safety Equipment

Security Equipment:

- CCTV System: GOST vessel monitoring system
- Cameras: (8) Cameras available through GOST App
- Monitors: (1)

Fire Fighting Equipment:

- Fire/Heat/Smoke Detectors: CO and Smoke Detectors in all staterooms
- Fixed Fire System: FIREBOY FM-200
- Fire Alarm System: SeaFire remote indicator at both helms
- Fire Extinguishers: (3) 10 lb ABC, (4) 2.5 lb ABC
- Seawater Firefighting Station: Port/aft and Starboard Bow
- Fire Pump: TIPO 24 Volt

Safety Equipment:

- Life Rafts: (2) Survitec 10-man
- Life Rings: (2)
- Flares: (4) Cartridges, (6) Handheld
- Lifejackets: (10) Type-1
- Bilge Alarms: Audible high-level

Security, Fire Fighting and Safety Equipment

Security Equipment:

- CCTV System: GOST vessel monitoring system
- Cameras: (8) Cameras available through GOST App
- Monitors: (1)

Fire Fighting Equipment:

- Fire/Heat/Smoke Detectors: CO and Smoke Detectors in all staterooms
- Fixed Fire System: FIREBOY FM-200
- Fire Alarm System: SeaFire remote indicator at both helms
- Fire Extinguishers: (3) 10 lb ABC, (4) 2.5 lb ABC
- Seawater Firefighting Station: Port/aft and Starboard Bow



• Fire Pump: TIPO 24 Volt

Safety Equipment:

- Life Rafts: (2) Survitec 10-man
- Life Rings: (2)
- Flares: (4) Cartridges, (6) Handheld
- Lifejackets: (10) Type-1
- Bilge Alarms: Audible high-level

Remarks

3D Tour and Video Available.

Built by renowned UK yacht builder Princess Yachts and designed by Bernard Olesinski, the Princess 95 is a masterful combination of style and performance in the luxury yacht segment. LOVE N LIFE is a flush-deck configuration with four richly appointed staterooms with an abundance of indoor and outdoor spaces. The interior décor features contemporary styling with high gloss walnut joinery complimented by premium fixtures and fabrics. 2650 hp MTU power provides a cruise speed in the low 20 knot range. Features include hydraulic bow and stern thrusters, hard top with enclosure, extra freezer storage and much more.

LOVE N LIFE shows very well and must be seen to be fully appreciated.

Remarks

3D Tour and Video Available.

Built by renowned UK yacht builder Princess Yachts and designed by Bernard Olesinski, the Princess 95 is a masterful combination of style and performance in the luxury yacht segment. LOVE N LIFE is a flush-deck configuration with four richly appointed staterooms with an abundance of indoor and outdoor spaces. The interior décor features contemporary styling with high gloss walnut joinery complimented by premium fixtures and fabrics. 2650 hp MTU power provides a cruise speed in the low 20 knot range. Features include hydraulic bow and stern thrusters, hard top with enclosure, extra freezer storage and much more.

LOVE N LIFE shows very well and must be seen to be fully appreciated.

Exclusions

Potential purchasers should assume that items on the vessel at the time of viewing, but not specifically listed on this sheet, are not included with the sale of the yacht. These specifications are believed to be true and correct but cannot be guaranteed.

• Tender

Exclusions

Potential purchasers should assume that items on the vessel at the time of viewing, but not specifically listed on this sheet, are not included with the sale of the yacht. These specifications are believed to be true and correct but cannot be guaranteed.

• Tender

Mechanical Disclaimer

Bill Stamp Bill@stampyachtsales.com



Engine and generator hours are as of the date of the original listing and are a representation of what the listing broker is told by the owner and/or actual reading of the engine hour meters. The broker cannot guarantee the true hours. It is the responsibility of the purchaser and/or his agent to verify engine hours, warranties implied or otherwise and major overhauls as well as all other representations noted on the listing brochure.

Mechanical Disclaimer

Engine and generator hours are as of the date of the original listing and are a representation of what the listing broker is told by the owner and/or actual reading of the engine hour meters. The broker cannot guarantee the true hours. It is the responsibility of the purchaser and/or his agent to verify engine hours, warranties implied or otherwise and major overhauls as well as all other representations noted on the listing brochure.

Disclaimer

The company offers the details of this vessel in good faith but cannot guarantee or warrant the accuracy of this information nor warrant the condition of the vessel. A buyer should instruct his agents, or his surveyors, to investigate such details as the buyer desires validated. This vessel is offered subject to prior sale, price change or withdrawal without notice.

Disclaimer

The company offers the details of this vessel in good faith but cannot guarantee or warrant the accuracy of this information nor warrant the condition of the vessel. A buyer should instruct his agents, or his surveyors, to investigate such details as the buyer desires validated. This vessel is offered subject to prior sale, price change or withdrawal without notice.

Tender

• 14' Novurania (2021) 430DL with 60hp Yamaha outboard engine

Tender

• 14' Novurania (2021) 430DL with 60hp Yamaha outboard engine







Stamp VACHT CALE





Stamp YACHT SALES











Stamp YACHT SALES





Stamp





Stamp





Stamp VACHT SALES





Stamp VACHT SALES





Stamp YACHT SALES










Stamp





Stamp YACHT SALES





Stamp





Stamp VACHT SALES






Stamp





Stamp





Stamp





Stamp











Stamp












Stamp















Stamp











Stamp









