

# VICTORIA DEL MAR

164' (50.01m) 2006 Delta Marine Custom West Palm Beach United States

# OVERVIEW

Manufacturer:	I
Engines:	
Engine Model:	
Engine HP:	
Beam:	
Max Draft:	
Water:	

Delta Marine 4 Caterpillar 3512B 1650 33' 2" 10' 0" 3306 G (12514 L)

Hull Material: Cruise Speed: Max Speed: Cabins/Heads: Fuel Type: Fuel: Composite 12 Knots 14 Knots 7 / Diesel 21000 G (79493 L)



\$24,750,000





# Data Sheet

Category: Motor Yachts Condition: Used Model Year: 2006 Refit Year: 2018 Beam: 33'2" (10.11m) Max Draft: 10' (3.05m) (0.00m) LOA: 164' (50.01m) LWL: 146' (44.78m) Cabins: 7 Sleeps: 14 Single Berths: 4 Twin Berths: 2 Double Berths: 5 Queen Berths: 4 King Berths: 1

Crew Cabins: 6 Crew Sleeps: 11 Elevator: Yes Maximum Speed: 14 Knots Cruise Speed: 12 Knots Range NM: 4000 Fuel Type: Diesel Hull Material: Composite Hull Shape: Displacement Air Conditioning: Yes Gross Tonnage: 781 Displacement: 575 tonnes Stabilizers: Zero Speed Fuel Tank: 21000 gal (79493 liters) Fresh Water: 3306 gal (12514 liters) Holding Tank: 21000 gal Classification: ABS MCA Certified: No Builder: Delta Marine Interior Designer: Delta Marine HIN/IMO: 9399583 Stock #: 3004ab52-0183ed11-81ad-000d3a32e042

# **Engines/Generators**

#### Engine 1

Caterpillar 3512B Inboard 1650HP 1230KW Fuel: Diesel Hours: 24887 Year: None

#### Engine 2 Caterpillar 3512B Inboard 1650HP 1230KW Fuel: Diesel Hours: 24644 Year: None

#### Engine 3 Northern Lights M1066A1 130KW Hours: 42613

#### Engine 4 Northern Lights M1066A1 130KW Hours: 31030



## Summary/Description

#### **OVERVIEW**

VICTORIA DEL MAR is an exceptionally spacious yacht with all the modern amenities needed for world-wide cruising. Her clean and minimalist interior was styled by Claudette Bonville Associates, who worked closely with the yacht's owners to produce a fresh and comfortable onboard atmosphere. She has a beam of nearly 34 feet for a total of 7,500 square feet of living area, 781 gross tons, and 9' draft with Quantum Zero Speed stabilizers, which makes her an extremely comfortable platform. The Delta Design Group was responsible for the entire engineering package, including naval architecture and exterior styling.

The decor is a mixture of light woods and cool color tones. In addition to stonework, the Owner has chosen to use the light airiness of glass to bring the look of the ocean inside. Featured in the guest heads are beautiful custom glass countertops that integrate the sinks with dramatic shapes and forms. The dining table is accentuated by a blown glass chandelier that measures more than 8 feet in length and weighs more than 1,000 pounds. Throughout the yacht are original artwork by Andy Warhol, Elsworth Kelly and Joan Miro. Her main deck offers an open layout with an inviting main salon featuring beautiful woodwork and décor that flows beautifully into a formal dining area that seats 12 guests under the blown-glass chandelier.

VICTORIA DEL MAR can accommodate up to 14 guests for private use (12 for charter service) in seven impressive staterooms. Her master stateroom is located on the bridge deck aft and boasts a semi-private, full-beam air-conditioned aft deck space, with removable windows, and direct access to the sundeck and main aft deck. Two VIP staterooms with queen-size beds are located on the main deck forward while, below deck, she offers two queen staterooms and two twin staterooms - all ensuite. A full gym located on the main deck can be converted to a massage or spa room. A beautiful main staircase of anigre and zebrawood offers access all four decks, as does the elevator.

VICTORIA DEL MAR's skylounge is an exceptional space to relax. Sit back in the comfortable couches in front of the large-screen TV or enjoy cocktails at the bar and make use of the perfectly situated game table. The skylounge is flanked by private balconies, well suited for sightseeing, reading and more.

VICTORIA DEL MAR's sundeck is designed for entertaining, complete with bar, outdoor galley, and 100" HD cinema screen. On of the most popular spots on the yacht, this area also offers a large Jacuzzi, sunpads and alfresco dining for up to 18 guests. For convenience, there is a day head and shower on this level. A lightweight carbon fiber, contemporary hardtop (supports the mast, radar and communication systems above) offers guests shade during the day if desired.

Equipped with preferred twin Caterpillar 3512 engines (rebuilt in 2018), VICTORIA DEL MAR has a cruising speed of 12-12.5 knots and a maximum speed of almost 14 knots. Carrying 21,800 US gallons of fuel gives her a range of over 5,000 nautical miles. The ABS 15-year special class survey was completed in spring 2021, and the yacht is LY3 compliant with Jamaican Registry.

VICTORIA DEL MAR is a rare combination of quality, pedigree, space, and features, packaged inside a composite hull and superstructure built by the finest shipyard in the US.

#### MAIN DECK

The aft main deck is entered via the passarelle on the starboard side or through boarding doors on port and starboard of the main deck. There are sliding windows on the port and starboard sides of the aft deck for wind and sun protection. On



center is a built-in settee aft, table and seating for nine persons. This entire area is air conditioned keeping the temperature down even on the hottest of days. There is a spiral staircase enclosed in glass, which leads up through the owner's deck and sundeck levels. This area can also be enclosed for inclement weather conditions.

You enter the main salon through two automatic sliding glass doors. Upon entering this area you have a wet bar to port and buffet to starboard. In the main area of the saloon to port and starboard are nearly identical seating areas with two couches, two coffee tables, four ottomans under the coffee tables and four chairs for seating 14 guests. Forward on center is a TV, when not in use the TV drops down into a built-in cabinet out of sight.

Forward of the salon is the dining area with a massive solid glass tabletop on top of a custom cantilever stainless steel base. The table comfortably seats twelve. Fitted into the port, starboard and center cabinets surrounding the dining area built-in custom china, silver, and stemware storage. The floors on the main deck are finished in maple.

Proceeding forward on starboard is the main deck foyer entrance and entrance point to the elevator servicing all four decks. Further forward on port side of this foyer is the main deck day head and stairs leading to the bridge deck level.

Beyond the foyer moving ahead is the main deck guest library, which then leads further forward into the twin main deck VIP cabins. Both VIP cabins are fitted with 8' high coffered ceilings, walk-in closets, and a custom cabinet, which also houses the entertainment equipment. The heads offer full-size walk-in showers and single wash basins. Skylights are fitted into the coffered ceilings for an amazing amount of natural light. Huge windows in the hull give expansive views.

Just aft of the port VIP cabin is the gym, which converts into a massage room and has amazing views out the hull windows. The gym is fitted with free weights and larger pieces of equipment include a treadmill and stationary cycle.

Also on the main deck is the full-service galley fitted in stainless steel, a stewardess service pantry and forward of galley is the crew lounge/dinette. Also located in the crew mess is the very large walk-in cold storage and freezer. From the crew lounge, the crew go forward down a set of stairs which lead to the laundry room and crew cabins.

### LOWER DECK

The lower deck consists of four guest cabins; the two aft both have standard size queen berths; ensuite heads, with very large bathtubs. Each of these cabins is very spacious with room for loose furnishings and massive amounts of storage. The two forward cabins each have twin berths and large ensuite heads with showers. Aft in the foyer is where the elevator lands on this deck. On the forward end of the foyer is the discreet, direct crew access for service, which also leads forward to the crew quarters and laundry.

Moving forward into the crew quarters from the guest area, on port are stairs leading up to the crew mess and lower deck laundry area. The laundry area is fully equipped with three full size machines, a sink and steam iron. Continuing forward to starboard is the engineer's cabin with the lower bunk being a queen and an upper single berth. This cabin can either be for a couple or two crew. There is a full-size working desk in this cabin and ensuite bath. Moving forward there are four more cabins, each ensuite and with upper/lower berth configuration. In total, including the Captain, there is accommodation for up to 11/12 crew. The storage under the crew's quarters is noteworthy as it is a massive area for provisions and dry storage that is well organized and easily accessible.

# **OWNERS DECK / SKYLOUNGE / BRIDGE DECK**

Starting from the bridge deck foyer aft of the bridge, you can arrive here either via the elevator or stairwell to all decks. Moving aft to port is a day head for this deck level. The floors in the foyer and skylounge are finished in mahogany and holly. Forward from there you enter the very spacious bridge. The bridge is designed for both operating the yacht and for guest comfort. A huge wrap around u-shaped settee is raised for views out the pilot house windows with two tables. Outside the bridge on both port and starboard sides there are drop down control wing stations, which are positioned perfectly for close quarter maneuvering. On the port side aft of the pilot house is the ship's office and further aft from



here is the Captain's cabin with ensuite head and excellent storage, including two very large hanging lockers.

Starting from the foyer on this deck level and going aft you enter the sky lounge through a set of custom glass doors. Portside is a full-service bar with fossilized wood top. Further forward is a game table; aft is a settee, coffee table and two chairs. A unique feature in this area are the verandas on both port and starboard, both with chairs and tables. The door to the verandas can also be left open, should one like to have fresh air with cross ventilation.

Aft of the skylounge is the massive Owner's full beam suite, consisting of a bedroom, large his & her bathroom, and a private enclosed deck. Aside from the incredible privacy and space, the position of the Owner's suite on bridge deck level means you are far from the noises created when the yacht is in operation, such as the bow thruster and anchor deployment. The king berth facing aft offers 180° views. To port there is a writing desk/vanity and on starboard is a sitting area with couch and chair for reading or relaxing. Two nice walk-in closets to either side provide ample, accessible storage. The owner's head is beautifully finished with a large bathtub, separate shower, and double wash basins.

Further aft is the enclosed aft deck with full climate control, full-service bar, dinette table and multiple seating areas to relax in privacy or with some company for an intimate meal. A circular stairway that is enclosed with glass and a sliding door provides access to the sundeck or lower aft deck.

#### **SUN DECK**

The sun deck has multiple access by the aft spiral staircase, the elevator, or internal stairs forward which lead up from the central staircase through all decks.

The sun deck is massive, offering plenty of space for sunning or shade. Moving from aft to forward there is a davit to port for storing wave runners on ocean crossings. Nearby is an 8 person Jacuzzi/hot tub and four chaise lounges. On center is a beautiful dining area which seats 18 guests. Under the hard top on port side is a day head complete with shower. Forward of the dining area is the elevator, which again services all decks. On the port side of the elevator is a full-service bar which faces both aft and forward. Further forward and to starboard is a wonderful built-in settee for intimate conversations.

The hard top covering this area is a true work of art. It has been engineered so there are no posts interfering with the view and built with hybrid composites. All the way forward on the sun deck is the staircase which leads down to the bridge deck main foyer.

#### **ENGINE ROOM AND GARAGE**

The engine room is entered either via the swim platform or port side aft main deck.

The tender is located aft with a float-in garage. This garage has an amazing design, which keeps the tender and its operations completely out of the guest spaces. In addition, the tender can be launched and recovered in less than two minutes. When coastal cruising, the wave runners are stowed on the foredeck. For ocean passages they are stowed on the sun deck.

#### CAPACITIES

Gross Tonnage: 781 GT

Displacement (Fully Loaded): 584

Fuel Capacity: 21,000 US Gallons (80,478 Liters)



Water Capacity: 3,306 US Gallons (1,356 Liters) Clean Lube Oil: 425 US Gallons (1,613 Liters) Dirty Lube Oil: 396 US Gallons (1,514 Liters) Waste Oil: 396 US Gallons (1,514 Liters) Grey Water: 2,285 US Gallons (8,650 Liters) Black Water: 1,864 US Gallons (7,056 Liters) Speed Range RPM Fuel Burn Maximum 14 kts 2.650 nm 1,500 116.7 g/p/h (450 l/p/h) Cruising 12.5 kts 4,000 nm 1,250 64.6 g/p/h (250 l/p/h) Economical 12 kts 4,500 nm 1,200 58.3 g/p/h (225 l/p/h) Range at 11 knots: 5,000 nm

Range at <10 knots @ 1100 rpm: +5,000 nm

#### **MECHANICAL EQUIPMENT**

Main Engines: 2 x Caterpillar 3512 B, 1,230 kW @ 1,600 (1,650 BHP), rebuilt in 2018

Engine Hours: Port: 24,887; Stbd: 24,644 (March 3, 2023) - next major rebuild is at 37,000 hours

Engine Controls: ZF

Transmissions: Reintjes with 4 to 1 reduction, model # WAF 742

DeAngelo Exhaust system

#### **GENERATORS AND ELECTRICITY**

Generators: 2 x Northern Lights, M1066A1, 130 kW@1,800 RPM 60hz 3 phase

Generator Hours: Port: 42,914; Stbd: 44,289 (March 3, 2023)

- Extensive 4,500 hour service completed December 13, 2022
- Electrical ends of both generators were replaced in 2018.

Voltage: 208/120 volt 3 phase 60 Hz

Generator Fuel Consumption: 4 g/h each

Output Volts: 130 KW 208 volt, 1,800 RPM each

Generator Start Voltage: 24 volt

Shore Power Transformer: Atlas 150 KVA input volts 190- 520, input frequency 40-70Hz



Shore Power Management System:

Atlas Model Number 4KSS 50/60

Converting frequencies of 50 Hz to 60 Hz

Vessel is wired for 60 Hz but also has 4 kva of 50 Hz outlets located in crew mess, galley, stewardess pantry and engine room

#### AIR CONDITIONING

Air Conditioning Aqua Air AV60P6-2VHD 360,000 BTU's

- Six (6) 60,000 BTU units
- Two (2) units replaced in 2022
- Two (2) units replaced in 2021

#### ANCILLARY EQUIPMENT

Bow Thruster: American Bow Thruster, 140 HP with four control stations

Fresh Water Heaters: Intertek, GE Appliances

Fresh Water Makers: 2 x HEM 3200 Series, producing 3,500 USG (13,000 liters) per day each

Fresh Water Pumps: Burks

U.V. Sterilizer (Ship's water): HEM Aqua 10 (Wedeco 1880 WS)

Fuel Polishing and Water Separator: Westfalia, model OTC2-02-137

Oily Water Separator: Village Marine

Sewage Treatment System: (MSD) Headhunter Tidal Wave TWCS 2000

Toilet System: Jet flushing heads by Head Hunter

Air Compressor Atlas Copco, SF4 FF

Stabilizers: Quantum Two Fin QC - 1800 zero speed system

Steering System: Jastram

Helm/Control Stations: 2 x wing stations, 1 x flybridge, 1 x pilothouse

Monitoring System: Servowatch

Planned Maintenance System (PMS): Yachtlink

#### NAVIGATION AND COMMUNICATION

Navigation Systems



Radar: Furuno Radar X Band RPU 013, Furuno Radar S Band RPU 013 Gyrocompass: Sperry Gyro Navogat 100 Auto Pilot: Sperry Navipilot 4000 Autopilot GPS: Garman 7612 GPS Map, 1x Furuno GPS Navigator GP-170, 1x Furuno GPS Sat Compass GMDSS: Furuno Navtex receivers NX700 Wind and Depth Sounder: B&G Hydra 2000, Secondary depth sounder Furuno RD-30 Plotter: Transas Navi Sailor 4000 running on VEI computer Inmarsat: Furuno Felcom 15 Inmarsat C AIS: Furuno AIS FA 150 Communication Systems Starlink Sat Comm system (December 2022) VSAT Internet & Phone System Sea Tel VHF Fixed Standard VHF GX2360S, flybridge and crew mess 2 x Furuno VHF FM8800 D, office VHF Handheld 2 x Sailor RT5022 Internal Ship's Communication Panasonic Digital Hybrid System WiFi Throughout Entertainment and A/V Equipment Kaleidescape movie and music storage system Crestron entertainment control system throughout the vessel. All guest area window treatments and lighting are Crestron remote controlled. Main Salon TV: LG DVD: Oppo Blu-ray Stereo: Yamaha Other: Apple TV Master Stateroom TV: LG Other: Apple TV

Bill Stamp Bill@stampyachtsales.com



#### VIP Stateroom

- TV: Samsung
- DVD: Integra
- Stereo: Integra
- Other: Apple TV
- Guest Staterooms
- TV: Samsung
- DVD: Onkyo
- Stereo: Onkyo
- Other: Apple TV
- <u>Skylounge</u>
- TV: Sharp Aquos
- DVD LG Blu-ray 3D
- Stereo Marantz AV Surround
- Other Apple TV
- Captain's Cabin
- TV: Samsung
- DVD: Onkyo
- Stereo: Onkyo
- Other: Apple TV
- Crew Mess
- TV: Samsung
- DVD: LG Blu-ray
- Stereo: Marantz
- Other: Apple TV
- Crew Cabins
- TV Samsung
- Exterior: Apple TV
- Sundeck: Sunbrite
- Bill Stamp Bill@stampyachtsales.com



### **GALLEY AND LAUNDRY EQUIPMENT**

Main galley Range: Wolf (2022) Cooktop: Schott Induction – 6 Burner Microwave Ovens: Sharp, Maytag Steam Oven: MKN (2018) Cook Top Hood: Vent-A-Hood **BBQ:** Miele Food Warmer: Cart Vulcan Refrigerator: Northland Pro Chef Ice Maker: Scotsman Dishwashers: Hobart Wine Chiller: Whynter Small Refrigerators: 2 x U-Line Disposal: InSinkErator <u>Crew</u> Refrigerators: Cospolich, Northland Freezer: Cospolich Dishwasher: Miele <u>Flybridge</u> Dishwasher: Miele Ice Maker: U-Line Main Deck Bar Refrigerator: U-Line Ice Maker: U-Line <u>Skylounge</u> Refrigerator: U-Line Ice Maker: U-Line



### **DECK EQUIPMENT**

Anchors: 2 x 1,260 lbs. navy style stainless steel

Anchor Chains: 2 x 450'

Anchor Windlass System: Maxwell vertical model 22000

Aft Warping Capstans: Maxwell 8000

Davit: Nautical Structures model EZ 3000 FB-180

Passarelle: Nautical Structures, hydraulically operational with rotating and telescopic functions.

Jacuzzi: Orca Pacific, 8 person capacity, can be filled with hot water in 20 minutes

Paint (Exterior): Awlgrip (mostly repainted in 2018)

#### **TENDER AND TOYS**

14' (4.3m) Nouverania 2022 with 60 HP Yamaha (in garage)

2 x Yamaha Jetskis 2020

2 x Seabobs

- 2 x ridged Kayaks
- 3 x inflatable Paddle Boards 2020

#### SECURITY, FIRE FIGHTING AND SAFETY EQUIPMENT

Security Equipment CCTV: Simons C, running on VEI computer Ship's Safe: 9 x Systems and Tank Monitoring: Servo watch with (6) Rad monitors, monitoring 450 points VEI bridge monitor system 30 x Furuno multi display RD Fire Fighting Fire Fighting Equipment: Hi Fog: Novenco, X Flow System Fire Control System: York Fire Fighting Fire Extinguishers: 43 x 5 lb. dry powder

Bill Stamp Bill@stampyachtsales.com



18 x 10 lb. dry powder
1 x 20 lb. dry chemical
4 x 5 lb. carbon dioxide
3 x 15 lb. carbon dioxide
EEBD Packs: 6 x
SCBA Packs: 2 x
SCBA Cylinders: 4 x
Alarms: Servo Watch Alarm system, running on VEI computer
Safety Equipment
Life Rafts: 3 x Viking, 20 pax capacity, type 20DK+
Immersion Suite: 14 x Stearns
EPIRBs: 2 x ACR RBL - 35, 14 x ACR Personal Locator

Searchlight CF

#### **DRY DOCK**

- April/May 2021
- 15 year ABS special survey successfully completed with all applicable tests
- Stabilizers removed and seals replaced
- Antifouling applied
- Shafts and propellers removed, balanced, and resealed
- Rudders removed and resealed

#### **EXCLUSIONS**

\*A complete exclusions list will be provided with a Purchase and Sale Agreement.

- 33' (10m) Onda towable (2019)
- 32' (9.7m) Intrepid (2x 350hp) towable
- All art
- Loose decorations
- Taylor guitar
- Personal effects







Stamp





Stamp





Stamp





Stamp





Stamp





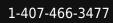
Stamp





Stamp





Stamp





Stamp

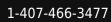













Stamp YACHT SALES





Stamp






Stamp VACHT SALES







Stamp






Stamp





Stamp







Stamp







