

65' (19.81m) 2016 Sea Ray L650 Fly Fort Lauderdale Florida United States

OVERVIEW

| Manufacturer: |
|---------------|
| Engines: |
| Engine Model: |
| Engine HP: |
| Beam: |
| Max Draft: |
| Water: |

Sea Ray 2 Caterpillar C18 1150 17' 2" 5' 1" 280 G (1059.91 L)

Hull Material: Cruise Speed: Max Speed: Cabins/Heads: Fuel Type: Fuel: Fiberglass Knots Knots 4 / 4 Diesel 1030 G (3898.97 L)



\$1,940,000





Data Sheet

Category: Flybridge Subcategory: Motor Yachts Condition: Used Model Year: 2016 Beam: 17'2'' (5.23m) Max Draft: 5' 1'' (1.55m) LOA: 65' (19.81m) Cabins: 4 Heads: 4

Knots Knots Fuel Type: Diesel Hull Material: Fiberglass Fuel Tank: 1030 gal (3898.97 liters) Fresh Water: 280 gal (1059.91 liters) Holding Tank: 100 gal (378.54 liters) Imported: No HIN/IMO: SERP8618F516

Engines/Generators

Engine 1

Caterpillar C18 Inboard 1150HP 857.56KW Fuel: Diesel

Engine 2

Caterpillar C18 Inboard 1150HP 857.56KW Fuel: Diesel



Summary/Description

2015 Sea Ray L650 Fly

2015 Sea Ray L650 Fly

The Sea Ray L-650 of the L (Luxury) -Class Series of ultra-premium yachts, introduced in 2016, is the first Sea Ray boat to be built to CE Category A ocean standard. Safety features were engineered into the design for operation in seas with higher wave heights and winds. Side decks were designed to channel any green water directly overboard, instead of to the aft cockpit and aft deck has grates in front of salon slider doors with drains to overboard. Two Seakeeper gyrostabilizers are standard, along with a powerful Onan generator and 90,000 BTUs of air-conditioning. Bow and stern thrusters simplify docking for easy owner/operator handling.

SERENE has many features found in much larger megayachts, such as the bow social area that is accessed from both sides of the foredeck and features a large oval seating area around a table and a forward sunpad. The large Euro-styled open flybridge with hardtop features chaise lounges forward of the portside helm console, that convert to seats or a huge sunpad. The bridge aft deck is configured for entertaining with wet bar and U-shaped seating around a dining table with a second table and seating on starboard side of helm. Teak covered molded stairs on portside lead down to the cockpit/aft deck shaded by the flybridge overhang. Another great exterior place for entertaining, with a cushioned aft bench seat and table, wet bar station with Kenyon cooktop, fridge, and ice maker for al fresco meals and cocktails. With the main salon sliders opened, the aft deck and salon combine for a vast social area.

The open interior layout was designed with an emphasis on luxurious comfort and beautiful craftsmanship such as the hardwood flooring, rich materials and design features. The entire forward area including the galley, dinette, and lower helm station, is raised a short level. The fully equipped open U-shaped galley features a counter overhang bar with two swiveling stools for quick bites or extra dining place settings. Forward portside galley is open to the dinette and lower helm station. Companionway steps lead down to accommodations level with full beam midships master suite featuring forward-facing centerline king berth, portside walk-in closet, and opulent head with shower on starboard side—both located aft along full-beam stateroom. Forward VIP stateroom features a centerline queen berth and en-suite head, and guest staterooms on port and starboard sides with twin berths share a head. All are beautifully appointed.

The Sea Ray L-650 features a standard hydraulic extended swim platform rated for a 1,200 lb. capacity to carry a tender. An extremely rare feature of SERENE is the stern lazarette day head, very convenient to the aft deck. Portside and starboard teak covered molded steps lead up to the cockpit/aft deck for access to the entire yacht. Walk-around side decks extend to the bow and foredeck seating/sunning area.

Call NOW to schedule a walk-through of this well-designed, premium Sea Ray L-650.

Manufacturer Provided Description

Luxurious experiences require much more than the aggregation of superior parts. True luxury, inspired luxury, requires that breathtaking style and rock-ribbed substance come together in perfect symbioses. It's aesthetics and functionality that not only complement each other, but elevate each other. This is where the L650 Fly makes its way.

Vessel Walkhrough

Salon:

Bill Stamp Bill@stampyachtsales.com



- Area Rug
- End Table with Solid Surface Top
- Entertainment Center: Bose Soundbar TV, 50" LED Smart Flat screen & Blu-ray™ Player
- Flooring, Wood
- Handrail, Stainless Steel
- Ottomans (2) Movable with Dual Purpose Tops
- Outlet, 120V
- Seating, Sofa Opposing w/Storage
- Storage Cabinets

Day Head:

- Air Conditioning/Heating (6,000 BTU)
- Door, Privacy, Mirrored
- Handrail, Stainless Steel
- Head, VacuFlush®
- Mirror
- Portlight, Opening
- Power Vent, 24V
- Shower
- Sink w/Faucet
- Storage, Cabinet
- Towel Ring

Dinette:

- Flooring, Wood
- Seating, Curved w/Storage Below
- Storage, Cabinets with Slide-Out Drawers & Glass Racks
- Table, Dinette with High-Gloss Wood Surface; Drawer w/Storage Cabinet Below

Galley:

- Countertop, Solid Surface w/Sink, Single-Lever Faucet & Sink Cover
- Flooring, Wood
- Freezer w/Icemaker, Under Counter 120V
- Handrail, Stainless Steel
- Microwave/Convection Oven 120V
- Power Vent, 24V
- Refrigerator, Under Counter 120V
- Storage, Cabinets
- Storage, Cabinets Electrically Actuated, Pop-Up
- Storage, Designated Plate & Glass
- Storage, Drawers w/Cutlery Insert
- Stove, Three-Burner 240V
- Trash Receptacle

Lower Control Station:

- Alarms, High Water Bilge & Cabin
- Battery Parallel Start System Engines
- Bow & Stern Thruster Controls, 24V

- Compass
- Defroster, Windshield
- Horn, Air 24V
- Instrument Panel
- Instrumentation: 6.3" LCD Display w/Auto Dimming & Enhanced Contrast in Daylight (Includes: Engine & Gear Box Data, Graphic Presentation of Analogue Instruments, Display of Alarm Status & Fuel Flow) (2) - Fuel Gauges (2)
- Seating, Dual Stidd Helm Seats
- Shift & Throttle Controls, Electronic
- Spotlight w/Dual Halogen Bulbs Remote Controlled
- Steering, Power w/Tilt Wheel
- Switch Panel, Backlit
- Switches, Illuminated Weatherproof Rockers & Electronic Dimmer Control
- Systems Monitor, Digital LCD For Pump Monitoring
- Wiper Controls

Electronics (Lower Helm):

- Autopilot, Raymarine (Interfaced through Chartplotter)
- Electronics Circuit, 12V/50 Amp
- Hailer Horn, Raymarine 220
- Raymarine e125 Widescreen Color LCD GPS/Chartplotter Auxiliary Display
- Raymarine e125 Widescreen, 12.1" Color LCD Radar/GPS/Chartplotter with Integrated 4-kW HD Open Array Scanner Primary Display
- VHF Radio w/Remote Speaker & 8' Fiberglass Antenna

Master Stateroom:

- Bed, Queen Size
- Closet System, Cedar Lined w/Lights
- Door, Privacy w/Full Length Mirror
- Dresser, Port & Starboard Storage
- Entertainment Center: Bose® Soundbar - TV, 40" LED Flatscreen & Blu-ray™ Player
- Flooring, Carpet
- Mirrored Hanging Locker, Cedar Lined w/Light
- Night Stands with Drawer Storage Below
- Portlight, Opening
- Vanity, Pull Out w/Removable Seat

Master Stateroom Head/Shower

- Door, Privacy w/Access from Master Stateroom, Mirrored
- Flooring, Tile
- Handrails, Stainless Steel
- Head, VacuFlush®
- Portlight, Opening
- Power Vent, 24V
- Robe Hook
- · Shower w/Seat, Adjustable Shower Wand, Rain Shower & Acrylic Door
- Storage, Medicine Cabinet Mirrored
- Towel Ring



- Towels Sea Ray
- Vanity w/Solid Surface Countertop, His & Her Vessel Sinks, Faucets, Storage & Trash Receptacle

Forward VIP Stateroom:

- Bed, Queen-Size
- Door, Privacy
- Door, Privacy w/Access to Dedicated Head/Shower
- Entertainment Center:
- Bose® Soundbar
- - TV, 32" LED Flat screen & Blu-ray[™] Player
- Flooring, Carpet
- Hanging Lockers, Cedar Lined w/Light & Full-Length Mirrors
- Mirror
- Skylight
- Storage, Drawers

Forward VIP Stateroom Head/Shower:

- Door, Privacy, Mirrored
- Flooring, Tile
- Handrail, Stainless Steel
- Head, VacuFlush®
- Portlight, Opening
- Power Vent, 24V
- Robe Hook
- Shower w/Seat, Adjustable Shower Wand & Acrylic Door
- Storage, Medicine Cabinet Mirrored
- Towel Ring
- Towels Sea Ray
- Vanity w/Solid Surface Countertop, Vessel Sink, Faucet, Storage & Trash Receptacle

Mid Stateroom (Port):

- Beds (2), Twin w/Pillows, Sheets, Coordinated Spreads & Storage
- Door, Privacy w/Full Length Mirror
- Flooring, Carpet
- Hanging Lockers, Cedar Lined w/Light & Full-Length Mirrors
- Storage, Cabinet
- Storage, Shelf
- TV, 24" LED Flat screen w/Remote Blu-ray[™] Player

Mid Stateroom (Starboard):

- Beds (2), Twin w/Pillows, Sheets, Coordinated Spreads & Storage
- Door, Privacy w/Full Length Mirror
- Flooring, Carpet
- Hanging Lockers, Cedar Lined w/Light & Full-Length Mirrors
- Storage, Cabinet
- Storage, Shelf
- TV, 24" LED Flat screen w/Remote Blu-ray[™] Player



Guest Head:

- Door, Common, Mirrored
- Flooring, Tile
- Handrail, Stainless Steel
- Head, VacuFlush®
- Portlight, Opening
- Power Vent, 24V
- Robe Hook
- Shower w/Seat, Adjustable Shower Wand & Acrylic Door
- Storage, Medicine Cabinet Mirrored
- Towel Ring
- Towels Sea Ray
- Vanity w/Solid Surface Countertop, Vessel Sink, Faucet, Storage & Trash Receptacle

Hull & Deck Features:

- Bottom Paint
- Bow Rail, 316 Stainless Steel
- Cleats, Thru-Bolted Stainless Steel (10)
- Deck Fill Plates, Stainless Steel
- Deck Rails, 316 Stainless Steel
- Gel Coat, Arctic White
- Graphics, Striping
- Handrails, 316 Stainless Steel
- Hatch, Deck Vent Translucent w/Locks & Sky Screen Cover
- Hull Windows, Smoked Acrylic
- Lights, Navigation
- Lights, Underwater Transom (4)
- Portlights (Opening)
- Resin, High-Performance Vinylester
- Rub Rail, PVC w/Stainless Steel Insert
- Seating, Recessed w/Sunpad Foredeck
- Storage for Fenders, Canvas & Optional Shade System Foredeck
- Swim Platform, Hydraulic Marine Lift
- Thru-Hull Fittings, Stainless Steel
- Vent System, Engine Room
- Windshield Wipers (3)
- Windshield, Bridge Venturi
- Windshield, Tempered/Tinted Glass w/Electric Opening Window (Starboard)
- Yacht Flag & Flagpole

Flybridge:

- Beverage Holders
- Glove Box
- Grill, Bridge
- Handrails, 316 Stainless Steel
- Hatch, Sliding Bridge Access
- Icemaker, 120V
- Lighting, Indirect LED



- Outlet, 120V GFI Protected
- Outlet, 12V Accessory
- Outlet, TV
- Radar Arch
- Refrigerated Storage Box
- Seating, Aft U-Shape w/Storage
- Seating, Fwd Opposing w/Storage
- Seating, Single Helm Seat & Pedestal with Slide & Swivel Adjustment
- Ship's Bell
- Stereo, 12V AM/FM
- Sunpad w/Fwd-Facing Loungers Port & Starboard
- Table, Fiberglass Aft
- Table, Fiberglass Fwd
- Wet Bar w/Sink, Faucet, Solid-Surface Countertop, Stainless Steel Handrail & Trash Receptacle

Electronics (Bridge Helm):

- Autopilot, Raymarine® (Interfaced through Chartplotter)
- Electronics Circuit, 12V/50 Amp
- Hailer Horn, Raymarine 220
- Raymarine e125 Widescreen Color LCD GPS/Chartplotter Auxiliary Display
- VHF Radio w/Remote Speaker & 8' Fiberglass Antenna

Cockpit:

- Beverage Holders
- Door, Cabin Entry, Frameless 4-Pane, Sliding & Lockable w/Flush Threshold
- Door, Lazarette/Crew Quarters Entry, Pantagraph
- Doors, Transom Gates (Port & Starboard Cockpit Entry)
- Floor Liner, Self-Bailing Fiberglass
- Gates, Side Boarding (Port & Starboard)
- Handrails, 316 Stainless Steel
- Hatch, Engine Service Gas-Assisted
- Lighting, LED
- Outlet, 120V GFI Protected
- Seating w/Storage
- Steps, Boarding (Molded-In)
- Steps, Molded Exterior Bridge Access w/Stainless-Steel Handrail & Storage Below
- Wet Bar w/Sink, Faucet, Solid-Surface Countertop, Stainless Steel Handrail & Trash Receptacle

Electrical Systems:

- Batteries, Odyssey AGM Sealed
- Battery Charger Over-Current Protection
- Battery Charger/Converter, 240V/50 Amp/24V
- Battery Equalizer, 60 Amp (2)
- Battery Solenoid Switches, 12V (2), 24V (2)
- Cable Television System with Inlet, TV Shore Cord, Coax Outlets, Gain Control & Antenna
- Panel, AC Main Breaker
- Panel, Circuit Breaker Remote
- Panel, Main Distribution DC



- Shore Power, Cablemaster[™] (Glendinning) 240V/50 Amp
- Transformer, Shore Power Isolation 240V/50 Amp
- Wiring, Color-Coded w/Chafe Protection

Engine Room:

- Bilge Pumps, 24V Automatic
- Bilge Pumps, 24V Automatic High-Water (1 Bilge, 1 Cabin)
- Fan, Oscillating 120V
- Fire Extinguishers
- Fire Suppression System Automatic w/Diesel Shutdown, Override & Manual Pull
- Flooring, Fiberglass
- Freshwater Cooling
- Gel-Coated Engine Room
- Insulation, Engine Room 2" w/Loaded Vinyl Barrier
- Ladder, Stainless Steel Removable/Swing-Away
- Lighting, 24V
- Storage Rack

Additional Systems

Fuel System:

- Diesel Fuel System Electric w/Transfer Pump
- Fuel Filters, (3) Racor®
- Fuel Lines, USCG Type A-1
- Fuel Tanks, Aluminum w/Manual Shut-Off Valves & Ultrasonic Sending Units

Generator:

• 29kW Onan Diesel (120V/240V/60 Cycle)

Mooring System:

- Anchor Chain Storage w/Gas-Assisted Hatches
- Anchor Chute, Stainless Steel
- Anchor Washdown Spigot w/Hose
- Anchor, Galvanized
- Windlass, Chain w/Foot Switches

Underwater Gear:

- Bonding System w/Zinc Hull Plate
- Propeller Shafts (2)
- Propellers (2)
- Rudders (2)
- Seacocks on All Underwater Fittings
- Seawater Strainers
- Shaft Logs, Dripless w/Extra Seal Carrier Kit
- Struts
- Thrusters, Bow & Stern (24V)



• Trim Tabs, Hydraulic

Waste System:

- Common Drain System
- Head System (VacuFlush®)
- Holding Tank Level Indicator MDP
- Holding Tank w/Dockside Pump-Out (100 Gallon)
- Macerator w/Seacock Interlock System
- Sump Box w/Automatic Pump & Hinged Service Lid

Water System:

- Freshwater Washdown Spigots w/Hoses Transom, Engine Room & Anchor Locker
- Manifold System w/Shutoff Valves
- Pressure Water System w/24V Pump & Charcoal Filtration System
- Shower, Cockpit Hot & Cold w/Door
- Water Heater, 240V (20 Gallon)
- Water Inlet, Dockside
- Water Purifier System Galley & Icemakers

Mechanical Disclaimer

Engine and generator hours are as of the date of the original listing and are a representation of what the listing broker is told by the owner and/or actual reading of the engine hour meters. The broker cannot guarantee the true hours. It is the responsibility of the purchaser and/or his agent to verify engine hours, warranties implied or otherwise and major overhauls as well as all other representations noted on the listing brochure.

Disclaimer

The company offers the details of this vessel in good faith but cannot guarantee or warrant the accuracy of this information nor warrant the condition of the vessel. A buyer should instruct his agents, or his surveyors, to investigate such details as the buyer desires validated. This vessel is offered subject to prior sale, price change or withdrawal without notice.

Stamp






Stamp VACHT SALES




Stamp



Stamp YACHT SALES




Stamp VACHT SALES








Stamp VACHT SALES







Stamp




Stamp YACHT SALFS



Stamp VACHT SALES



Stamp YACHT SALES



Stamp



Stamp



Stamp



Stamp YACHT SALES



Stamp VACHT SALES



Stamp VACHT SALES



Stamp



Stamp





Stamp YACHT SALES



Stamp VACHT SALES



Stamp YACHT SALES



Stamp VACHT SALES





Stamp YACHT SALES



