



34' (10.36m) 2007 Beneteau 343 St. Petersburg Florida United States

OVERVIEW

Manufacturer:	E		
Engines:	-		
Engine Model: Engine HP: Beam: Max Draft:			
	(- -		
		Water:	-

Beneteau 1 Yanmar 0 11' 8" 4' 7" 20 G (75.71 L)

Hull Material: Cruise Speed: Max Speed: Cabins/Heads: Fuel Type: Fuel:

Fiberglass Knots Knots 2 / 1 Diesel 67 G (253.62 L)



<u>\$</u>85,000



1-610-334-1214

Jennifer Graybill jenn@fillinghamyachts.com



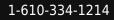
Data Sheet

Category: Cruisers Condition: Used Model Year: 2007 Beam: 11'8'' (3.56m) Max Draft: 4' 7'' (1.40m) LOA: 34' 9'' (10.59m) Cabins: 2 Double Berths: 2 Heads: 1 Knots Knots Fuel Type: Diesel Hull Material: Fiberglass Hull Shape: Modified Vee Dry Weight: 11860 lbs Fuel Tank: 67 gal (253.62 liters) Fresh Water: 20 gal (75.71 liters) Imported: No

Engines/Generators

Engine 1

Yanmar Inboard Fuel: Diesel





Summary/Description

Super Clean & was a fresh water boat for most of its life!

A Fresh water boat until 2020 when it sailed to Florida. The Beneteau 343 is a lively cruiser with great design features. Easy to sail with a comfortable cockpit and spacious deck layout. Designed by noted designers Berret and Recoupeau the 343 is a great choice for a couple or small family. Constructed with a solid laminate with a structural fiberglass liner bonded together making for a well built yacht and the results are thousands of Beneteaus sailing the worlds oceans today.

Electrical

- Marine Air Conditioning with Reverse Cycle Heat
- House Battery Bank
- Engine Starting Battery
- 12V Electric Panel
- 110V Electric Panel
- Battery Charger
- Air Conditioning Breaker Panel
- Shore Power Panel
- 12V Interior Lighting
- GFI Outlets

Galley

- 2 Burner Propane Stove with Oven
- Stainless Steel Sink with Pressure Water
- 12V Refrigerator with Freezer
- Pots and Pans Storage
- Dedicated Microwave Space

Sails and On Deck

Sails and Rigging:

- Furling Main Sail
- Furling Genoa Sail
- Profurl Jib Furler
- New Running Rigging
- 1x #30 Lewmar Cabin Top Winch
- 2 x #40 Lewmar Sheet Winches
- Windex

All Running Rigging is led aft to the cockpit for single handed sailing



Cockpit:

- Walk Out Transom for easy stern boarding.
- Bench Seating
- Two Part Bimini
- Stern Rail Seating
- Canvas Companionway Cover

Deck:

- Double Life Lines with Rail Gates
- Anchor Pulpit with Anchor Well
- Anchor with Chain and Rode
- Extruded Aluminum Toe Rail

Accommodations

The interior features a well designed galley at the base of the companionway on the port side. To starboard is the head with shower. The salon offers an adjustable teak table the can be lowered to make into a bed. On the starboard side is a navigation desk with electric panels and controls and a comfortable settee facing the salon table. There are two staterooms with a Vee Berth cabin forward and the aft cabin with large queen bed.

- Teak Folding Salon Table (Makes into Bed)
- Dark Blue Fabric Upholstery
- Forward Vee Berth Stateroom
- Aft Athwartship Stateroom with Queen Bed
- Air Conditioning System
- Jabsco Manual Head with Shower
- Holding Tank
- 5 x Overhead Hatches with Integrated Screens and Sun Shades
- 8 x Opening Ports with Blinds
- Large Salon Sky Lights

Manufacturers Description

Designed by Berret/Racoupeau, the Beneteau 343 is targeted to appeal to the discerning owner who wishes to find a finely finished yacht at an attractive investment level. Featuring more volume, a bigger interior, and better performance than it's predecessor the Beneteau 331. The 343 provides standard features that few sailboats of her size offer, including a separate stall shower.

Disclaimer

The company offers the details of this vessel in good faith but cannot guarantee or warrant the accuracy of this information nor warrant the condition of the vessel. A buyer should instruct his agents, or his surveyors, to investigate such details as the buyer desires validated. This vessel is offered subject to prior sale, price change or withdrawal without notice.

























































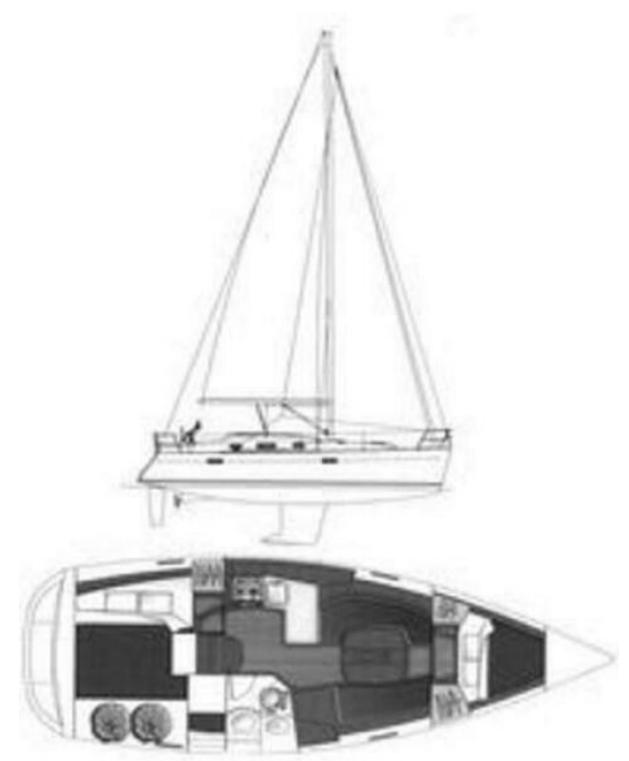












Manufacturer Provided Image

1-610-334-1214