



78' (24.03m) 2025 Princess V78 Express West Palm Beach Florida United States

OVERVIEW

Manufacturer:	
Engines:	
Engine Model:	
Engine HP:	
Beam:	
Max Draft:	
Water:	

Princess 2 MAN V12 1900 18' 11" 356 G (1347.61 L)

Hull Material: Cruise Speed: Max Speed: Cabins/Heads: Fuel Type: Fuel:

Fiberglass

4/4 Diesel 1585 G (5999.87 L)



Call for Price



п



Data Sheet

Category: Express Cruiser Condition: New Model Year: 2025 Beam: 18'11'' (5.77m) LOA: 80' 4'' (24.49m) Cabins: 4 Single Berths: 4 Double Berths: 2 Heads: 4 Crew Cabins: 1 Crew Sleeps: 2 Fuel Type: Diesel Hull Material: Fiberglass Fuel Tank: 1585 gal (5999.87 liters) Fresh Water: 356 gal (1347.61 liters) HIN/IMO: V78XXX

Engines/Generators

Engine 1

MAN V12 1900HP **Engine 2** MAN V12 1900HP



Summary/Description

For Sale

Call for Availability

The all-new Princess V78 is the flagship of the Princess V Class range with a voluminous interior haven of luxury, concealed within a dynamic exterior profile.

From the moment you step aboard, she impresses. With a grand central access from the hydraulic bathing platform to the cockpit with modular seating and a sociable galley aft arrangement, the V78 is a sanctuary of relaxation and exhilaration.

A resin-infused hull delivers on performance with breath-taking agility up to 39 knots with MAN V12's. When at anchor, peacefulness descends onto her generously appointed deck areas whilst her hydraulic bathing platform and 4.45m tender garage with integrated tender launch system become the perfect base for watersports.

The foredeck area also features innovative seating with sunpads which can be converted to create additional aft facing seats.

Her cavernous main deck saloon with dynamic lines and relaxed seating seamlessly connects to the world outside through full length side windows. Below deck eight guests enjoy four beautifully appointed ensuite cabins all bathed in natural light from elegant hull glazing, with a further twin cabin aft for occasional guests or crew.

DECK FITTINGS

- Teak-laid transom platform, cockpit deck, side decks and foredeck walkthrough
- · Reversible electric anchor winch with foredeck and helm position controls
- stemhead roller with automatic anchor launch and retrieve
- self-stowing 50kg/110lbs Delta anchor with 100m of chain
- Twin electric-powered sternline mooring winches
- storage lockers for fenders, ropes and foredeck sunbed cushions
- Foredeck seating and sunbathing area
- stainless steel cleats, fairleads and handrails
- LED deck level lighting



• Freshwater deck/anchor wash

СОСКРІТ

• Configurable seating area with teak folding table

• Twin sunbeds aft with lazarette and garage with electro-hydraulic door and tender launch system with electric winch below (4.45m tender)

• Central transom gate leading to bathing platform with electro-hydraulic raise/lower mechanism, foldaway swimming ladder and hot and cold transom shower

- Wetbar including sink with electric barbecue and top loading coolbox
- Naim audio system with waterproof speakers (2) lockable gas strut assisted hatch to engine room
- liferaft storage locker
- Transom access to crew cabin/engine room
- Remote control 3.6m telescopic passarelle with folding handrail
- Cockpit cover

HELM POSITION

- Twin helm seats with electric adjustment for helmsman
- Helmsman's door to side deck and electric opening window to port
- Full engine instrumentation including fuel gauges, exhaust temperature, fuel contamination alarms and rudder position indicator

• Navigation system including colour radar, GPs and chartplotter (3 displays), VHF/RT, speed and distance log, echo sounder with alarm, autopilot and high speed magnetic compass

- Controls for bow thruster, windscreen wipers, bilge pump and trim tabs (with indicators)
- Chart storage
- 24v and 240v control panel
- Red night lighting
- Toughened glass screen (clear for night vision)

DECK SALOON

• stainless steel framed sliding doors to aft cockpit with integrated opening window aft of galley



- U-shaped seating area with two-seater chaise and coffee table
- I-shaped dining area with glass table

• Entertainment center incorporating 55" UHD LED TV on electric raise/lower mechanism with Naim audio system and ceiling mounted speakers (2)

- sideboard unit with bottle and glass storage and refrigerator
- Electric opening roof

GALLEY

- 4-zone induction hob
- Combination microwave/convection oven with grill
- Twin stainless steel sinks with mixer tap
- Full height refrigerator/deep freeze with integrated icemaker
- Dishwasher
- storage lockers, cupboards and drawers
- Electrically operated sliding glass partition from saloon

ACCOMMODATION

- all cabins and bathrooms feature opening portholes and air-conditioning outlets
- all cabins feature 220/240v power points
- all mattresses pocket sprung (excluding crew)
- all bathrooms feature electric freshwater toilets, extractor fan and 240v shaver points

OWNER'S STATEROOM

- large double bed with drawers below
- Dressing area with wardrobes with hanging and drawer storage
- storage lockers and drawers
- Dressing table with chair
- sofa
- Built-in safe



- 40" UHD LED TV, DVD Blu-ray with Naim audio system with speakers (2) and subwoofer
- En suite bathroom
- Dedicated access with lobby area

• Combination washer/dryer and storage area is fitted in the lobby area with the option of fitting separate washing machine and tumble dryer

FORWARD GUEST CABIN

- · large double bed with drawers below
- Wardrobe with shelves
- Dressing table with stool
- Deck hatch
- storage lockers and drawers
- Naim audio system
- En suite bathroom

STARBOARD GUEST CABIN

- large double bed with drawers below (with the option of sliding berths)
- Wardrobe with shelves
- Dressing table with stool
- storage lockers and drawers
- En suite bathroom with day access

PORT GUEST CABIN

- Two single beds with drawers below (with the option of powered conversion to double)
- Wardrobe with shelves
- storage lockers and drawers
- En suite bathroom

CREW CABIN



- Two single beds, wardrobe and storage lockers
- storage unit with space for optional fridge
- · Bathroom with shower, electric freshwater toilet and washbasin

INTERIOR FINISH

- Furniture in Rovere Oak or alba Oak with a satin finish. Walnut or silver Oak available as an option
- solid surface worktops and floors in all guest bathrooms
- Galley worktops in choice of granite or quartz
- · Choice of high quality carpet and upholstery fabric from extensive range
- Blinds or sunscreens to all windows and portholes
- Timber-laid galley, saloon and helm floors
- · Crew cabin fitted with non slip safety flooring

POWER AND DRIVE SYSTEMS

- 5-bladed propellers in nickel aluminum bronze
- Bow thruster (240Kgf/529lbf)
- · Power-assisted electro-hydraulic steering system with hydraulic back-up
- Electronic engine and gear shift controls
- Dripless shaft seals
- Engine room extractor fan with electronic time delay

ELECTRICAL SYSTEMS

24 Volt:

- 4 x heavy duty batteries for engine starting
- 6 x heavy duty auxiliary batteries
- 2 x 60-amp battery charger charges both banks of batteries via an automatic switch charging system
- Remote battery master switches with control switch at main panel
- LED lighting throughout



220/240 Volt:

- 22.5kW diesel generator in own starting battery and specially silenced exhaust
- 2 x 63 amp shore support inlet
- Earth leakage safety trip, polarity check system, circuit breakers on all circuits
- Power points in all areas

FUEL SYSTEM

- Fuel tanks (in Ns8 marine grade alloy) with interconnection system giving 1,320 gal/ 1,585 Us gal/ 6,000l capacity
- Fuel fillers on port and starboard side decks
- High capacity duplex fuel filters/water traps with audible and visual fuel contamination warning system
- Remote fuel cocks in cockpit locker

WATER SYSTEM

• 253 gal/ 304 Us gal/ 1,150l plus 44 gal/ 53 Us gal/ 200l hot water calorifier and heated by engines and 240v immersion heater

- Water level gauge
- Deck filler
- Electric freshwater WC system with 99 gal/ 119 Us gal/ 450l holding tank

AIR CONDITIONING

• 149,000Btu chilled water system with outlets in all accommodation areas and incorporating reverse cycle heating with linked windscreen demist system. suitable for tropical conditions (40°C)

FIRE EXTINGUISHERS

- automatic/manual override fire extinguishers in engine room with warning system at helm position
- Hand-operated fire extinguishers (7) in all cabins, galley and helm position

BILGE PUMPS

- automatic electric bilge pumps (7)
- High-capacity manual bilge pumps with valve system and suction points in same areas

OTHER ITEMS SUPPLIED AS STANDARD

Mike O'Hara mohara@pyamerica.com



- set of cutlery, crockery and glasses (8)
- set of towels (8 large, 8 small)
- Ensign staff
- Fenders (8) and warps (4)
- First aid kit
- Tool kit
- set of manuals
- Quilted bedspreads supplied to all cabins (except crew cabin)

PYA STANDARDS ALSO INCLUDE

- 120/240v 60hz electrical system throughout including bespoke US socket arrangement
- Built to ABYC and US Coast Guard recommendations
- Central vacuum (x2)
- Clear bowl for generator fuel/water separator
- Cooktop, 240v/60hz, in place of standard
- Dishwasher, 120v/60hz, in place of standard
- Exhaust clamps in stainless steel as per ABYC standards
- Gelcoat 1 spare kg hull/superstructure gelcoat
- Generator 27.5 kW/60hz in place of standard 22.5 kW/50hz
- Laundry upgraded washer and vented dryer in place of standard
- Pillow package and bed linens (excluding crew cabin)
- Premium audio system
- Princess Yachts America HID Number
- Propeller hubs drilled and tapped to suit prop puller
- Reticulated foam for standard exterior seating/sunbed cushions
- Shore support Dual 120/240v 50Amp outlets w/ 75' Hubbell cords
- Spare set of anodes (hull, hydraulic platform, and swim ladder)
- Speed oven, 240v/60hz, in place of standard
- Teak decking to be 8mm thick in place of standard Telephone/cable TV shore inlet

Mike O'Hara mohara@pyamerica.com



- TV cables wired via a multiplexer for stronger signal
- TV in forward VIP stateroom TV in port guest stateroom
- TV in starboard VIP stateroom

Disclaimer

The Company offers the details of this vessel in good faith but cannot guarantee or warrant the accuracy of this information nor warrant the condition of the vessel. A buyer should instruct his agents, or his surveyors, to investigate such details as the buyer desires validated. This vessel is offered subject to prior sale, price change, or withdrawal without notice.

SPECIFICATION DISCLAIMER

This specification is subject to change. the right is reserved to make changes, without notice, at anytime, in equipment, materials, and specifications. Photos may show some optional equipment.

Photos shown here are stock photography and not necessarily representative of the the decor and equipment specified.

Generator and dockside service are not intended to supply power for all standard and optional equipment. Load must be limited to generator output rating and available dockside power.

Variation in wood grain and color are natural and cannot be controlled in manufacturing process.












































PRINCESS





































Crew Quarters





Crew Quarters





Crew Bath





Crew Bath





Engine Room



Lazarette





