





38' (11.58m) 2024 Excess EXCESS 11 Houston Texas United States



OVERVIEW

Manufacturer: Excess

Engines: 2 Yanmar Hull Material: Fiberglass

Engine Model: 3YM30AE Cruise Speed: Engine HP: 29 Max Speed:

Beam: 21' 7" Cabins/Heads: 3 / 2 Max Draft: 3' 9" Fuel Type: Diesel

Water: 75 G (283.91 L) Fuel: 106 G (401.25 L)



Call for Price



Data Sheet

Category: Catamaran Subcategory: Multi-Hulls

Condition: New Model Year: 2024

Beam: 21'7" Max Draft: 3' 9" LOA: 37' 2"

(11.33m)

LWL: 36' 4" Cabins: 3

Heads: 2

Fuel Type: Diesel Hull Material: Fiberglass

Bridge Clearance: 56' 8

Displacement: 19845 lbs Dry Weight: 19845 lbs

Fuel Tank: 106 gal (401.25 liters) Fresh Water: 75 gal (283.91 liters) Holding Tank: 42 gal (158.99 liters)

Builder: Groupe Beneteau

Designer: VLVP

Engines/Generators

Engine 1Engine 2YanmarYanmar3YM30AE3YM30AEInboardInboard29HP29HP

Fuel: Diesel Fuel: Diesel



Summary/Description

The Excess 11 is the only large-scale production boat on the market for this size of catamaran. She is one of the smallest cruising catamarans capable of offering so much comfort and space, not to mention the thrill of sailing.

EXCESS 11

ALL THE FEATURES OF A BIG BOAT

The Excess 11 is the only large-scale production boat on the market for this size of a catamaran. She is one of the smallest cruising catamarans capable of offering so much comfort and space, not to mention the thrill of sailing. The Excess 11 is a boat capable of long passages and is made for life on board. The work of the naval architects and designers has been focused on one objective: to create a real cruising catamaran capable of taking you to the most remote spots on earth to enjoy an isolated cove, an abandoned beach, or a secret wave.

WELCOME ON BOARD!

Excess 11 has benefited from the experience of her elders, without sacrificing all the comfort attributes needed for enjoyable cruising. Add to this a volume worthy of a larger boat, whether in the saloon or in the cabins, with for example a 2 by 2-meter (6½'x6½') bed in the owner's cabin or bathrooms with separate showers! On deck, she offers the comfort and friendliness of a large open cockpit and twin helm stations, offering both real steering sensations and direct contact with the rest of the crew.

This is the synthesis of the Excess spirit: a beautiful, simple, light, and comfortable boat!

BREATHTAKING DESIGN

The Excess 11 has an assertive and qualitative personality that breaks with the codes of traditional sailboats. Her design embodies this new philosophy, both modern and sporty. The Excess 11 is a boat with character, accomplished, balanced and distinguished: refined lines, elegant proportions, perfect balance.

The Excess 11 has been designed by VPLP design, one of the most renowned naval architecture companies in the world. The exterior design is by Patrick le Quément. And Nauta Design has made sure that the interior design meets your expectations.

TWIN AFT HELM STATION

From one helm station to the other, the Excess 11 offers an ideal view of the sails, the sea, and the bows. This double helm is also a guarantee of both feel and efficiency. The control is direct, you are connected to the boat and sail trimming is right there, at your fingertips.

Murray Yacht Sales Info@MurrayYachtSales.com



A MODERN ATMOSPHERE

The Excess 11 has been designed to offer you a lively atmosphere onboard your boat. An interior energized by brilliant light, a perfect design of simplicity, interior woodwork in Cedar & White Touch. Don't wait any longer and choose from three designs proposed for customizing your catamaran!

OPENING TO THE STARS

The Excess 11 gives you the unique opportunity to transform your cockpit to suit your desires. Open or closed, activate the sunroof as you wish, to enjoy more privacy or alternatively get a clear view of the sails, the starry night sky, or just enjoy a light breeze in the evening at anchor.

INSPIRED BY RACING, BUILT FOR CRUISING

Thanks to her sporty rig offering a super advantageous aspect ratio and the optional Pulse line rig - which offers more than 10% of sail area/displacement ratio - the promise of thrills are guaranteed. Maneuvering is simplified with titanium-style aluminum stanchions and cleats, and Dyneema steering cables to improve responsiveness and sensitivity of the helm feel. This catamaran even adopts the aesthetics of racing boats, with fluorescent fiber guard wires with the Excess signature!

EXCESS Models: EXCESS 11 - EXCESS 12 - EXCESS 14 - EXCESS 15





Excess 11



Excess 11





Excess 11



Excess 11





Excess 11



Excess 11





Excess 11




Excess 11





Excess 11



Excess 11





Excess 11



Excess 11





Excess 11



Excess 11





Excess 11 - Mention obligatoire/Mandatory credit: Photo Nicolas Claris

Excess 11





Excess 11 - Mention obligatoire/Mandatory credit: Photo Nicolas Clari

Excess 11





Excess 11



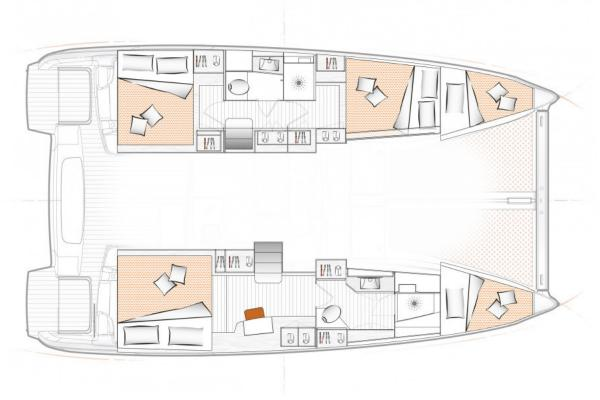


Excess 11



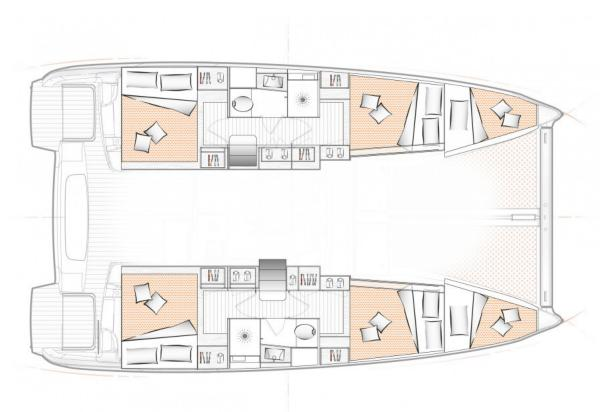


Excess 11

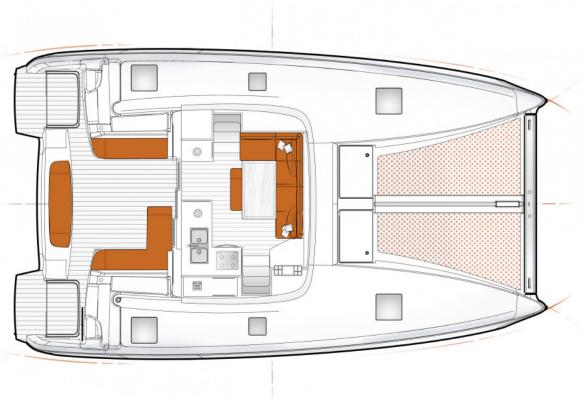


Excess 11





Excess 11



Excess 11