



# ALANA ROSE

62' (18.90m) 2007 Azimut Flybridge Evolution Miami Florida United States

# OVERVIEW

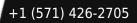
Manufacturer: Engines: Engine Model: Engine HP: Beam: Max Draft: Water: Azimut 2 Caterpillar C18 1015 16' 7" 4' 11" 264 G (999.35 L)

Hull Material: Cruise Speed: Max Speed: Cabins/Heads: Fuel Type: Fuel: Fiberglass 25 Knots 30 Knots 3 / Diesel 988 G (3739.99 L)



\$680,000







# **Data Sheet**

Category: Motor Yachts Condition: Used Model Year: 2007 Beam: 16'7'' (5.05m) Max Draft: 4' 11'' (1.50m) LOA: 62' (18.90m) Cabins: 3 Sleeps: 6 Crew Cabins: 1 Crew Sleeps: 2 Maximum Speed: 30 Knots Cruise Speed: 25 Knots Fuel Type: Diesel Hull Material: Fiberglass Displacement: 60400 lbs Bow Thruster: Yes Stern Thruster: Yes Fuel Tank: 988 gal (3739.99 liters) Fresh Water: 264 gal (999.35 liters) Holding Tank: 92 gal (348.26 liters) Builder: Azimut HIN/IMO: XAX62129G607

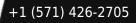
# **Engines/Generators**

#### Engine 1

Caterpillar C18 Inboard 1015HP 756.89KW Fuel: Diesel

#### Engine 2

Caterpillar C18 Inboard 1015HP 756.89KW Fuel: Diesel





# Summary/Description

Motor Yacht ALANA ROSE is a 62' (18.90m) yacht for sale, built and launched by yacht builder Azimut and delivered in 2007. This vessel sleeps up to 6 guests in 3 staterooms and has accommodations for 2 crew in 1 cabin.

#### **Overview**

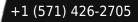
M/Y ALANA ROSE is a meticulously maintained 62' Azimut Evolution located in Miami, Florida. This yacht showcases the exceptional craftsmanship and design that Azimut is renowned for, with its timeless rounded lines exuding a perfect balance of aesthetics and practical functionality. Every detail has been carefully considered, resulting in an unrivaled level of attention to detail and well-designed interior spaces that embody the essence of yachting tradition, safety, and relaxation.

The interior of M/Y ALANA ROSE is thoughtfully designed to provide fantastic comfort throughout all the living areas. With its 3 staterooms and 3 full head layout, this yacht comfortably accommodates up to 6 guests, ensuring ample space and privacy for everyone on board. The fully furnished galley is equipped with modern conveniences, providing all the comforts of home.

In addition to its luxurious interiors, M/Y ALANA ROSE delivers excellent performance at maximum speeds, guaranteeing an exhilarating and smooth cruising experience. Whether you're exploring the open waters or leisurely enjoying your time onboard, this yacht offers a perfect blend of power and comfort.

Key Features

- Recent teak upgrade on deck and swim platform
- 3-Stateroom/3-head layout plus crew
- · Sea Energy joystick control for easy docking
- Sidepower bow and stern thrusters
- Dock anywhere onboard with the wireless yacht controller
- Satellite TV
- Caterpillar service on engines complete
- New exterior cushion canvas (2023) and Bimini (2022)
- Underwater lights
- Cleats reinforced to easily tow a tender
- 700gpd watermaker





• Full-size washer and dryer

#### **Recent Upgrades**

- New interior fabric walls
- New stereo fusion 750 with 4 zones and amplifiers, 2000 watts with new JL speakers
- Two new AC units 48 kw and 36 kw
- New bottom paint, prop-speed, and new zincs
- New Garmin autopilot
- New Garmin VHF, bridge and inside and main unit (complete system)
- Updated Garmin GPS system
- New KVH TV5 antenna
- New underwater lights
- New trim tabs ram actuators
- New battery banks (services and starting, #12 batteries replaced)
- New chocks installed in the flybridge for dinghy and in the platform for a jet ski

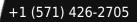
### Rigging

• Steering wheel electric winch

#### Aft Deck

As you step aboard from the Aft Deck, you're immediately greeted by a picturesque setting that sets the stage for moments of relaxation and engaging conversations amidst the captivating backdrop of the sea. The design of this area is truly ergonomic, ensuring that all the necessary amenities are within reach, catering to whatever the occasion may demand.

- Fusion Bluetooth stereo with JL Audio speakers
- Cleats reinforced for tender towing (including tow line)
- New exterior cushions
- Teak decking
- Triple saloon access door in stainless steel and tempered plate glass
- · Cockpit bench with storage pocket and locker
- Cleats with electric winches and foot switches



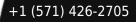


- Aft deck hot and cold shower
- Overhead lighting
- Engine room fire pulls
- Shore power connection
- Shore telephone connection
- Cable TV connection
- Swim platform with ladder
- Electro-hydraulic gangway Length: 3 m (9'9"), lifting capacity 260 kg
- Lights in cockpit cover with dimmer
- Lights on steps to the bathing platform and to side decks
- Cockpit access hatch to engine room
- Access to the crew quarters
- Side boarding doors

#### **Main Salon**

The salon area of the Azimut 62 yacht is filled with warm, natural light, courtesy of its unique double elliptical windows. To enhance your experience, two luxurious sofas are strategically placed. This exquisite living space is thoughtfully designed with sophisticated interior styling, ensuring that every aspect of your onboard experience is met with utmost satisfaction. From the impeccable linear grain cherry wood paneling to the Italian leather accents, the attention to detail is evident throughout the yacht. On the port side, you will find a comfortable U-shaped leather sofa. For your entertainment pleasure, a top-of-the-line Bose Home Theater system is installed, complete with full surround sound and a flatscreen TV, guaranteeing an immersive audiovisual experience.

- C-shaped blue/tan sofa on port side with table
- Two-seat sofa on starboard side with single-drawer unit
- Diffused lighting under sofa
- Overhead lighting
- Privacy curtains
- Aft deck door curtain
- A/C controls
- Bose AM/FM CD surround system
- Zenith flatscreen TV





#### Galley

Moving towards the port side from the Main Salon, you will find the Galley. This well-appointed galley provides ample space for entertaining guests during your time onboard. With its generous size, you can easily accommodate a full-size refrigerator and freezer, ensuring an abundance of storage for food during longer journeys. One notable feature is the exclusive design that includes special slots to securely hold your dishes, regardless of the sea conditions. The galley is beautifully finished in a high gloss cherry, exuding elegance and charm that is sure to impress anyone who comes aboard.

- Full-size refrigerator/freezer
- Raritan icemaker
- · Granulin galley countertops with two sinks and hot and cold-water mixer
- Extractor hood
- Avanti Energy Star refrigerator with freezer
- GE microwave
- (4) Burner Schott Ceran range
- Teak and holly sole
- Above counter lighting
- Fire extinguisher
- Storage cabinets above and below

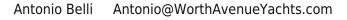
#### Dining

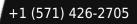
Directly opposite the galley is a convertible dinette. Rich leather seating provides enough room to dine six guests comfortably.

- Convertible tabletop with removable leaf
- Leather U-shape seating
- Overhead lighting
- Emergency exit hatch under cushions from owners' cabin
- Diffused lighting under galley unit

# Pilothouse

- Leather electric helm chair
- Yacht Controller







- Sea Energy Joystick control
- CX 44 Simrad
- Simrad AP 26 autopilot
- Simrad IS15 depth
- Garmin 7612 XSV
- VHF radio with external speaker
- Engine control levers with synchronism function
- Engine start-stop buttons
- Engine instrumentation with optical-acoustic alarms
- Jabsco searchlight
- Fireboy remote extinguisher monitor
- Trimtab indicators and controls
- Full ship's monitoring panel
- Full ship's controls
- Three large windshield wipers
- Air conditioning vents
- Chart table
- Richie Compass
- AC and DC amperage and volt meters
- Generator remote start panel
- Reverse Polarity indicator
- Bilge pump and nav/anchor light indicator panel
- 12-volt receptacle
- Full electrical panel to the port side of the helm with AC and DC breakers
- Teak and holly sole

# **Owner Stateroom**

The elegance and sensuous lines of the yacht are also found in the Owner's stateroom. A queen island berth is easily accessible from either side. The spacious walk-in wardrobe provides ample storage for clothing and has a full-length mirror inside the door. The private ensuite head has a spacious stall shower.

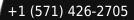


- · Queen size center island berth with steps on both side
- Diffused lighting throughout
- Curtains, upholstery, and carpet
- Azimut reading lights
- Storage below berth
- · Emergency exit via ceiling above vanity unit
- Walk-In closet
- Vanity/desk
- Flatscreen TV
- A/C controls
- Large SCM windows
- Owner's safe
- Ensuite head
- Marble countertops
- Sink
- Cabinet and mirror
- Stall shower with bench seat
- Storage above and below
- Air extractor
- Round porthole
- Tecma toilet

#### **VIP Stateroom**

All the way forward is the VIP Stateroom. A queen island berth is easily accessible from either side. The spacious wardrobe provides ample storage for clothing. Private access to the ensuite head is provided in this cabin.

- Satin cherry cabinetry throughout
- Tapered queen berth
- Azimut reading lights
- Walk-in closet





- Drawers' w/ storage
- LCD TV
- A/C controls
- Two round NEMO windows
- Deck hatch with shade and mosquito screen
- En-suite Head with
- Washbasin with polished glass top, pull out drawer under the wash basin
- Round plexiglass shower with double door and wooden gratings
- Round porthole
- Built-in cabinet with mirror
- Doussie wood floor
- Tecma toilets
- Storage above and below

#### **Starboard Stateroom**

The starboard guest stateroom has twin beds, carefully designed to offer extraordinary comfort while onboard. The head is accessed through the guest cabin and companionway.

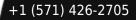
- Twin single berths Azimut
- reading lights flatscreen TV
- Nightstand bed side lamp A/C controls hanging
- Locker round porthole

#### **Crew Quarters**

Equipped with an additional crew quarter cabin. Access is made under the aft deck bench seating. Excellent location for extra storage as well.

- Bunk
- En-suite head

#### **Deck Equipment**



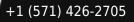


Walk around decks and a large bow section makes moving around the decks a breeze.

- 1500 W, 24 V reversible anchor winch, IO mm barbotine and capstan drum Chain winch control
- 30 kg / 69 lb anchor with 12 mm / 4" chain, 75 m Anchor chain housing with drain
- Chain washdown
- 3 x Electric windscreen wiper-washers
- Deck hatch on bow
- Hot and cold cockpit shower
- Swim platform
- Stainless steel teak swim ladder
- Stainless bow pulpit and rails
- Dockside electric
- connection 220V Horn
- Flybridge Bimini
- Navigation lights
- Cockpit bench with storage and access to crew quarters
- Windshield shades
- Cockpit cushions
- Cockpit storage lockers
- Cockpit lights
- Refueling intakes with flush covers
- Navigation lights
- Boat hook
- Mooring lines
- Stainless cleats
- Fresh water washdown

#### Flybridge

All the instruments on the Flybridge Helm are laid out clearly and intuitively in an optimized space to offer maximum comfort while underway. There is a plethora of sun pad cushions to lounge on and a semicircular sofa to enjoy your life





at sea in total relaxation.

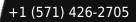
- Access from aft deck via stairway
- Windscreen in tinted plexiglass
- Two-seat upholstered pilot bench with cushions
- Rounded settee for six with cushions and storage beneath the cushioned sunbathing area for three aft
- Stainless grab rails
- · Covered sink in GRP cabinet with fridge unit and grill
- · Cover for flybridge instrument board including pilot's seat
- Fusion Bluetooth stereo with JL Audio speakers
- Chart plotter
- Depth sounder
- Garmin VHF
- Automatic pilot repeater
- Trim Tab controls
- Bow and stern thruster controls
- Anchor windlass controls
- Searchlight controls
- · Sea-Fire engine room fire extinguisher monitoring system
- Engine controls and gauges
- A/C and D/C switches
- Chain counter
- Opacmare davit 1,000 lbs

# **Engine Room and Electrical Systems**

Engine room access is made simple with two entrances. Soft patches under the main salon carpet for service to the main engines and additional hatch on the main deck for easy access to inspect while underway.

Engine Room

• Twin Caterpillar C18 1015hp engines

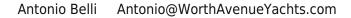


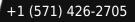


- Sea strainers on engines and a/c pump
- Dual Racor 1000 primary fuel filters each main engine
- ZF electronic controls both upper and lower helms
- Sea Fire FM200 fire system
- 60,000 BTU Cruise Air reverse cycle air conditioning system
- Lowara freshwater pump
- 110-volt lighting
- Oil change system
- Hydraulic steering system
- Underwater exhausts
- Exhaust by-pass pipe for stationary or low-speed operation
- Bow and stern thrusters
- Trim tabs with dual stations
- Tecma toilets
- Automatic bilge pumps
- Emergency engine alarm
- Emergency engine shut off
- Emergency crash valves
- Freshwater cooling system
- Gray water macerator diaphragm pump
- Water heater
- Thermal and acoustical insulation
- 2 x 24 V fans
- 1 x 24 V extractor

#### **Electrical System**

- 20 KW Kohler Generator
- Watermaker 700 GPD
- Exhaust-water separator system for the generator with side discharge







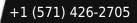
- Underwater lights installed 2015
- 110/220-volt AC and 12/24-volt DC systems
- 6 x 105 Ah engine batteries
- 6 x 105 Ah AGM house batteries
- 1 x 105 Ah battery for generator
- 50-amp shore power
- Glendinning Cable master (starboard side platform)
- Battery charger
- Battery parallel switch
- KVH Tracvision Satellite TV

#### Exclusions

Owner's personal effects.

#### Disclaimer

The company offers the details of this vessel in good faith but cannot guarantee or warrant the accuracy of this information nor warrant the condition of the vessel. A buyer should instruct his agents, or his surveyors, to investigate such details as the buyer desires validated. This vessel is offered subject to prior sale, price change or withdrawal without notice.

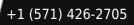








Aft Deck







Aft Deck



Aft Deck







Salon



Salon







Salon



Galley







Galley



Salon Looking Aft







Dinette



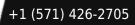
Helm








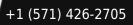
Helm







Stairway to Lower Deck







**Owner Stateroom** 



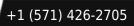
**Owner Stateroom** 







Owner Ensuite








Forward VIP Stateroom







Forward VIP Ensuite








Guest Stateroom



**Guest Stateroom** 







Guest Ensuite









Stairway to Flybridge








Flybridge



Flybridge







Flybridge



Flybridge Helm








Flybridge Helm



Flybridge Grill







Flybridge



Side Deck








Foredeck



Engine Room







Engine Room



Port Profile







Port Stern Profile



Stern





Starboard Profile



Aerial







Aerial



Bow

