



40' (12.19m) 2008 Caliber LRC - SE Fort Lauderdale Florida United States

OVERVIEW

Manufacturer: Engines: Engine Model: Engine HP: Beam: Max Draft: Water: Caliber 1 Yanmar 0 12' 8" 5' 1" 165 G (624.59 L)

Hull Material: Cruise Speed: Max Speed: Cabins/Heads: Fuel Type: Fuel:

Fiberglass
Knots
Knots
2/2
Diesel
106 G (401.25 L



\$234,000





Data Sheet

Category: Cruisers Condition: Used Model Year: 2008 Beam: 12'8'' (3.86m) Max Draft: 5' 1'' (1.55m) LOA: 40' 11'' (12.47m) Cabins: 2 Heads: 2 Knots Knots Fuel Type: Diesel Hull Material: Fiberglass Bridge Clearance: 56' Displacement: 21600 lbs Fuel Tank: 106 gal (401.25 liters) Fresh Water: 165 gal (624.59 liters) Imported: No

Engines/Generators

Engine 1

Yanmar Inboard Fuel: Diesel



Summary/Description

More information and media coming soon

One Owner Lightly used Caliber with only 480 hrs on the eng. The Caliber is a steep above when it comes to a TRUE blue water sailing. The boat is a swift, stable, Her seaworthiness provides comfortable cursing. As Caliber owners know, it is the artful combination of these qualities, which enables a Caliber to be In a class by its self. This boat is Fresh to of the yard and ready for the next adventure!!

Overview

Accomadations

In terms of accommodations, no boat of comparable size comes close to the Caliber 40. Her sleeping quarters are true staterooms, expansive and private. Instead of a cramped V-berth, there's a full forward stateroom with a generous offset double berth with ample storage space and drawers below; shelf and book rack over berth; and two-door large cedar-lined hanging locker and one-door locker with shelf storage. The master forward cabin features a private, spacious head with its own separate shower that's enclosed by a plexiglass door. Together, the forward cabin and head offer luxurious livability for extended stays.

The same kind of comfort and convenience is provided in the aft stateroom with its double berth; large cedar-lined hanging locker; and private aft-head entrance.

The main salon is well illuminated and richly furnished in teak. It takes full advantage of tall headroom and a wide beam. The result is a "living room" that's perfect for entertaining guests. Two settees offer ample seating and one of them even converts into a double berth (for a total of 7 berths). Both settees have storage under and behind, and teak cabinets over. The twin-leaf dining table folds up against the bulkhead for additional space. The aft head is located convenient to the cockpit. It's entrances from the aft cabin, and the salon make it accessible from either area without disturbing the other occupants. Both heads are completely outfitted with pressurized hot/cold water and shower.

The nav. station is port, aft of galley featuring chart table with hinged lid, with storage underneath; chart light; electronics cabinet; breaker panel; nav. seat with storage under. Beautiful teak and holly floor throughout, and multiple handrails.

Galley

A gourmet cook will appreciate this galley with its LPG stove with oven, built-in microwave, a 6 cu.ft. top loading refrigerator/freezer box, large premium double stainless steel sink, lots of storage

for food and utensils, and an L-shaped counter for space to prepare meals.

And, unlike some galley designs, ventilation is a priority. Flow-through ventilation is accomplished with its two dedicated portholes and two dedicated overhead hatches. This in addition to its location beside the large companionway opening.



- As with all LRC Series yachts, every conceivable spot is used for storage so no volume is wasted. The icebox is super-heavily insulated with a 4-layer of premium two- part expandable foam that fills all voids. A super energy efficient process.Frigoboat keel cooled freezer w/ divider and thermostatic spill over
- Replaced Refrigerator evaporator plate may 2018
- Compressor replaced 2022
- SEGULL water filter with tap at sink

ELECTRONICS

- B&G instruments 3 above the hatch and one at helm and another at nav station New 2016
- Furuno 1743C/NT radar / chart plotter with a 4 KW ant
- Simrad AP 16 Auto pilot
- ICOM VHF IC-m424G with GPS and a RAM mic in cockpit new 2023
- Blue Sky 25A Solar controller and battery monitor ready for panels Bimini brackets are installed
- Charles marine 3.8 KVA isolation transformer
- Vitron 2500 W Inverter charger with high output ALT
- SSB Isolators installed on backstay
- JVC KD-DV4200 cd/dvd radio with Bose speakers

Mechanical History

This is a list of some of the upgrades and repairs made:New Bottom Paint Scheduled Nov, 2023

Refrigerator Service Jul, 2023

A/C Service including strainer cleaning Jul, 2023

New VHF Radio installed Jun, 2023

New Galley Sink Faucet Installed Jun, 2023

New Mast Head Wind Sensor installed Jun, 2023

New Anchor Chain installed Apr, 2022

Engine Oil Change (Note, Engine has been run only 3 or 4 times since) Apr, 2022

Replace Refrigerator Compressor Apr, 2022

New Power Cables Feb, 2022

New Canvas Dodger and Bimini Jun, 2021

Replace Batteries (Estimate 7 year life span) Jul, 2019

Replace Sump Pump Jan, 2019

Replaced Refrigerator Evaporation Plate May, 2018

Replace Sail covers and check stitching on Jib and Staysail Oct, 2016



Epirb Certification Aug, 2016

Replace B&G Instruments Jul, 2016

New A/C Unit Mar, 2016

Main Salon

Main Salon -- Fold away bulkhead table creates space for entertaining guests or for quiet relaxation.

The Main Salon takes full advantage of the wide beam to provide an expansive main living area. The main salon, with the table up, provides a nice place to sit, have a drink, watch TV, or read a book. With the fold-up bulkhead table (wine and magazine rack behind) down, it creates the perfect area for dining with a large group when the occasion arises.

Storage in the main salon abounds. There are large storage lockers under, behind, and above both the port and starboard settees. Shelves, with book bars, are located outboard of the settees as well.

When extra guests arrive,

the port L- shaped settee easily converts into either a large single berth, or a small double.

Teak hull panels make

this a warm and inviting area. An area where the majority of your time below will be spent.

• Lee cloth on Starb. Sitte

Head

Not one, but two heads for owner and guest privacy.

Uncommon for a yacht of this size is having two heads. A dedicated owner's head and another for guests. The guest head has dual accessibility. It can be accessed from the main salon area during the day, or private access for guests in the aft cabin at night.

The forward head has a walk-in shower stall which is independent of the basin/toilet area. Its further protected by a large plexiglass shower door. There is also a built-in shower seat with teak slates.

Both heads feature large basin/toilet areas. There is plenty of elbow room and plenty of storage, above and below the sink. To make cleaning and maintenance easy, these are the only interior areas that are built using fiberglass components.

Premium quality hoses and solid PVC piping help reduce the mildew odor usually associated with marine discharge systems. Additionally for further odor prevention, the large holding tank for both WCs is located well forward in the bow of the yacht where it is completely isolated from the rest of the yacht interior.



Nav station

A Dedicated Nav Station -- For the Serious Navigator.

The dedicated navigator's station, located aft near the companionway, gives the navigator a secure location to plot a course and to monitor the electronics. Adjacent to the nav seat is a communications porthole. This makes communicating with the helm station very easy.

There is extra space to accommodate a full range of electronic navigation equipment on the drop-down mounting surface designed for this purpose. Even a radar display is possible As in other areas of the 40LRC SEries yacht, every available cubic inch is turned into usable storage. The working surface of the chart table is large enough to make chart reading and plotting easy. The lid raises for instrument and chart storage, with additional storage under the seat.

Deck

- All lines lead to cockpit and are in great shape
- Two anchors Bruce and plow one with 200 ft of chain the other with 100 ft of line with additional 200 ft of chain replaced 2022
- Remote for windless in cockpit
- New sail covers 2016
- Sails are in great shape very light use with a 115% jib
- Selden boom kicker replaced
- Furlex Roller curlers on staysail and head sail with new line
- Lewmar hatches show no crazing all have black out shades and screens
- Magma Grill included hard plumb to tank
- Dinghy engine davit with a new 8 hp eng
- Roll up Dinghy
- Dodger Bimini and filler all in good shape
- Cockpit table with folding leafs
- Top climber
- Jack lines
- Folding wheel

Engine

Engine room looks like new

Less than 500 hrs All Maint. has been performed

Remote fuel filters with fuel polishing system

With a fuel filter Vac gage at helm

Information

What sets a Caliber apart from the fleet of her rivals Is it her swiftness, her seaworthiness and durability. Her exceptional stability and comfort as Caliber owners know, it is the artful combination of these qualities, which enables a Caliber to perform beyond the limits that constrain so many others.



How swiftly a boat sails, how well she handles, and how she weathers the sea are the result of her design. At Caliber, efforts at the drawing board have produced the ideal underbody configuration for Long Range Cruising, but not at the cost of maneuverability or speed.

A modified fin keel with skeg-hung rudder makes a Caliber exceptionally responsive and quick. And she has outstanding directional stability, which enables her to keep a true course, even through pounding seas. Together, these characteristics add up to cruising performance unmatched by a racing fin or full-keel design.

Special features enhance your safety at sea.

Caliber hulls are built for outstanding resistance to collisions, with extra layers of solid fiberglass at potential impact points. In case of damage to the bow or rudder, a Watertight Collision Bulkhead and a Rudder Dam are designed to minimize flooding. The keel is not only of a one piece integral construction, but it?s also double-sealed for an added layer against grounding damage.

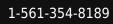
Disclaimer

The company offers the details of this vessel in good faith but cannot guarantee or warrant the accuracy of this information nor warrant the condition of the vessel. A buyer should instruct his agents, or his surveyors, to investigate such details as the buyer desires validated. This vessel is offered subject to prior sale, price change or withdrawal without notice.















































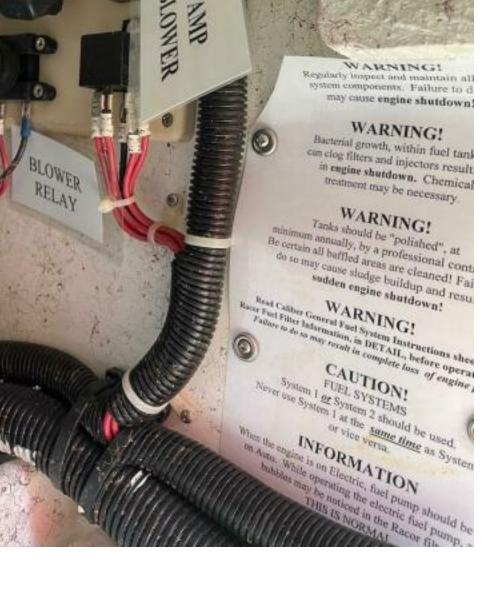






ASSEN ALES

disk-RDIANS GILLIN














































2VIC





























