



35' (10.67m) 1966 Hinckley Portsmouth United States

OVERVIEW

Manufacturer:
Engines:
Engine Model:
Engine HP:
Beam:
Max Draft:
Water:

1 Westerbeke 35B FWC 35 9' 6" 4' 9" 70 G (264 L)

Hinckley

Hull Material: Cruise Speed: Max Speed: Cabins/Heads: Fuel Type: Fuel:

Fiberglass 6 Knots 7.5 Knots 2 / 1 Diesel 30 G (113 L)



\$79,000





Data Sheet

Category: Schooner Condition: Used Model Year: 1966 Beam: 9'6'' (2.74m) Max Draft: 4' 9'' (1.22m) (0.00m) LOA: 35' (10.67m) (0.00m) Cabins: 2 Sleeps: 6 Heads: 1 Maximum Speed: 7.5 Knots Cruise Speed: 6 Knots Fuel Type: Diesel Hull Material: Fiberglass Air Conditioning: Yes tonnes Fuel Tank: 30 gal (113 liters) Fresh Water: 70 gal (264 liters) Holding Tank: 30 gal MCA Certified: No Builder: Hinckley Exterior Color: Flag Blue Stock #: 6fa7a3c7-53d2ee11-9078-000d3a330e57

Engines/Generators

Engine 1

Westerbeke 35B FWC Inboard 35HP Fuel: Diesel Year: 1993

Summary/Description

ACCOMMODATIONS / WALKTHROUGH

Step aboard and enter the welcoming cockpit before descending below deck. Experience a seamless transition from the galley to the main salon, perfect for entertaining or relaxation. To the port side, enjoy the convenience of a full head, while ample storage awaits to starboard the hanging closet. At the bow, discover the sanctuary of the owner's cabin for restful nights and rejuvenating mornings. Immerse yourself in the epitome of comfort and elegance onboard, where every detail is meticulously designed to enhance your experience.

SALON

Enter the Salon and immerse yourself in its classic elegance of Herreshoff white and teak accents. The bench-style seating converts into four single berths, ensuring versatility and comfort for guests. With the interior cushions being finished in Ultrasuede. Enjoy the serene ambiance created by the white, blue, and red curtains that complement the fireplace face with custom tiles. Uncover the hideaway table, effortlessly transforming the space into a charming dining area for intimate gatherings. With strategic storage solutions seamlessly integrated throughout, this multi-purpose salon combines practicality with sophistication, enhancing your onboard experience to a new level.

GALLEY

Located aft, directly below, the galley features a stainless-steel Force 10 three-burner stove and oven on the port side. Adjacent to it, you'll find the sink, conveniently positioned for meal preparation and cleanup. On the starboard side, a stainless-steel ice box. With additional storage available on both port and starboard sides, every kitchen essential has its designated place, enhancing efficiency and organization onboard.

MASTER STATEROOM AND HEAD

Experience privacy and comfort in the double V-berth, complete with a solid door ensuring uninterrupted relaxation. Located aft of the stateroom to the port side, discover the head, offering modern amenities for your convenience. On the starboard side, indulge in deep hanging storage, providing ample space to keep your belongings organized and easily accessible.

GUEST STATEROOM

Within the main salon, versatility meets comfort as the sitting area seamlessly transforms into four single berths, offering both upper and lower accommodations. Whether you're lounging during the day or retiring for the night, this adaptable space ensures that every guest enjoys a restful and rejuvenating experience. Enjoy the flexibility of this innovative design, maximizing both relaxation and functionality aboard your vessel.

NAVIGATION AND ELECTRONICS

- Raymarine RL 72 CRC intergrated Chartplotter/GPS/Color Radar intergrated with Autopilot
- Autohelm 600000 Autopilot (2006), cockpit with remote
- Icom IC M502 VHF Radio (Nav Station) with rekote handset in cockpit
- Datamarine Corinthian II LX360 Wind Machine Windspeed & Direction (1992)
- Datamarine Corinthian II S400 DL Depth sounder (1992)
- Datamarine Corinthian II S 100KLII Speed Indicator & Log
- Kevin White Constellation compass pedestal mounted

ENGINE AND MECHANICAL EQUIPMENT

- Westerbeke 358 FWC 35-hp marine diesel engine
- Racor fuel filter

- Stainless steel shaft with shaft spurs
- Self-steering device is included and ready to install
- Engine instruments include: RPMs, volts, water temp, oil pressure, and boat speed
- 12-volt bilge pumps
- Whale manual bilge pump
- Marine hot water heater with 110-volt and heat exchanger coil
- Water pressure pump
- Exhaust blower

ELECTRICAL EQUIPMENT

- One 950-amp/hr start battery
- Two 950-amp/hr ea. Lighting batteries
- 12-volt engine alternator
- 12-volt outlet below and in the cockpit
- The 12-volt DC system has batteries charges by an engine alternator and three-stage regulator.
- 110-volt AC shore power system with shore power cord
- La Marche battery Charger
- Three 110V AC outlets below
- Bass distribution panel

DECK AND HULL

- Flag Blue Awlgrip topsides
- Gold cove stripe
- Green Bottom
- · House and deck smooth areas are white Imron paint with Buff nonskid
- Varnished teak exterior trim

COCKPIT

- Cockpit doger-2015
- Cockpit cushions
- Teak cockpit slat grate
- Varnished teak cockpit table
- 12-volt outlet in the cockpit
- Edson pedestal steering station
- Varnished teak destroyer-type wheel steering
- Stainless steel pedestal guard
- Varnished teak cup holder-mounts on pedestal guard

ADDITIONAL EQUIPMENT

Sailing and rigging:

- Singler spreader aluminum main mast (1998) and Mizzen mast (both Awlgripped White)
- Manual Selden furling attachment is added to the aft side of main mast
- 1x19 stainless steel standing rigging (1992/3) to swages terminals and turn buckle
- Running rigging and blocks
- Selden RA main furling and reefing systems
- Harken jib furling and reefing system
- Spinnaker halyard
- Spreader lights

SAILS:

- 2008 Main full batten
- 2008 Mizzen
- 2008 Genoa
- 140% Bi-radial furling genoa (1993) Tri color blue
- Cruising Spinnaker w/spinnaker sock (1993) Tri color blue
- Radial Staysail-1.5 oz mizzen staysail with cover (1993) Tri color blue

OTHER:

- Muir VRC electric windlass (1992) with deck switch
- 25# SS Plow Anchor in custom Hinckley bow roller
- Anchor Rode
- Custom teak locker covers
- Deck flood lights 2 each main & mizzen, spreader mounted
- Life jackets
- Fire extinguishers
- 2 10# propane tanks
- Horn- mounted on mizzen
- Trilense Radar Reflector mounted in main mast
- Masthead tri-color/anchor light
- Navigation lights
- Cabin lights and cabin fans
- Stainless steel boarding ladder
- Fenders with covers & dock lines
- Custom aluminum holding tank, with electric gauge and macerator-allows pump out
- Stainless cowl vents and custom varnished teak daurade boxes


REMARKS


Renowned for her versatility, enduring strength, and timeless design, she stands as the epitome of maritime excellence. Whether you're embarking on a leisurely coastal cruise, seeking a weekend retreat, or craving the excitement of summer racing, she effortlessly adapts to fulfill every adventure. With her exceptional capabilities and steadfast reliability, she truly encompasses the essence of a vessel that can excel in any maritime endeavor.















Keith Perfect keith.perfect@northropandjohnson.com

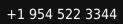





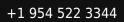
Keith Perfect keith.perfect@northropandjohnson.com















+1 954 522 3344



Keith Perfect keith.perfect@northropandjohnson.com



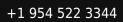






Keith Perfect keith.perfect@northropandjohnson.com









+1 954 522 3344

