



Luka

53' (16.15m) 2023 Scout 530LXF Isle of Palms South Carolina United States

Scout

OVERVIEW

Manufacturer: Engines: Engine Model: Engine HP: Beam: Max Draft: Water:

4 Mercury V600XXL PF 600 14' 8" 2' 7" 100 G (378.54 L) Hull Material: Cruise Speed: Max Speed: Cabins/Heads: Fuel Type: Fuel:

Composite 45 Knots 60 Knots 1 / 1 Gas/Petrol 875 G (3312.23 L)



\$2,890,000





Data Sheet

Category: Center Consoles Condition: Used Model Year: 2023 Beam: 14'8'' (4.47m) Max Draft: 2' 7'' (0.79m) LOA: 53' (16.15m) Cabins: 1 Convertibles: 1 Double Berths: 1 Queen Berths: 1 Heads: 1 Maximum Speed: 60 Knots Cruise Speed: 45 Knots Fuel Type: Gas/Petrol Hull Material: Composite Hull Shape: Deep Vee Hull Warranty: 10 years Dry Weight: 27980 lbs Fuel Tank: 875 gal (3312.23 liters) Fresh Water: 100 gal (378.54 liters) Holding Tank: 40 gal (151.42 liters) HIN/IMO: SLPAW272F223

Engines/Generators

Engine 1

Mercury V600XXL PF Outboard 4 Stroke 600HP 447.42KW Fuel: Gas/Petrol Hours: 104

Engine 2

Mercury V600XXL PF Outboard 4 Stroke 600HP 447.42KW Fuel: Gas/Petrol Hours: 104

Engine 3

Mercury V600XXL PF Outboard 4 Stroke 600HP 447.42KW Fuel: Gas/Petrol Hours: 104

Engine 4

Mercury V600XXL PF Outboard 4 Stroke 600HP 447.42KW Fuel: Gas/Petrol Hours: 104



Summary/Description

The flagship model...the 530 LXF is meticulously crafted with cutting-edge Carbon Epoxy Construction (Carbon Fiber/E-Glass is the main material used in the Epoxy Infusion process) and the highest-performing dual Scout Stepped Hull Technology, while simultaneously pairing it with the finest sophistic

MANUFACTURER WARRANTY UNTIL 2033 - Kept on a Sea Pen (a \$95K value) which can be negotiated into the sale.

Price Reduction as of 4/12/24

The flagship model...the 530 LXF is meticulously crafted with cutting-edge Carbon Epoxy Construction (Carbon Fiber/E-Glass is the main material used in the Epoxy Infusion process) and the highest-performing dual Scout Stepped Hull Technology, while simultaneously pairing it with the finest sophisticated blend of appointments and technologies.

Packed with unique features like the dual port and starboard hydraulic beach platforms creating an extended cockpit entertainment area, and a cabin down below with a master stateroom, convertible sofa-2-berth entertainment/sleeping area, aft berth, galley, separate head and separate shower... all with the most luxurious appointments ever found in this size.

Walk Through

Hull

The Epoxy-Infused hull using Carbon Fiber/E-Glass provides improved superior structural stability, strength and a Class-A finish, creating unsurpassed performance.

Articulating Rocket Launchers w/ Sunshade

With the touch of a button, you can electronically raise or lower the hardtop mounted rocket launchers. When the SureShade retractable awning is deployed, the rocket launchers will also lower electronically. Having the rocket launchers articulate not only provides an added unique feature to the boat, but also helps with ease of loading/unloading rods.

Digital Helm

Control on-board systems with the touch of a screen. Garmin screens encased in glass bezels provide the technological touch you've come to expect, as well as the seamless, modern styling they represent. The Garmin GRID (Garmin Remote Interface Device) is a control pad with mouse that allows you to access and control all Garmin screens aboard the 530.

Seakeeper Gyro Stabilizer System

Fully integrated into the 530 LXF, your standard Seakeeper 6 Gyro Stabilizer will provide you incredible comfort out on the water. Spin it up, and enjoy stability in the open seas as if you were on solid ground.

Dual Hydraulic Beach Platform

Dual electronically-actuated hydraulic beach platforms on the port/starboard side provide safe and easy access while boarding, de-boarding, and the ideal launch pad for water sports activities. When deployed, they create 17' 10" of beam deck, ideal for entertaining with 150 sq. ft. of cockpit space, or when raised, 105 sq. ft. of fishing space. In addition to



that, we have dual aft cockpit transom doors that fold out of the way, making navigating the stern a breeze.

Luxurious Interior

The appointments down below are unmatched in a model this size. You'll feel like you're stepping into a private jet, or a luxury home. Private master stateroom, convertible sofa-to-berth, private aft berth, enclosed separate shower, enclosed separate head, galley and hanging closet...and plenty of other hidden storage.

Standard Features

- Full 360 Degree Bolster Cushions
- Adjustable Captain's Heated Helm Chair
- Helm Area Seating for 7
- LED Lighted Storage Boxes
- LED Lighted Service Areas
- (8) Pull Up Flush Mount Cleats
- S.S. Flush Mount Gunnel Rod Holders
- Phender Fender System Pro Sets: (6) Receivers & (6) Pins
- Forward Sun Lounge and Dry Box
- Forward Port & Stbd Glove Boxes
- Glass Helm Enclosure
- Port & Stbd Aft Beach Platforms Creating 17'6" Beam Deck
- Aft Under Deck Systems Room
- Port & Stbd Aft Fish Boxes
- Split Aft Transom Baitwells w/ Aerators
- Transom Access Door on Both Sides
- Full Beam-to-Beam Transom Walk Thru Platform
- Herculan Synthetic Teak Helm, Bow Tables, Bow Area, Beach & Transom Platforms, Cockpit Area
- Cockpit Island w/ Forward Facing Bench Seating
- Cockpit Island w/ Aft Facing Bar Stools
- Cockpit Island w/ Cooler, Sink, Cutting Board
- Cockpit Island w/ Electric Grill
- Cockpit Island w/ Drawer Refrigerator
- Aft Facing Stadium Seating for 3 People
- Under Seat Storage Area Stbd Side for Dive Tanks, Gear and/or Survival Raft
- Under Seat Dedicated Area for Included Safety Gear Port Side
- Lockable In-Deck Rod Storage
- (7) Vertical Rod Holders Along Transom
- Electric Reel Plugs
- Bow Camera
- Bow Pop-Up Ambient Lighting
- Fischer Panda 15kW Generator
- Anchor & Windlass w/ Fresh Water Washdown Hose
- Lewmar Windlass w/ Bow & Helm Controls
- 44 lb. Delta S.S. Anchor
- Twin Bow Electronically Actuated Tables
- Battery Chargers
- Water Heater (11 gal)
- Windshield Wiper & Wash
- Retractable Fresh & Raw Water Hose
- Air Conditioning / Heat Unit for Cabin (16,000 BTU Dedicated)



- Air Conditioning / Heat Unit for Helm Area (16,000 BTU Dedicated)
- 80 Gal Diesel Tank for Generator
- Microwave Oven
- Two-Burner Electric Stovetop
- Black Water Holding Tank w/ Overboard Discharge
- Grey Water Holding Tank w/ Overboard Discharge
- Apple TV Equipped
- Sliding Helm Glass Side Windows
- Dual Aft Baitwells w/ Separate Lids
- Heated Helm Seats & Seat Backs Port & Stbd
- Proportional 24V Bow Thruster
- Seakeeper 6 Gyro Stabilizer System
- (2) 50 Amp Glendinning 35' Shore Power Cord Reel Hull
- Carbon Fiber Epoxy-Infused Full Core Double Stepped Efficiency Hull
- Carbon Fiber Epoxy-Infused Stringer Grid System
- Infused Fiberglass Deck
- Recessed S.S. Coaming Hand Rail
- Zipwake Trim Control System
- Seachest Raw Water Management System
- Self Bailing Deck Topside Electronics
- CZONE Digital Switching
- Fusion Head Unit w/ Bluetooth Capability
- Forward Bow Stereo Control Remote
- JL Audio Speakers (12)
- JL Audio 10" Subwoofers (4)
- JL Audio Amplifiers (3)
- Garmin 24" MFD in Helm
- Garmin 12" MFD in Overhead Helm
- Garmin 8617 MFD Behind Port Mezzanine Seat Cabin
- Cabin / Salon Mounted Garmin MFD
- (2) 32" LED TVs
- Drawer Refrigerator
- Built-in Wine Cooler Refrigerator
- Drawer Freezer w/ Internal Ice Maker
- · Galley Sink Enclosed Shower Room w/ Door & Skylight
- Enclosed Head Room w/ Door & Skylight
- Overhead Salon Skylight w/ Automatic Shade
- Queen Stateroom
- Overhead Window and Forward Stateroom window w/ Electric Shade
- Enclosed Double Berth Aft
- Rod Storage Under Queen Bed
- Electronically Actuated Pedestal Dining Table
- Dining Table Couch Converts to Single Bed
- Hanging Closet

Factory Options

- Custom Metallic Dark Gray Color
- Custom Paint Underside of Hardtop to match hull color
- Garmin 8624 Display (portside)

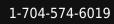


- Garmin B175K/B175H Transducers/GSD 25 Sounder
- GMR 424 XHD2 Marine Radar
- Garmin 315 VHF Radio
- FLIR M232 Pan & Tilt
- Deluxe Stereo Upgrade includes: ALL painted LUXE speakers, (1) additional 10" sub, (2) additional 8.8 speakers, 2 additional amps. System professionally tuned for maximum sound performance.
- Grigio Cushion Package (Decking, Seadek & canvas in gray where applicable)
- Forward Deck Shade canvas
- Forward Sun Protection cover
- Aft Cockpit Cover
- Inclement weather side enclosure
- · Grigio Nero upgraded interior cabinetry and flooring package
- Second row seating setup with forward facing couch (summer kitchen with barstools in cockpit)
- Eskimo 540 Fish Ice Machine
- Seekeeper 6 Gyro stabilizer system
- 6 LED Lumishore underwater lights (SMX 53) (2 on transom, 2 on each step)
- Custom painted FLIR Scout White
- Custom painted Radar Scout White
- Retractable Rocket Launchers
- Retractable glass sunroof in hardtop
- Sure Shade Aft
- Gussi Steering Wheel
- (2) Lumitec light bars
- Phone to Garmin via HDMI
- GOST Security System (Nav-Tracker 1.0)
- Boarding ladder receivers both sides
- Port Baitwell trash can conversion (removable)
- Stem Anchor with dedicated storage under bilge lid
- Cabin mounted mini safe





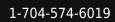











































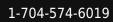

































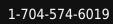








































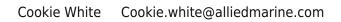












1-704-574-6019







