





# **OBSESSION**

93' (28.35m) 2018 Viking Enclosed Flybridge Stuart Florida United States



Manufacturer: Viking

Engines: **Hull Material: Fiberglass** 2 MTU Engine Model: Cruise Speed: 19 Knots 12V2000 M96L Engine HP: Max Speed: 23 Knots 1945 Beam: 24' 4" Cabins/Heads: 5/7 Max Draft: 5' 11" Fuel Type: Diesel

Water: 499 G (1888.92 L) Fuel: 3150 G (11924.04 L)



\$6,900,000



Jeff Stanley jeff@gilmanyachts.com

1-954-249-0360



# **Data Sheet**

Category: Motor Yachts

Condition: Used Model Year: 2018

Documented Year: 2017 Beam: 24'4" (7.42m) Max Draft: 5' 11" (1.80m) Min Draft: 5' 10" (1.78m)

LOA: 93' (28.35m) LWL: 81' 10" (24.94m)

Cabins: 5 Sleeps: 10 Heads: 7 Crew Cabins: 2

Captain's Quarters: Yes

Crew Sleeps: 3

Maximum Speed: 23 Knots Cruise Speed: 19 Knots Fuel Type: Diesel

Hull Material: Fiberglass Hull Shape: Planing Hull Finish: Awlgrip Air Conditioning: Yes Gross Tonnage: 185

lbs

Dry Weight: 212000 lbs

SeaKeeper: Yes Bow Thruster: Yes Stern Thruster: Yes

Fuel Tank: 3150 gal (11924.04 liters) Fresh Water: 499 gal (1888.92 liters) Holding Tank: 330 gal (1249.19 liters)

Builder: Viking

Designer: Viking Yachts

Interior Designer: Viking Yachts

HIN/IMO: VKY93801I718

# **Engines/Generators**

# **Engine 1**

MTU

12V2000 M96L

Inboard 1945HP 1450.39KW Fuel: Diesel Hours: 610

Hours Date: 03-09-2023

Location: Port

# **Generator 1**

Kohler 55KW Hours: 738

Hours Date: 03/09/2023

# **Engine 2**

MTU

12V2000 M96L

Inboard 1945HP 1450.39KW Fuel: Diesel Hours: 609

Hours Date: 03-09-2023 Location: Starboard

# **Generator 2**

Kohler 55KW Hours: 753

Hours Date: 03/09/2023



# **Summary/Description**

Reduced by \$500,000! Built as Viking's Flagship Motor Yacht (ex: Bookends), OBSESSION is a rare find! She boasts 1945hp MTU's (still under warranty), a Seakeeper 35 Gyro, hydraulic swim platform, garage, hydraulic side deck balcony and 5 luxurious staterooms including a private king size Master.

# Walkthrough

Boarding **OBSESSION** is via either two port side boarding gates: one starboard side or via the swim platform from a floating dock.

The aft deck is very spacious with fixed and loose seating, a walk behind bar, full overhang and teak decks. Open tread steps lead to the boat deck.

The salon is accessed via a sliding door. Inside are interior steps to the Skylounge and cabinets to starboard and a C-shaped sectional to port.

Forward is an eight place dining table with cabinets outboard to port. To starboard are full height sliding doors and a hydraulic opening balcony in the hull side.

Next forward are steps to the private Master suite and to port the large "Country Kitchen" with seating forward and a Day Head to starboard.

Further forward to starboard are steps to the guest cabin area including a large ensuite VIP forward, a starboard side upper/lower cabin, a port side queen berth ensuite cabin, a twin lower berth cabin and a head shared by the two starboard side twin cabins. Also in the companionway is a laundry center.

The Skylounge is reached by nine open tread steps from the salon. The centerline helm has companion Stidd double bench seats port and starboard.

Also in the Skylounge is an L-shaped upholstered settee with a high low table, an entertainment center to starboard followed by a Day Head.

The Boat Deck has a walk behind bar with 4 stools, loose deck furniture and a table with steps to the Aft Deck.

The Crew area has steps behind the Flybridge stairs for access. There is a starboard side bunk room, a centered shared head and shower and a port side extra wide single berth with a small seating area outside the cabin.

The engine room is aft with an emergency exit aft through to garage.

#### Salon

The Salon is very open with plenty of ambient lighting from the large side and aft windows. The sliding Trend entry door has two panels that slide open to give an extra wide entryway. Immediately to starboard upon entering are open steps to the Skylounge.

Next forward are a series of cabinets including dedicated stemware in Lucite cut-outs, three drawers and the yacht's entertainment center including a Bose receiver, Samsung Blue Ray player, Direct TV HD DVR, a URC network controller and a Luxul router and wireless controller plus a Direct TV HD receiver. For the Aft Deck. The 65" Samsung TV and sound bar raises from the central cabinet behind the glass storage. Furthest forward is a U-Line glass front wine cooler.



To port is a large light blue leather C-shaped sofa with storage below. Each corner has a high gloss wooden table with storage within that lifts mechanically. Electric Ocean Air blinds cover the side windows with sconce lights between each window. Above is a decorative fabric valance with soffit style A/C delivery in the walnut joinery. A stone and stainless end table and matching coffee table lie in front of the sofa. A custom opaque shade is on the large aft sliding door area.

The sole of this area is Avalon Acacia Cocoa plank flooring. Above are 18 LED lights and a smoke/fire alarm sensor.

# **Dining Salon**

Forward and open to the salon is the dining area. The high gloss table with inset stainless steel trim has a fixed wood base. The low back upholstered chairs allow dining for eight persons. Above the table is a slightly raised soffit with eight LED lights. Forward is an upholstered section of the forward bulkhead with the owner's artwork. To port is a series of six cabinet doors containing the yacht's dishes and cutlery.

To starboard is a very unique feature of this Viking 93. Two DUAL panel floor to ceiling glass doors slide open to the side deck. An Opacmare folding balcony opens to expand the area dramatically.

The wood sole of the salon continues forward through the dining area. Above are 12 LED lights, two of which are dedicated to the aft work.

Just forward to starboard are the steps to the private Master cabin.

Next forward to starboard is the main deck Day Head. The Day Head has a two door vanity with a Ceasarstone top with a Kohler china sink mounted above. A wood trimmed mirror is above the sink.

A Headhunter toilet is set upon the wood sole continued forward from the salon

Large side windows are covered with electric Oceanair shades.

# Galley

Full beam and located forward with ample ambient lighting, the Galley will be a focal point of any cruise. Plenty of seating in the dinette for 5-6 with four addition bar stools at the aft facing two level breakfast bar.

#### Features include:

- Avalon Pinnacle series Acacia Cocoa flooring
- Two level dining bar
- (4) fixed bar stools in Cora Outdoor Greyhound with double welt in Cora Outdoor icing
- Countertops in Ceasarstone Statuario Nuvo with flat polished edge
- Miele surface mount four-burner induction stovetop
- Miele stainless steel oven
- Full size upright Sub-Zero refrigerator, two doors with freezer drawer
- Miele stainless steel microwave
- Exhaust fan with exterior ventilation
- Badger garbage disposal
- Double under-mount stainless steel sink with satin nickel faucet
- Dishwasher, drawer type Fisher-Paykel with a walnut front
- Side entry door, port side
- Dimmable LED overhead recessed lighting
- Forward dinette table in walnut high gloss with stainless steel pedestal
- 32" Flat screen TV in custom corner cabinet



- · Automatic Oceanair blinds on forward windshield
- Custom Paul Bright plexi dishware cabinet storage
- Abundant pantry storage
- Kenmore trash compactor with walnut front
- Scotsman clear ice ice maker behind walnut door
- (6) light soffit over bar
- Decorative glass brick backsplashes
- (12) Walnut drawers
- (7) walnut cabinet doors
- (10) overhead LED lights
- Smoke/fire alarm
- (2) stereo speakers

#### **Master Stateroom**

Accessed from nine lighted steps with a door at the bottom landing, the Master cabin is both private and elegant. A full king island berth is off the aft bulkhead. Each side has a three drawer nightstand and a two bulb sconce light mounted above the upholstered head board. There are two drawers below the berth. Aft to starboard is a large walk-in wardrobe with a digital safe, HD SAT TV DVR, a Samsung Blue Ray player and plenty of hanging space.

To starboard going forward is a two person desk/breakfast nook below a large hull side window with auto Oceanair shades. Forward are three large storage drawers with a high gloss wood top.

To port is a series of four drawers and a cabinet with a high gloss wood top followed by a hinged top vanity with six drawers and an upholstered stool. Above is a large matching hull side window with Oceanair electric shaded.

Inboard is access to the cabins ensuite head.

Other features include:

- Viking Slumber #8 mattress with guilted designer bedspread, pillow shams, décor pillow
- 65" Samsung flat screen TV
- LED overhead recessed lighting, 18 fixtures plus two reading lights
- Heavy duty carpet Fabrica Athen Victoria with heavy padding
- Large tray ceiling
- Digital A/C control

#### Master Head

The owner head access via the port side of the berth has a 7' vanity with nine drawers and four cabinet doors and twin Kohler under-mount sinks. Above are five mirrored medicine cabinet doors.

The stall shower has a clear glass hinged door and clear glass side light. The fixture is wall mounted and handheld with a shelf outboard. The toilet is Headhunter model.

Other features include:

- Vanity in Ceasarstone Emperadoro with flat polished edges
- Flooring is bordered Ceasarstone Urban Safari followed by Ceasarstone Statuario Nuvo and Ceasarstone Emperadoro
- Oceanair sky venetian blinds



- Towel bar and rings in polished chrome
- Linen storage
- Custom wallpaper
- (8) overhead lights
- A/C vent
- Exhaust fan
- · Mirrored ceiling

# **Companionway Forward**

From the starboard side of the galley are eight curved carpeted steps with step lights leading to the main accommodation area. At the bottom of the steps is a stainless steel Miele washer and dryer behind a walnut door. Forward is the VIP and an upper/lower room to starboard. Further aft is a shared head and a twin lower berth cabin. Next aft and opposite to port is a queen berth cabin with an ensuite head.

Other features of this area include:

- Awlgrip bilge areas with access hatches and lighting
- Central Vac unit connections with accessories
- Carpet heavy duty Fabrica Athena Victoria with heavy duty padding
- Linen storage
- LED overhead recessed lighting
- Custom designer wallpaper

# Forward VIP Stateroom

All the way forward is a raised queen size berth with four drawers below. Hull side carpeted steps give easy access. Built-in nightstands are to port and starboard. The padded headboard has a backlit etched glass sea scene flanked by twin wall mounted receding lights. Aft to both port and starboard are two door auto lit hanging lockers with two drawers below. Port and starboard deadlights add lots of neutral light. The aft bulkhead has a 32" Samsung TV and access to the ensuite head.

Other features include:

- Mattress Viking Slumber #6
- · Large foredeck skylight with hatch and Oceanair Skysol honeycomb blackout beige shade
- Headboard Nuance Nickel Channel glass
- Designer comforter with pillow shams
- Fusion AM/FM/CD/DVD player
- LED lighting overhead, (6)
- Walnut storage cabinet, port and starboard side of bed
- Fabrica carpeted sole
- Stereo speaker
- Smoke/fire alarm sensor
- Digital A/C control

# **Forward VIP Head**

Aft to port in the suite is a head with three cabinet doors and two drawers in the walnut vanity with a Kohler undermount sink above. A three panel mirrored medicine cabinet is above.

The toilet is a Headhunter model. The stall shower has a clear glass hinged door, a seat, a shelf, an opening stainless



steel porthole with Oceanair blinds and a wall mounted or hand held fixture.

#### Other features include:

- Tower bar and rings in polished
- Vanity top in Ceasarstone Emperadoro
- Custom floor in Ceasarstone Statuario Nuvo
- Custom designer wallpapers
- Shower floor in Ceasarstone Statuario Nuvo
- Mirrored ceiling
- Walnut door linen locker
- A/C vent
- (5) LED overhead lights
- Exhaust fan

### **Guest Stateroom - Starboard Forward**

Next aft to starboard is a twin berth over/under cabin on the outboard hull side. The upper berth has an opening stainless steel porthole with a blackout cover.

Next inboard forward is a half-height auto lit hanging locker with two drawers below. Aft is a chest of four drawers. Above is a 22" Samsung TV.

#### Additional features include:

- Viking Slumber mattress
- (4) LED recessed overhead lights
- Custom designer wallpaper
- Fabrica carpet
- Direct TV HD receiver
- Fusion AM/FM/CD/DVD player
- (2) stereo speakers
- Digital A/C control
- Fire/smoke sensor

### **Shared Aft Head**

The starboard side guest head has a two door walnut vanity with a Kohler under-mount sink and a mirrored door medicine cabinet above. The toilet is a Headhunter model. The stall shower has a clear glass hinged door, a seat, a shelf, a tiled sole, an opening stainless steel porthole with Oceanair blinds and a wall mounted or handheld fixture.

- Towel bar and rings in polished chrome
- Vanity top in Ceasarstone Statuario Nuvo
- Flooring in Ceasarstone Statuario Nuvo
- Shower flooring in Ceasarstone Statuario Nuvo
- Custom designer wallpaper
- Mirrored ceiling
- (4) overhead LED lights
- Exhaust fan
- A/C outlet
- (2) doors one into centerline companionway and one into the twin berth stateroom aft



# **Guest Stateroom - Starboard Aft**

Entered from the forward end there are two twin lower berths off the aft bulkhead. A three drawer nightstand is between. An upholstered headboard spans the two berths with a reading light above. Each berth is hinged for storage below.

Forward is a door into the shared head. Further outboard is a double door auto lit hanging locker with two large drawers below.

#### Additional features include:

- Viking Slumber mattress
- · Designer comforters and pillow sham
- 22" Samsung flat screen TV on forward bulkhead
- Custom designer wallpaper
- Direct TV HD receiver
- Fusion AM/FM/CD/DVD player
- Overhead LED lights
- Fabrica carpeted sole
- Digital A/C control
- Smoke/fire sensor

# Port VIP Stateroom

Entered from the forward end a walk-around queen berth is on the aft bulkhead. The upholstered headboard is full beam over the two three drawer walnut nightstands. There are two drawers under the berth as well as additional storage under the hinged berth. Outboard is a shelf with storage within and a porthole above. Further forward is a two door auto lit hanging locker with two drawers below. Forward is access to the ensuite head.

#### Additional features include:

- Viking Slumber #6 mattress
- Designer comforter and pillow shams
- 22" Samsung flat screen TV on the forward bulkhead
- Private access to ensuite head
- Custom designer wallpaper
- Digital A/C control
- Fabrica carpet
- (2) stereo speakers
- Opening porthole with black out cover
- Fusion stereo with AM/FM/CD/DVD player
- Direct TV HD receiver
- · Soffit overhead with reading light
- Smoke/fire sensor

#### Port VIP Stateroom Head

Located within the port side guest cabin is an ensuite head with a two door walnut vanity with a Kohler under-mount sink and a single door mirrored medicine cabinet above.

The toilet is a Headhunter model. The stall shower has a clear glass hinged door, a seat, shelf, a handheld or wall mounted fixture, a light and an exhaust fan.



#### Additional features include:

- Towel bar and rings in polished chrome
- Vanity top in Ceasarstone Statuario Nuvo
- Custom floor in Ceasarstone Statuario Nuvo
- Shower floor in Ceasarstone Statuario Nuvo
- Custom designer wallpaper
- Mirrored ceiling (4) overhead lights
- A/C vents

# **Skylounge**

Reached via nine open tread steps from the aft end of the salon the skylounge is considered very large for a 93' vessel.

The helm area is centerline forward. Aft to port is an L-shaped upholstered sectional with abundant storage below. Lying in front is a high gloss walnut hi-lo table.

To starboard is a series of five walnut cabinets and five drawers. From this area a Samsung 40" TV raises and lowers. Within the cabinet is a Fusion AM/FM/CD/DVD player. Next aft is the skylounge Day Head.

Opposite the Day Head is an aft facing bar with three fixed wood pedestal stools. The aft window retracts to allow the bar attendant on the boat deck bar to serve the inside bar.

The two pane door, bi-folds effectively opening up the entire aft bulkhead.

Also in the skylounge are the following features:

- Large opening glass sky roof
- Oceanair blinds, Skyvenetian Alloy material
- Custom Flybridge window treatment
- Bose sound bar for TV
- Digital A/C controls

# **Skylounge Day Head**

Compact but very useful, the skylounge Day Head has a two door walnut vanity, a stainless steel under-mount sink, blinds on the house side window and Headhunter toilet.

Other features include:

- Ceasarstone flooring, Emperadoro Statuario Nuvo
- Ceasarstone vanity top, Emperadoro
- Overhead lighting
- Towel bar and rings in brushed nickel
- Exhaust fan
- A/C vent

# **Electronics & Navigation Equipment**

- (2) Garmin GPSMAP 8617 17" multifunction display, port and starboard
- Garmin FPSMAP 8622 22" multifunction display, center
- Garmin 2526 x HD2 25kW radar with 6' array
- Garmin GSD-26 Chirp video sounder with 1Kw wide beam transducer



- Garmin GXM 53 weather antenna
- Garmin AIS-600 AIS transponder
- NMEA 2000 network components
- Garmin Wi-Fi adapter for BlueChart
- Furuno RD33 data organizer
- Garmin GHP Reactor steer-by-wire autopilot
- (2) ICOM M-605 VHF radios
- Fusion MS-ACSXV Sirius XM tuner
- KVH Tracphone V7-IP with router and wireless access point
- · Panasonic two-line cordless phone system
- AIDEAN Networks AN-2000 Marine Wi-Fi
- Mofi cellular 4G LTE router
- (7) Gost PM-Mini IR Ball cameras
- FLIR M625h dual payload thermal/low light with Garmin view
- ACR-RCL 300A spotlight
- KVH HD7 TracVision SAT TV with Tri Americas 2 MD and separate DirecTV receiver at each TV
- Apple TV all locations
- Gost GNT 3.0 VMS with NavTracker
- MTU 6" LED engine monitor
- MTU single lever engine controls
- Start/stop, parallel switches
- Integrated SidePower bow/stern thruster controls
- SidePower stabilizer panel
- Seakeeper gyro control
- Fusion stereo remote
- · FLIR infrared camera controls
- Wiper controls
- SeaFire control panel
- Ritchie 8" magnetic compass
- MTU joystick control with Dynamic positioning
- 12" PowerPlex alarm/status/tank touch screen monitor
- (2) drawers at helm
- · Stidd helm chair
- Port and starboard Stidd two person companion seats with footrests
- Windshield defogger
- Pinnacle Acacia Cocoa flooring at helm area
- · Remote panel for watermaker

# Flybridge Aft Deck

Partially shaded by a Flybridge overhang, the Flybridge aft has a teak sole, walk behind bar with stone two level top with a Kenyon electric grill under a hinged top, a corner cabinet with an under-mount stainless steel sink and four upholstered swivel bar stools with a back rests facing forward.

### Features include:

- Aft bridge deck free standing Rattan seating outdoor Jasper with welt in distressed Outdoor Stone
- Enlarged radar mast with wings for SAT domes
- 6 person Revere life raft
- 6' open array 96 mile Garmin radar scanner
- (5) Custom DRSA LED soft white mast up lighting



- · Painted SAT domes
- Stairs to aft deck with railing and hinged cover
- (3) stainless steel sunshade poles with removable canvas shades
- · Isotherm stainless steel bar fridge
- (2) Bose speakers
- Overhead LED strip lighting
- (4) spreader lights

#### **Bow Area & Foredeck**

- Bow seating area with new cushions with cover
- · Forward sunpad with new cushions with cover
- · Removable sunshade with carbon fiber poles over seating area
- Starboard side refrigerated locker in top loading cabinet
- · Port side sink in top loading cabinet
- Port side storage locker
- Stowage area for sunpads
- · Teak decking
- · Fusion stereo control head
- Custom Joana Balcazar pillows
- Bow flag pole
- Raised bulwarks with raised bow cleats
- · Dual access to chain locker
- · Hidden Lewmar windlass under a two door hatch
- Stainless steel anchor chute
- Stainless steel Bruce claw anchor
- 300' chain rode
- Stainless steel bow railing
- · Port and starboard built-in dunnage boxes forward and aft
- Bose stereo speakers
- Pop-up lights at bow seat
- 8" stainless steel cup holders at seating
- Forward VIP skylight with center escape hatch

#### Side Decks

- Wide teak covered side decks
- Fuel fills port and starboard
- (2) boarding gates port side with ladder attachment
- (1) boarding gate starboard side with ladder attachment
- · Dual spring line cleats
- International navigation lights
- · Port side galley entrance door
- Flush house side windows
- (2) side deck cameras
- Fold out wing controls
- Starboard side fold down balcony with safety rail

# **Aft Deck**

· Port and starboard access stairs from swim platform with teak treads and hinged access gate



- · Crews access via doorway with porthole
- Staircase to flybridge with teak treads
- Teak decks
- Built-in 6-8 place seating aft with removable cushions and cover
- · Custom teak high gloss dining table with cover, hinged in center for easy access
- Aft deck bar, two level with stone top and under-mount stainless steel sink with cover
- (3) drawers behind cabinet door below bar
- Isotherm ice maker and refrigerator, stainless steel
- 40" Samsung flat screen drop down TV
- (3) bar stools in Brisa Outdoor Jasper and polished chrome bases
- Stainless steel cleats and hawse pipes
- Hydraulic swim platform with teak deck
- Garage with hydraulic lift door for storage
- · Aft deck air conditioning
- (2) Bose stereo speakers
- Lumishore underwater light control with 6 color changing underwater lights
- (2) Aft Flybridge deck stainless steel support poles
- Port and starboard shore cord reels 100 amp cord (75')
- Fresh water washdown outlet
- Dockside water inlet
- Oil transfer connections at port side locker on platform
- Fresh water shower at transom
- Pop-up tender cleats on platform
- Step lights at aft deck to platform steps
- Fusion stereo remote

# **Crew Quarters**

The crew quarters are located forward of the engine room with a separate access off the aft deck giving the area total privacy for the crew.

The common area has access to the two cabins and includes a double seat facing a 32" Samsung TV and a Fusion AM/FM/CD/DVD player. A countertop below has two refrigerator drawers for extra cold storage. Above is a Samsung microwave oven. A table folds out from the bulkhead as needed. The head is centerline forward. The engine room access is centerline aft. To port is the Captain's cabin and to starboard a bunk cabin.

Also in this area is a vinyl sole, emergency fire system pulls and a touch screen Delta-T ventilation control.

All the shore/generators switching is located at the steps coming below

# **Captain's Stateroom**

- ¾ berth
- Mattress Viking Slumber #6
- Bedspread with pillow shams
- Nightstand with (3) drawers
- Maple lined hanging locker
- 22" Samsung flat screen TV
- Upgraded carpeting and padding
- Reading lights with swivel base
- Digital A/C control



- Fusion AM/FM/CD/DVD stereo
- Opening stainless steel porthole with black-out cover
- Direct TV HD receiver

# **Crew Stateroom**

- Twin over/under bunks
- Designer bedspreads with pillow shams
- · Maple lined hanging locker
- Upgraded carpeting and padding
- (2) Reading lights with swivel base
- (2) stereo speakers
- Digital A/C control
- 22" Samsung TV
- Fusion AM/FM/CD/DVD stereo
- Direct TV HD receiver
- · Overhead LED lighting

# **Captain and Crew Head**

- Vanity top Ceasarstone Statuario Nuvo, two cabinet doors below
- Custom Amtico flooring, vintage teak with dark walnut
- · Exhaust fan with vent
- Shower with one piece glass shower door, light, shelf and handheld or wall mountable fixture
- Towel bar and rings in brushed nickel
- Mirror over sink
- Medicine cabinet with shelves
- Overhead LED lighting
- Mirrored overhead

# **Mechanical Equipment**

- Seakeeper SK35 stabilization system
- Side-Power Vector stabilizer fins
- Twin MTU 12V2000 M96L engines warranty until December 2024
- ZF 3050 V-drives with 3 to 1 ratio reduction gear
- Headhunter fresh water pump
- · Headhunter head treatment system
- MTU dynamic positioning with joystick
- Side-Power hydraulic bow thruster
- Side-Power hydraulic stern thruster
- Twin engines driven hydraulic pumps
- Cruisair chilled water air conditioning/heat system (2) 10 ton units
- Delta-T ventilation system
- Fire suppression, automatic and manual
- Viking proprietary fuel priming pumps
- Oil change system
- Fuel polishing system
- Viking Viper electro-hydraulic steering system
- · AC/DC lighting
- Watertight bulkhead doors



- (2) Glendinning Cablemasters, 100 amp (75' cords)
- Tee in dock water fill manifold, emergency
- Crash pumps on main engines
- Engine room blowers with automatic thermostat
- Blue Water 75 gph ClearMate watermaker
- Side-Power hydraulic power pack
- Single epoxy wrapped exhaust
- Rubber diamond plate sole
- Racor FBO-10 MA fuel filter for each engine
- Fresh water spigot and hose
- (2) AQUA Drive soft starts for A/C compressors
- (2) Racor 500 fuel filters for generators
- (4) Soft starts for Delta-T fans
- (2) Engine room tool boxes painted white
- (3) Engine room cameras
- 4" vice
- (2) Rudder room access doors with auto lights
- (2) Seakeeper access doors
- (2) Generator coolant recovery bottles
- 4" stainless steel shafts
- Dripless shaft seals with spares
- · Overhead rod holders
- · Ladder and hatch to garage
- Overhead escape hatch to aft deck
- (5) Blade Nibral Veem Interceptor propellers
- (2) Seaward 28 gallon water heaters

#### Fuel tanks as follows:

- 1010 gallon main tank forward
- 962 gallon tank aft
- 589 gallon port side saddle
- 589 gallon starboard side saddle

# **Electrical System**

- 12V/24V DC system
- (10) 12V batteries
- 120V/240V AC system 60Hz single phase and 3 phase
- 24V 100 amp Mastervolt charger for electronics
- 24V 100 amp Mastervolt charger for house batteries
- 24V 100 amp Mastervolt charger for engine batteries
- 24V 100 amp Mastervolt charger
- (2) Kohler 55kW generators with sound shields
- ASEA Power converter
- (4) battery shut-off switches
- 24V/12V panel at crew entrance area
- 120V/240V main switch panel for 12 sub panels
- (3) Touch screen PowerPlex control panels helm, salon and crew area



• Shore 1/ Shore 2/ Gen 1/ Gen 2 selector breakers at crew area panel

# **Comments**

Built as Viking's Flagship Motor Yacht (ex: Bookends), OBSESSION is a rare find!

She boasts 1945hp MTU's (still under warranty), a Seakeeper 35 Gyro, hydraulic swim platform, garage, hydraulic side deck balcony and five very luxurious staterooms including a very private king size Master.

The bow seating area is immense and rivaled only by her two aft deck seating options. Plenty of inside and outside areas to entertain.

Very seriously for sale!

Actual LOA 98' 7".

### **Exclusions**

Detailed exclusions list provided upon request.

### **Disclaimer**

The company offers the details of this vessel in good faith but cannot guarantee or warrant the accuracy of this information nor warrant the condition of the vessel. A buyer should instruct his agents, or his surveyors, to investigate such details as the buyer desires validated. This vessel is offered subject to prior sale, price change or withdrawal without notice.





OBSESSION, 93' Viking 2018



Salon Looking Forward





Salon Looking To Port



Salon Looking To Port





Salon Looking To Stbd.



Salon Looking Aft





Corner Pop-Up Bar





Dining Salon Looking Forward



Dining Salon To Port





Dining Salon To Stbd.



Dining Salon Looking Aft





Galley Looking Forward



Galley Looking Aft





Galley To Port





Galley Looking Aft



Country Kitchen Seating





Country Kitchen Seating



Master Looking Aft





Master Looking Aft



Master Looking Forward





Master To Port



Master To Stbd.





Master Breakfast Nook





Master Head





Master Head





Master Shower





Forward Companionway Laundry





Forward VIP



Forward VIP





Forward VIP Looking Aft





Forward VIP Head





Forward Guest Cabin





Forward Guest Cabin





Mid Shared Head





Mid Shared Head





Starboard Guest Twin Cabin



Guest Starboard Twin Cabin





Port Guest Cabin Looking Aft



Port Guest Cabin Looking Forward





Port Guest Head





Skylounge Looking Forward



Skylounge Looking Port





Skylounge Looking Stbd.



Skylounge Looking Forward





Skylounge Looking Forward




Skylounge Looking To Port






Skylounge Looking Aft





Skylounge Aft Bar





Skylounge Day Head





Helm



Helm To Port





Helm To Stbd.





Boat Deck Bar





Boat Deck Bar





Boat Deck Grill





Boat Deck Sink





Bow Seating



Bow Seat





**Bow Seat** 



**Bow Seating** 





Bow Sunpad



Bow Sunpad






Wide Side Deck





Portside Docking Station





Starboard Side Docking Station





Aft Deck TV





Aft Deck



Aft Deck Seating





Aft Deck Stairs



Aft Deck





Garage




Garage





Hydraulic Swim Platform





Crew Area Access





Crew Lounge





Crew Fridge And Microwave





Captains Cabin





Captain's Cabin





Crew Head





Crew Bunks Looking Forward





Crew Bunks Looking Aft





Engine Room Looking Forward

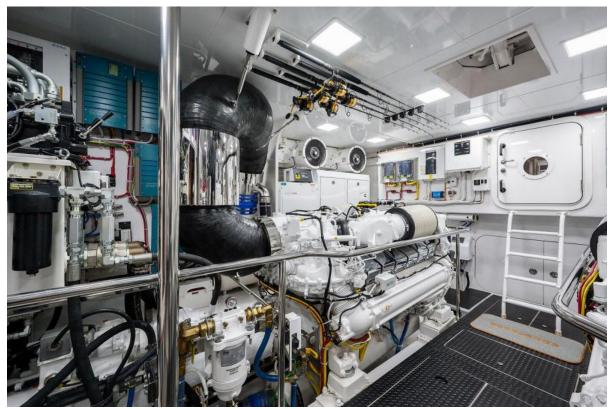


Engine Room Looking Aft





Starboard Engine Looking Forward



Starboard Engine Looking Aft





Port Engine Looking Forward



Port Engine Looking Aft





Starboard Rudder Room



Seakeeper 35 Gyro





Port Rudder Room



Portside





Bow



Starboard Side





Layout "OBSESSION" 93' Viking 2018

Jeff Stanley jeff@gilmanyachts.com 1-954-249-0360