





41' (12.50m) 2019 Back Cove 41 Hardtop Express Hingham Massachusetts United States

# OVERVIEW

Manufacturer: Engines: Engine Model: Engine HP: Beam: Max Draft: Water: Back Cove 1 Cummins QSMj-11 715 13' 10" " 160 G (605.67 L)

Hull Material: Cruise Speed: Max Speed: Cabins/Heads: Fuel Type: Fuel:

Fiberglass

/ Diesel 400 G (1514.16 L)



\$814,900

1-732-530-5500

Daniel Furnback dfurnback@sandyhookyachts.com



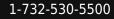
# **Data Sheet**

Category: Express Cruiser Condition: Used Model Year: 2019 Beam: 13'10'' (4.22m) Min Draft: 3' 9'' (1.14m) LOA: 46' 6'' (14.17m) Fuel Type: Diesel Hull Material: Fiberglass Displacement: 29500 Fuel Tank: 400 gal (1514.16 liters) Fresh Water: 160 gal (605.67 liters)

# **Engines/Generators**

### Engine 1

Cummins QSMj-11 Inboard 715HP 533.18KW Fuel: Diesel Hours: 400 Year: 2019





## Summary/Description

The visibility and light in this design makes you feel you are part of the water.

Windows and skylights, with options to open, screen and/or shade make it versatile and filled with light.

The largest Back Cove built to date, she is fitted with an efficient single Cummins QSM-11 715hp diesel engine. Bow and stern thrusters with the Easy Dock system and Zipwake trim system all for stress free boating. A generator set and reverse cycle heat and air conditioning systems are standard.

Two comfortable staterooms each with a private head. Centralized galley location serves the open air cockpit as easily as the salon. Perfect for entertaining or ease of movement while underway.

Kevin Burns, Vice President of Design and Product Development states:

"The 41 was conceived from the onset to serve as the flagship of the Back Cove fleet. Clean, purposeful lines and naturally pleasing proportions dominate the profile and are supported by serious attention to the sculpted details that set today's Back Coves apart from their peers."

This boat has been maintained to the hilt and currently is inside stored for the winter.

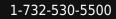
### **Overview**

Hull

- Back Cove Shark Gray hull with white boot stripe
- VIP Resin Infused hull w/ PVC foam core sandwich
- VIP Resin Infused foam core stringer system
- Advanced prop pocket hull design
- Awlgrip boot top White
- Molded cove stripe depression w/ gold leaf style stripe

#### Deck

- Back Cove white gelcoat w/ graystone anti-skid on walking surfaces
- VIP Resin Infused core sandwich structure
- (8) Mooring cleats forward, aft and spring line cleats.
- Molded composite bow sprit w/ stainless steel anchor roller and windlass
- Anchor locker w/ ground tackle storage
- 12V navigation and anchor lights
- Side deck door system at helm
- Teak accent stripe on cabin side
- Custom 1-1/4-inch 316L stainless steel perimeter rail
- SS handrails concealed under hardtop, port and starboard
- Compressed air horn on hardtop (mast opt.)
- (6) opening Port lights w/ insect screens and blinds
- Port & starboard molded steps leading to side & fore deck
- Cockpit hatches to lazzerette and engine room
- Transom door on centerline





- Swim platform w/ SS under-mount swim ladder
- Hot and cold cockpit shower
- Self draining cockpit

#### Helm Deck Galley

- Electric two burner cook-top
- AC/DC stainless steel, (2) drawer-type fridge compartments
- Vitrifrigo drawer freezer beneath companionway steps
- Large SS galley sink w/ single lever faucet & drop in cover
- Solid surface countertop
- Under-counter convection microwave
- Drawer and doors storage below counter
- Overhead storage lockers
- Teak and Holly high pressure laminate sole w/ surface texture

#### Helm Deck / Salon Area

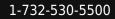
- Color matched windows w/ opening windows port, starboard and center
- (3) windshield wipers w/ fresh water washer system
- Lewmar sliding hatch w/ Oceanair Skyscreen
- Compass, illuminated
- Stazo wood grain steering wheel
- (2) Stidd 500N series helm and mate seats
- Vitrifrigo Icemaker under helm seat
- Mates lounge to port
- Large bilge storage below helm sole, access by gas strut assisted hatch
- Large engine room hatch opens by switch-controlled actuator
- Convertible dinette to starboard
- Headliner with padded panels
- XM friendly stereo system w/ CD, MP3 jack and wired helm remote
- Interior / cockpit speakers
- LED Television on actuated lift
- Teak and Holly high pressure laminate sole w/ surface texture

#### Electronics

- Axiom 15.6 Display
- Axiom 7"
- Raystar 150 GPS
- Ray 424HD 4KW Radar
- EV-200 Auto pilot
- AIS 650
- ECI-100 Engine interface

#### Mechanical Systems

- 2.25-inch Aquamet shaft
- 4 Blade NiBrAl propeller
- PSS Dripless shaft log
- Binnacle mount electronic single lever engine control
- Digital engine display






- Internal sea strainer
- Racor Fuel Filter
- 8-inch Exhaust with two stage horizontal muffler
- Electric actuated trim tabs port and starboard w/ helm indicators
- SeaStar hydraulic steering w/ tilt helm pump
- Sidepower bow thruster & stern thruster with Easy Dock system controls
- Hot and cold pressurized water
- 11 gallon hot water heater w/ heat exchanger
- Marelon sea valves on underwater thru hulls
- Automatic fire extinguisher system w/ manual back-up
- Three zone air conditioning w/ reverse cycle heat

#### Electrical Systems

- AC and DC control panels with polarity indicator
- DC system battery management switching
- DC breakers for electronics
- Emergency cross over switch / ACR
- 240V AC 50 amp shorepower inlet & 50ft cord w/ cord reel
- AC shorepower system ELCI protected
- Galvanic isolator fail proof
- Onan 9.0 kw gen set in sound shield with water separator exhaust
- 2800 Inverter-battery charger
- GFI protected 110V circuits
- (2) 4D AGM house battery
- (3) Group 31 AGM engine start battery
- (3) 12VDC automatic bilge pumps
- Bonding system w/ zinc transom anode
- Mechanical / Utility space LED lighting with bezel switch
- Cockpit courtesy lights switched at transom door and helm
- Guest cabin courtesy lights switched at guest berth and helm
- Master cabin courtesy lights switched at helm and island berth
- Overhead LED lights w/ dimmer control throughout Cabins, Galley, Salon and Cockpit
- Overhead tri-color LED light at helm station
- 12V outlets at helm, guest cabin, and master stateroom

#### Master Stateroom

- Cherry interior on molded composite hull liner
- Lewmar hatch w/ Oceanair Skyscreen
- (2) Stainless steel opening ports w/ insect screens
- Teak and Holly high pressure laminate sole w/ surface texture
- Molded headliner with padded panels
- Island queen berth w/ drawers and storage below
- Lockers outboard
- Cherry hull ceiling
- Cedar lined hanging locker to port
- Multi drawer bureau w/ dovetailed drawers to starboard
- Reading Lights
- LED overhead lighting with additional reading lights
- Electronics charging station





#### Guest Stateroom

- · Cherry interior on molded composite hull liner
- Lewmar hatch w/ Oceanair Skyscreen
- Stainless steel opening port w/ insect screen
- Teak and Holly high pressure laminate sole w/ surface texture
- Molded headliner with padded panels
- Queen berth w/ storage below
- Cedar lined hanging locker
- Berthside table
- LED overhead lighting with additional reading lights
- Electronics charging station

#### Master Head

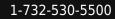
- Head w/ separate shower stall w/ bi-fold door
- Molded seat in shower stall w/ storage beneath
- Built-in vanity w/ sink
- Lewmar hatch w/ Oceanair Skyscreen
- (2) Stainless steel opening ports w/ insect screens and shades
- Cherry framed mirror
- Full length mirror on door
- Solid surface countertop
- Single lever faucet
- Shower drain sump pump system
- Fresh water electric MSD w/ holding tank
- Waste tank level monitor
- Macerator for holding tank overboard discharge as permitted
- Holding tank pump out fitting on deck
- Sealed overhead lighting w/ bezel switch
- Powered exhaust fan (12V)

#### Guest / Day Head

- Built-in vanity w/ sink
- Lewmar hatch w/ Oceanair Skyscreen
- Stainless steel opening port w/ insect screen and shade
- Cherry framed mirror
- Full length mirror on door
- Solid surface countertop
- Single lever faucet
- Shower drain sump pump system
- Fresh water electric MSD w/ holding tank
- Sealed overhead lighting w/ bezel switch
- Powered exhaust fan (12V)

#### Options Included

- Cummins QSM-11 715hp engine
- Shark Gray Hull Gelcoat
- Salon: Upgrade to Ultraleather





- Vitrofrigo DW70 drawer freezer below companionway steps
- Ocean Air blinds on salon door and windows
- 2800 Watt inverter / battery charger
- Back Cove Easy Dock system
- Zipwake Trim Control System
- Cruise package
- Oil changing system
- Power center window
- Raw water washdown pump fore and aft
- Aft facing cockpit seat
- Mast for hardtop
- Removable cockpit table
- Shore water inlet in cockpit
- Sure Shade cockpit awning system

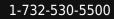
#### Additional Information

#### DÉCOR

- Aft Seat Cushions: Sunbrella Cove Pebble
- Salon Love Seat & Mate's Lounge: Ultraleather Propeller
- Stidd Helm Chairs: Ultraleather Propeller
- Mattress Master & Guest
  Sunbrella Sailcloth Space

### Disclaimer

The company offers the details of this vessel in good faith but cannot guarantee or warrant the accuracy of this information nor warrant the condition of the vessel. A buyer should instruct his agents, or his surveyors, to investigate such details as the buyer desires validated. This vessel is offered subject to prior sale, price change or withdrawal without notice.









Daniel Furnback dfurnback@sandyhookyachts.com

