





# **Festive**

39' (11.89m) 2011 Leopard 39 Annapolis Maryland United States



Manufacturer: Leopard

Engines: 2 Yanmar **Hull Material: Fiberglass** Engine Model: 3YM30 Cruise Speed: 7 Knots 29 Engine HP: Max Speed: 10 Knots Beam: 19' 9" Cabins/Heads: 3/2 3' 5" Max Draft: Fuel Type: Diesel

Water: 206 G (779.79 L) Fuel: 92 G (348.26 L)



\$295,000





## **Data Sheet**

Category: Catamaran Condition: Used Model Year: 2011 Beam: 19'9" (6.02m) Max Draft: 3' 5" (1.04m)

LOA: 39' (11.89m)

Cabins: 3 Heads: 2 Maximum Speed: 10 Knots Cruise Speed: 7 Knots Fuel Type: Diesel Hull Material: Fiberglass

Hull Shape: Catamaran

Displacement: 20120 lbs Fuel Tank: 92 gal (348.26 liters) Fresh Water: 206 gal (779.79 liters) Holding Tank: 32 gal (121.13 liters)

Builder: Robertson & Caine

# **Engines/Generators**

## Engine 1 Engine 2

Yanmar

3YM30

Inboard

29HP

21.63KW

Fuel: Diesel

Yanmar

3YM30

Inboard

29HP

21.63KW

Fuel: Diesel

Location: Port Location: Starboard



# **Summary/Description**

2011 Leopard 39 Sailing Catamaran built by Robertson & Caine. 3 cabin/2 head layout with office option in owner's suite-never chartered, lightly used. Spacious with plenty of areas for socializing, entertaining or just relaxing! Easy to operate with raised helm deck! Well kept one-owner boat!

"Festive" is a one owner boat! Delivered new and kept in the same slip for its life in Annapolis, Maryland – and enjoyed on the Chesapeake Bay! Never chartered - and lightly used - maintenance records available. The THREE cabin / TWO head layout offers a very stylish and spacious owner's suite to starboard that includes "the office option" and great guest accommodations to port. The ample cockpit dining space flows into the galley up and the very comfortable saloon area and gives you plenty of room to circulate and entertain!

## **Vessel Walkthrough and Details**

You'll feel the spaciousness of this 39 Leopard from bow to stern, entering the cockpit from the wide platforms you'll enjoy a great entertaining /dining space protected by a continuous fiberglass hardtop. The raised helm stations starboard is also protected by a fiberglass hardtop and provides a stable platform for access to the working rigging and weather deck.

Entering the "up galley and saloon" area through the sturdy sliding doors flows well from the cockpit and has rich cherry wood finishes, Corian surfaces and large windows and natural light. Owner's stateroom and private head/shower to your starboard, and 2 guest staterooms and shared head/shower to your port.

#### Salon & Galley

The salon has a very open, light feel to the main area through its sturdy sliding door features an aft facing wide U-Shaped dining area – owner has converted to 2 tables and also has the original larger table too. There are panoramic windows and large opening hatches provide ample ventilation.

The "Galley Up" design truly lends itself to ease of entertaining and features ample cabinet and counter space. It's ergonomic layout with features soft curves, Corian Counter tops, Vitrifrigo 2 drawer frig/freezer, gimballed stove with oven and broiler, microwave, and great views!

#### **Master Stateroom**

You'll love the "OWNER'S SUITE," the starboard side is fully dedicated to the owners, featuring a privacy door, beautiful cherry finished cabinetry, plenty of storage and full-size hanging lockers, spacious master cabin to stern with double berth, bookshelf & reading lights, the private head & large stall shower is forward. You also have "office or vanity" space with desk space and overhead lighting.

#### **Guest Staterooms**

To port you'll find 2 guest rooms that also have double berths, ample storage, adjustable reading lights, full-size hanging lockers and a share head with shower.

#### Deck

- Aft Cockpit Cushions and dining area with storage
- Cockpit Lighting

Atlantic Sales	info@atlanticvachtandship.co	nm
Augures -	HIIOWALIAHULVALIILAHUSHID.LL	<i>)</i>



- Profurl Jib Furler
- Harken 40 Winches & Electric winch
- Electric Dinghy Lift
- AB Inflatable Dinghy is included (9.8hp Tohatsu 4-stroke hasn't been used lately and may need service)
- Lifeboat
- Forward seating and net

#### **Electronics and Helm**

The Raised Helm with elevated hardtop gives you great access from the cockpit and weather deck, excellent visibility lends itself to ease of operation.

#### Features include:

- Edson Wheel
- Quick Electric Windlass
- Plastimo Contest 130 Compass
- Raymarine Electronics include A70D GPS ST6002 Autopilot, ST60+ Wind vane system TriData Speed, Depth,
   Tripmeter
- Electric Sheet Winch by Harken

#### **Electrical**

- Full shore power package twin 30-amp lines
- Battery Charger 40-amp
- Shaver 110 outlets in heads with GFI
- Ventilation Fans in Saloon and cabins
- Air Conditioning system Cruisair two 16,000 BTU
- Solar Panels 70W 2 fitted to hardtop

## **Engine and Mechanical**

- Easy engine access through aft deck hatches
- Twin YANMAR 3YM30C 29HP EACH with Sail drives (upgrade)
- Generator has 127 hours and has been serviced regularly

### **Broker's Comments**

The boat is scheduled for haul out the week of May 8th for bottom painting and hull waxing. Tachometers were replaced and show less than 30 hours - the owner believes hours to be under 600 total.

#### **Exclusions**

The Tender is currently excluded from sale with the vessel.

## **Mechanical Disclaimer**

Engine and generator hours are as of the date of the original listing and are a representation of what the listing broker is told by the owner and/or actual reading of the engine hour meters. The broker cannot guarantee the true hours. It is the responsibility of the purchaser and/or his agent to verify engine hours, warranties implied or otherwise and major overhauls as well as all other representations noted on the listing brochure.



## **Disclaimer**

The company offers the details of this vessel in good faith but cannot guarantee or warrant the accuracy of this information nor warrant the condition of the vessel. A buyer should instruct his agents, or his surveyors, to investigate such details as the buyer desires validated. This vessel is offered subject to prior sale, price change or withdrawal without notice.





























































































































































































































































































## Helm Station:

Centralized sail control next to helm position allows for single handed operation, with the genoa and mainsail sheets and the mainsail traveler lines all led aft to the helm.

Huge rope storage compartment keeps deck clear of rope clutter.

Raised helm position allows panoramic view which is enhanced by a fixed port in the hardtop bimini.

## **Hull Chine:**

Increases interior volume without compromising hull shape and minimizes wetted surface for more speed.

Water is deflected away from the hull thus keeping deck drier, while the radiused chine intersection reduces slapping.

