





60' (18.29m) 2009 Marquis 60 Markham Edition Destin Florida United States



Manufacturer: Marquis

Engines: 2 Volvo Hull Material: Fiberglass

Engine Model: D12 EVC Cruise Speed:

Engine HP: 715 Max Speed:

Beam: 16' 6" Cabins/Heads: 3 / 2 Max Draft: 4' 6" Fuel Type: Diesel

Water: 200 G (757.08 L) Fuel: 800 G (3028.33 L)









Data Sheet

Category: Flybridge Condition: Used Model Year: 2009 Beam: 16'6'' (5.03m) Max Draft: 4' 6'' (1.37m)

LOA: 59' 6" (18.14m) Cabins: 3 Heads: 2 Fuel Type: Diesel Deadrise: 14°

Hull Material: Fiberglass Hull Shape: Modified Vee Air Conditioning: Yes Dry Weight: 58500 lbs Bow Thruster: Yes Stern Thruster: Yes

Fuel Tank: 800 gal (3028.33 liters) Fresh Water: 200 gal (757.08 liters) Holding Tank: 80 gal (302.83 liters)

HIN/IMO: CDRL2088H809 Stock #: BR7481-ES

Engines/Generators

Engine 1

Volvo D12 EVC Inboard 715HP Fuel: Diesel Year: 2009

Serial #: 1012621866 Location: Port

Generator 1

Kohler 23 EOZD 23KW

Engine 2

Volvo D12 EVC Inboard 715HP Fuel: Diesel Year: 2009

Serial #: 1012620952 Location: Starboard



Summary/Description

For Sale- 2009 Marquis 60 Markham Edition Yacht

2009 Marquis 60 Markham Edition Yacht "Slay-N-It"- With world-class design from renowned Italian naval architecture firm Nuvolari-Lenard and handcrafted construction with American ingenuity, the Marquis 59 Markham Edition has defined the new standard of luxury. This yacht represents an innovative new level of yachting combining a contemporary European look with American components and systems. Her sophisticated design is accented with rich detail and luxurious appointments including imported granite countertops, Italian marble vanity tops, and high-gloss hardwood cabinetry. Interior spaces are expanded into a seamless transition between the salon, galley, and dinette that opens the interior layout to a refined elegance that is both comfortable and spacious. The opulent master and exquisite VIP staterooms feature comfortable inner-spring, pillow-top mattresses. A versatile third guest cabin also provides a luxurious retreat for discerning guests or this area can be equipped as an efficient office.

Factory Options and Upgrades

- New Garmin electronics
- New pumps
- All new ACs and new AC pump
- New carpet
- New upholstery
- New stereo
- New TV in salon and bridge
- New Forward pad
- · New aft table
- New Thrusters
- New hydronic pump
- New LED lighting
- New bridge refrigerator
- Spar props
- Spear stern Thruster
- Volvo D-12 715 hp Diesel Main Engines
- · Aft Deck Control Station
- 23Kw Kohler Generator
- 2x 50amp Shore Power Cord Connectors on Bow (In Addition to Ones on Transom)
- Stern Storage with Aft Door
- Overboard Macerator Waste Discharge System
- Flybridge Hardtop with Full Enclosure
- Aft Flybridge Balcony Railings
- Icemaker at Flybridge Wet Bar
- Grill at Flybridge Wet Bar
- Flybridge Stereo
- Flybridge Air Conditioning System
- Hatch to Flybridge Stairway
- High Gloss Wood Cabinetry
- Premium Lighting Throughout
- Double Recliners in Salon



- Salon Bose Surround Sound Stereo System
- Central Vacuum System
- Wetbar with Trash Compactor in Galley
- Washer and Dryer Units
- Master Stateroom Entertainment Center
- VIP Stateroom Entertainment Center

Construction- Built to be class "A"

- Cabinetry marine-type with dowelled & dove-tailed joints, metallic joint reinforcements, stainless steel & silicon bronze fasteners, custom fit
- Wood bulkheads, cabinetry & moldings throughout the cabin with a high gloss finish, impact-resistant acrylic finish on cabinet tops
- Cored hull sides fiberglass encapsulating high-density foam core below the waterline & end-grain balsa core above the waterline
- Deck plate 1.75" tubular aluminum rails & 1.75" end grain balsa core, encased in fiberglass & laminated to hull sides around the entire circumference; comprises foredeck, side decks, cockpit & main cabin sole
- Hull bottom solid fiberglass with Knytex substrates, sandblasted in preparation for bottom paint to assure adherence and eliminate the "peeling effect"; vinylester barrier coat
- Steering shelves carbon fiber
- Stringer system molded fiberglass engine room members cored with high-density foam
- Structural engine mountings- linear span, longitudinal rail system with triple-gusseted steel plates bolted through reinforced, high-density foam-cored stringer members
- Superstructure self-supporting, aluminum truss cage system welded to the base frame of aluminum bar stock, bolted to deck plate through drilled- &-tapped reverse flange mount reinforced with aluminum bar stock
- U.S. Navy-style construction with hull & deck forming integrated structural element; boxed-beam reinforcement with minimum 1" thick structural bulkheads triple-bonded on their circumference
- Window systems frameless; tinted, tempered safety glass flange-mounted with urethane adhesive/sealant; supported by aluminum truss system

Electrical

- AC/DC distribution panels with magnetic circuit breakers & integral generator & bilge blower controls; AC & DC voltmeters; AC & DC ampmeters
- Batteries (6) -marine (12V) [(4) engine & (2) ship service]
- Battery (1) generator
- Battery chargers (1) 80 amp charger for the engines and ship service batteries (1) 60 amp charger for the generator battery
- Cablemasters dual
- Courtesy lights 18W, Xenon
- Dockside inlets CATV & telephone with 50' of white cord each
- Generator 15.5 kW Kohler® with sound shield, dedicated 31 series battery, premium electrical system, dual cable master & central control system
- Ground Fault Circuit Interrupt (GFCI) protection all electrical outlets
- Overhead lights 18W, Xenon®, brushed aluminum bezel
- Shore power connectors (2) 50 amp
- Shore power cords (2) 75' white



Wiring system - tinned copper strand wire, harnessed, color-coded, labeled, meets, or exceeds ABYC standards

Water & Holding Systems

- Central grey water drain system
- Fixtures imported custom taps/spigots, combination polished chrome/nickel
- finish
- Freshwater storage tanks (2) (1) 120 gallon and (1) 80 gallon; rotation-molded
- FDA-approved polyethylene
- Freshwater tank level monitor
- Greywater sump pump (1) 3,700 gallons/hour, automatic/manual operation
- Handshower freshwater, hot & cold, in the transom
- ITT Jabsco® freshwater system variable speed drive pump senor, Max™ 4.5
- gallon/minute flow rate, high flow filter
- Plumbing flexible lines constructed of molecularly cross-linked polyethylene;
- rigid lines constructed of PVC
- Shore water connection with pressure-reduction valve
- Washdown freshwater, bow & transom
- Waste holding tanks (2) (1) 45 gallon and (1) 34 gallon; polyethylene, with filtered vents & dockside pump outs
- Waste tank level monitors (2)
- Water heater 20 gallons

Engine Room

- Access ladder stainless steel, nonskid steps/ Aft Door
- Bilges coated with white, medium-gloss Gelcoat
- · Bulkheads laminated to hull sides & stringers
- Catwalk diamond plate
- Insulation SoundDown®; perforated marine-grade 5052 aluminum surface with polyester-epoxy hybrid powder coat face & nonwoven acoustic material backing; sublayers of 1" fire-retardant foam with metalized mylar vapor barrier face, 2-lb./ft2 vinyl acoustic barrier, 1" fire-retardant foam
- Lights (11) overhead, fluorescent tube, controls in the cockpit
- Storage platforms (2) in lazarette, port & starboard
- Surface panels aluminum, perforated, white

Decks

- Anchor plate polished stainless steel, with stainless steel clad recessed anchor channel
- Beverage holders (3) self-draining on sunpad
- Bow rail 1.25" O.D., linealbuffed, 316 stainless steel
- Bow rail stanchions double-welded (inside & outside), 316 stainless steel, anchored to aluminum backing plates laminated into bulwark
- Bulwark fiberglass
- Engine room air intake vents concealed inboard in the bulwark
- Gutters (2) port & starboard, direct water from canted walk surface to grated trap, then overboard
- Lights (6) 18W Xenon®, minispot-lights, illuminate cabin & bridge sides



- · Lights rope, courtesy, recessed
- Lights (3) overhead, recessed
- Locker windlass, in-deck, self-draining, with windlass & bollard-style anchor cleat
- Mooring cleats -bollard-style, stainless steel, bolted through aluminum backing plate; [bow (2) -polished stainless steel hawse pipes], [fairleads (2) polished stainless steel], spring (4), stern (2)
- Rub rail molding high impact, 1" 316L stainless steel insert
- · Side deck access doors

Safety & Navigation

- 65-5-5 marine grade bronze seacocks for all underwater thru-hulls
- Anodes zinc, sacrificial
- Battery master disconnect switches
- Battery restraint brackets & covers with restraint straps
- Bilge alarm high water
- Bilge blowers (2) 250 cubic foot/minute, (12V)
- Bilge pumps (4) 2000 gallons per hour each, automatic/manual operation
- CO detectors in salon & staterooms
- Compass Ritchie Navigator 4.5" flush mount, illuminated & dual read
- Docking lights transom
- Engine alarms temperature & oil pressure
- Fire suppression system automatic, FE241
- Galvanic isolator/zinc saver
- Horns dual, electric (12V), trumpet
- Internal bonding system with 8 gauge size wire, ABYC compliant
- Molded nonskid surfaces on all walk decks diamond pattern
- Navigation lights (COLREGS)
- Spotlight ITT Jabsco®
- Windlass package Maxwell® 3500 with 60 lb. anchor & 200' of 3/8" grade 40 chain

Cockpit

- Table
- 91 ft2 approx., fully guttered & self-draining, with overhead sun/weather protection
- Bridge stairway integral, 10" risers (meets residential standards), with stainless steel handrails, diamond
 pattern non-skid steps, 4 recessed courtesy lights
- Electrical outlet
- Grab rail stainless steel, across the transom
- Hatch engine room access, guttered, watertight, supported by gas shocks
- Lights (3) courtesy, recessed, with exterior-mounted switch
- Lights (9) overhead, recessed, with exterior-mounted switch
- Lockers (2) transom corners
- Lockers (2) fender & line, self-draining, in the transom
- Stereo speakers (2) pre-wired
- Transom door aluminum, secures open & closed, stainless steel hardware



Command Bridge

- Aft bridge extension 51 sqft approx., self-draining, with toe rail aft
- Beverage holders (4) self-draining
- Cabinet fiberglass, starboard side
- Electrical outlets
- Electronics arch welded premium grade aluminum painted with AWLCRAFT® 2000 acrylic urethane topcoat for use in harsh marine environments
- Electronics arch access plates (7) corrosion-resistant polymer attached with noncorroding fasteners & waterproof sealant
- Handrail stainless steel, across the front of wet bar
- Lights (5) courtesy, recessed
- Lights (2) overhead, recessed, with exterior-mounted switch
- Lounge U-shaped, accommodates 5 adults, with storage beneath
- Safety gate stainless steel, between bridge & aft bridge extension
- Safety rail lineal-buffed, welded stainless steel, with additional intermediate rail,
- around cockpit stairway opening
- Self-draining walk surface
- Table fiberglass, with brushed aluminum base
- Wet bar self-draining with integral sink, 2 cabinets beneath

Flybridge Helm

- Access panel provides access to wiring below the helm
- Accessory space for installing navigation equipment
- Adapter 12V
- Beverage holders (4) self-draining
- Companion lounge doublewide, port side, with storage beneath
- Companion helm seat-swivel pedestal, high-quality elegant upholstery, embroidery stitching, and armrests
- Dash fiberglass with brushed aluminum & padded ultra-leather accents
- Displays (1 for each engine) digital LCD; engine instrumentation and diagnostic
- Gauges analog; rudder angle, fuel level (1 for each tank)
- Helm seat pedestal, adjustable, high-quality marine-grade upholstery, double stitching with taped seams
- Light overhead, recessed
- Lights (3) courtesy, recessed
- Rocker switch controls
- Stereo speakers (2) pre-wired
- Telephone connection
- Tilt steering wheel
- · Venturi air deflector
- Windshield tinted, wraparound, stainless steel frame

Salon

- Chairs (2)
- Curtain décor-matched, slides horizontally in top & bottom tracks, over the entrance door
- · Designer décor consisting of premium wall coverings & fabrics



- Electrical outlets
- Entertainment group 32" Sole® LCD TV (built to durable marine-grade standards) descends from the ceiling,
 Accoustimass® 10 Home Entertainment Surround Sound System by Bose® with 5.1 channel music and movie
 sound, subwoofer, Sony® AM/FM receiver, Sony® progressive scan 5-disc CD/DVD changer, & Sirius® satellite
 radio system
- Entrance door stainless steel frame, fully vertical, convex, sliding, handle latch, deadbolt, secures open, neutral density glass, with interior screen
- Hardware highlights stainless steel, polished & brushed
- Lights (3) incandescent, sconces
- · Lights- overhead, recessed in a wood abstract sculptured fixture, with electronic dimmer control
- Lights- recessed, with electronic dimmer control
- Rocker light switches
- Sofa Flexsteel®, ultraleather with storage
- Soffits (2) port & starboard outboard

Galley

- Coffeemaker Cuisinart®, stainless steel, recessed
- Countertops granite with sea rail
- Designer décor consisting of premium wall coverings & fabrics
- · Electrical outlets
- · Flooring granite
- Hardware highlights stainless steel, polished & brushed
- Lights- overhead, recessed
- Lights- overhead; recessed in cherry wood abstract sculptured fixture
- Lights rope, overhead, recessed in the soffit
- Microwave/convection oven built-in, stainless
- steel finish
- Pantry wood, high gloss jewel finish, glass inlay with granite countertop, 2 storage cabinets below with drawer freezer
- Range electric, 2-burner, Ceran® top, with stainless steel back-splash & vent fan
- Refrigerator/freezer VitriFrigo®, drawer style, 4.2 cubic ft. each
- Rocker light switches
- · Sink two basin, stainless steel, under-mounted
- Storage cabinets (2)
- Storage drawers

Foyer

- Handrails stainless steel, on the stairway
- Hardware highlights stainless steel, polished & brushed
- Lights (3) courtesy, recessed
- Light incandescent, sconce
- Lights (5) overhead, recessed
- Rocker light switches
- · Wallcovering silk/cotton blend, textured with wood inlays



Dinette

- Carpet patterned cut & loop saxony; 100% nylon with advanced stain protection; fade-, wear-, crush-resistant;
 35 oz.; with pad
- · Light overhead, recessed
- Lounge wraparound, fabric upholstery, accommodate 5 adults
- Table wood top with raised wood trim, high gloss jewel finish

Master Stateroom

- Berth king-size, pillowtop innerspring mattress, island, with padded ultra-leather headboard & bolster
- Berth nightstands (2) wood, high gloss jewel finish
- Bookshelves (2) wood with sea rail, port & starboard
- Dressers (2) wood, high gloss jewel finish, Sapele pommels wood inlay with wood sea rail top, 3 drawers & 2 cabinets each
- · Electrical outlets
- Hardware highlights stainless steel, polished & brushed
- Hull portlights (4)
- Lights (2) incandescent, sconces
- Lights (12) overhead, recessed, with electronic dimmer control
- Mirror above berth headboard
- Rocker light switches
- · Soffit wood, high gloss jewel finish, around the room perimeter
- Wallcovering silk/cotton blend, smooth, coordinated
- Wardrobe lockers (2) full-height, cedar-lined, carpeted, automatic light
- Window treatment roman\ shades with a recessed headrail

Master Head

- Cabinet high gloss jewel finish, recessed, 3 shelves with sea rails
- Electrical outlet
- Entrance door 3-panel wood, secures closed, stainless steel hardware
- Exhaust fan
- · Flooring marble
- Hardware highlights stainless steel, polished & brushed
- Hull portlight frosted privacy glass, with screen
- Lights (4) overhead, recessed
- Magazine racks (3) integral to vanity, with sea rails
- Medicine cabinet 6 shelves with sea rails
- Mirror above vanity
- Rocker light switches
- Soap dispenser
- Soffit wood, high gloss jewel finish, mirrored bottom, over vanity
- Toilet VacuFlush®, pedestal
- Toilet paper holder wall-mounted
- Towel bar & ring
- Tub full-size, fiberglass with solid surface step, face & ledge



- Tub enclosure fiberglass with granite ledges; 2 frameless, clear glass sliding doors with brushed stainless steel handles & aluminum track
- Tub handshower retractable; with wall mounted adjustable height holder, self-draining soap dish
- Vanity wood, high gloss jewel finish, with granite countertop & backsplash, under-mounted solid surface molded sink, 6 drawers & double-door cabinet beneath
- Wallcovering silk/cotton blend, smooth, coordinated

Guest/ Day Head

- · Electrical outlet
- Entrance doors (2) [VIP stateroom, bi-fold, solid cherry wood] Foyer & third stateroom, 3-panel, solid cherry wood frame with Sapele pommel wood panels exterior, wood panels interior, secure open & closed, stainless steel hardware
- Exhaust fan
- · Flooring granite
- Hardware highlights stainless steel, polished & brushed
- Light (4) overhead, recessed
- Medicine cabinets (2) mirrored doors
- Mirrored ceiling
- Rocker light switches
- Toilet VacuFlush®, pedestal
- Towel bar & ring
- Vanity wood, high gloss jewel finish, with granite top & backsplash, stainless steel sink, cabinet beneath
- · Hull portlight frosted privacy glass, with screen
- Light overhead, recessed
- Nonskid sole
- Shelf granite, integral to the hull
- Shower door clear acrylic in gasketed, aluminum frame
- Showerhead detachable for use as a hand shower
- Towel bar

VIP Forward Stateroom

- Berth queen, pillow-top innerspring mattress, island
- Berth nightstands (2) wood, high gloss jewel finish, Sapele pommel wood inlay with wood sea rail top, cabinet beneath
- Berth step-ups (2) carpeted
- · Electrical outlets
- Entrance door 3-panel, solid cherry wood frame with Sapele pommel wood panels exterior, cherry wood panels interior, secures open & closed, stainless steel hardware
- Hardware highlights stainless steel, polished & brushed
- Hull portlights (2) fixed, non-opening
- Lights (6) overhead, recessed
- Lights (2) 18W, Xenon®, sconces, directable for reading
- Mirrored headboard
- Overhead hatch translucent, lockable, inside screen
- Private guest head access



- Rocker light switches
- Stereo speakers (2) with volume control
- Storage cabinets (6)
- Storage drawers (4)
- Surround shelves wood, high gloss jewel finish, Sapele pommel wood inlay with wood sea rail top
- Wardrobe locker full height, cedar-lined, carpeted, automatic light
- Window treatments cellular shades with upholstered valance

Guest Stateroom

- Berths (2) bunks, converts to a sofa
- Carpet patterned cut & loop Saxony; 100% nylon with advanced stain protection; fade-, wear-, crush-resistant; 35 oz.; with pad
- Designer décor consisting of premium wall coverings &
- fabrics
- Electrical outlet
- Entrance door 3-panel solid wood frame with Sapele pommel wood panels exterior, cherry wood panels interior, secures open & closed, stainless steel hardware
- Hanging locker full-height, cedar-lined
- Hardware highlights stainless steel, polished & brushed
- Hull portlight with screen
- Light 18W, Xenon®, sconces, directable for
- reading
- Lights (3) overhead, recessed
- Storage beneath the lower bunk
- Wallcovering silk/cotton blend, textured, coordinated
- Window treatment cellular shades with upholstered valance
- Desk

Exclusions

- Owners personal belongings
- Tender

Disclaimer

The company offers the details of this vessel in good faith but cannot guarantee or warrant the accuracy of this information nor warrant the condition of the vessel. A buyer should instruct his agents, or his surveyors, to investigate such details as the buyer desires validated. This vessel is offered subject to prior sale, price change or withdrawal without notice.





2009 Marquis 600 Flybridge IYBA PROFILE



2009 Marquis 600 Flybridge Galley





2009 Marquis 600 Flybridge Helm 3



2009 Marquis 600 Flybridge Salon





2009 Marquis 600 Flybridge Salon 2



2009 Marquis 600 Flybridge Salon 3





2009 Marquis 600 Flybridge Galley 3



2009 Marquis 600 Flybridge Galley 2





2009 Marquis 600 Flybridge Skylounge





2009 Marquis 600 Flybridge Laundry





2009 Marquis 600 Flybridge Master SR



2009 Marquis 600 Flybridge Master SR 3





2009 Marquis 600 Flybridge Master SR 4



2009 Marquis 600 Flybridge Master SR 5





2009 Marquis 600 Flybridge Master SR 2



2009 Marquis 600 Flybridge Master Head 2





2009 Marquis 600 Flybridge Master Head



2009 Marquis 600 Flybridge Master Bath





2009 Marquis 600 Flybridge VIP SR




2009 Marquis 600 Flybridge VIP SR 2





2009 Marquis 600 Flybridge VIP Head




2009 Marquis 600 Flybridge Guest SR





2009 Marquis 600 Flybridge Guest SR 2



2009 Marquis 600 Flybridge Foyer





2009 Marquis 600 Flybridge Helm 2



2009 Marquis 600 Flybridge Helm





2009 Marquis 600 Flybridge Flybridge



2009 Marquis 600 Flybridge Flybridge 3





2009 Marquis 600 Flybridge Flybridge 2



2009 Marquis 600 Flybridge Cockpit 2





2009 Marquis 600 Flybridge Cockpit Controls




2009 Marquis 600 Flybridge Crew Qrtrs





2009 Marquis 600 Flybridge Generator



2009 Marquis 600 Flybridge Engine Room





2009 Marquis 600 Flybridge Port Profile



2009 Marquis 600 Flybridge Port Profile 2





2009 Marquis 600 Flybridge Port Profile 3



2009 Marquis 600 Flybridge Stbd Bow





2009 Marquis 600 Flybridge Stbd Profile